# **NIST SPECIAL PUBLICATION 1800-21B**

# Mobile Device Security

Corporate-Owned Personally-Enabled (COPE)

Volume B: Approach, Architecture, and Security Characteristics

Joshua M. Franklin\* Gema Howell Kaitlin Boeckl Naomi Lefkovitz Ellen Nadeau Applied Cybersecurity Division Information Technology Laboratory

#### Dr. Behnam Shariati

University of Maryland, Baltimore County Department of Computer Science and Electrical Engineering Baltimore, Maryland

Jason G. Ajmo Christopher J. Brown Spike E. Dog Frank Javar Michael Peck Kenneth F. Sandlin The MITRE Corporation

McLean, Virginia

\*Former employee; all work for this publication was done while at employer.

July 2019

DRAFT

This publication is available free of charge from <a href="https://www.nccoe.nist.gov/projects/building-blocks/mobile-device-security/enterprise">https://www.nccoe.nist.gov/projects/building-blocks/mobile-device-security/enterprise</a>

National Institute of Standards and Technology U.S. Department of Commerce



#### DISCLAIMER

Certain commercial entities, equipment, products, or materials may be identified by name or company logo or other insignia in order to acknowledge their participation in this collaboration or to describe an experimental procedure or concept adequately. Such identification is not intended to imply special status or relationship with NIST or recommendation or endorsement by NIST or NCCOE; neither is it intended to imply that the entities, equipment, products, or materials are necessarily the best available for the purpose.

National Institute of Standards and Technology Special Publication 1800-21B Natl. Inst. Stand. Technol. Spec. Publ. 1800-21B, 148 pages, (July 2019), CODEN: NSPUE2

#### **FEEDBACK**

You can improve this guide by contributing feedback. As you review and adopt this solution for your own organization, we ask you and your colleagues to share your experience and advice with us.

Comments on this publication may be submitted to: mobile-nccoe@nist.gov.

Public comment period: July 22, 2019 through September 23, 2019

All comments are subject to release under the Freedom of Information Act.

National Cybersecurity Center of Excellence National Institute of Standards and Technology 100 Bureau Drive Mailstop 2002 Gaithersburg, MD 20899 Email: <u>nccoe@nist.gov</u>

# **1 NATIONAL CYBERSECURITY CENTER OF EXCELLENCE**

- 2 The National Cybersecurity Center of Excellence (NCCoE), a part of the National Institute of Standards
- 3 and Technology (NIST), is a collaborative hub where industry organizations, government agencies, and
- 4 academic institutions work together to address businesses' most pressing cybersecurity issues. This
- 5 public-private partnership enables the creation of practical cybersecurity solutions for specific
- 6 industries, as well as for broad, cross-sector technology challenges. Through consortia under
- 7 Cooperative Research and Development Agreements (CRADAs), including technology partners—from
- 8 Fortune 50 market leaders to smaller companies specializing in information technology security—the
- 9 NCCoE applies standards and best practices to develop modular, easily adaptable example cybersecurity
- 10 solutions using commercially available technology. The NCCoE documents these example solutions in
- 11 the NIST Special Publication 1800 series, which maps capabilities to the NIST Cybersecurity Framework
- 12 and details the steps needed for another entity to re-create the example solution. The NCCoE was
- established in 2012 by NIST in partnership with the State of Maryland and Montgomery County,
- 14 Maryland.

To learn more about the NCCoE, visit <u>https://www.nccoe.nist.gov</u>. To learn more about NIST, visit
 https://www.nist.gov.

## 17 NIST CYBERSECURITY PRACTICE GUIDES

- 18 NIST Cybersecurity Practice Guides (Special Publication 1800 series) target specific cybersecurity
- 19 challenges in the public and private sectors. They are practical, user-friendly guides that facilitate the
- adoption of standards-based approaches to cybersecurity. They show members of the information
- 21 security community how to implement example solutions that help them align more easily with relevant
- standards and best practices, and provide users with the materials lists, configuration files, and other
- 23 information they need to implement a similar approach.
- 24 The documents in this series describe example implementations of cybersecurity practices that
- 25 businesses and other organizations may voluntarily adopt. These documents do not describe regulations
- 26 or mandatory practices, nor do they carry statutory authority.

## 27 ABSTRACT

- 28 Mobile devices provide access to workplace data and resources that are vital for organizations to
- accomplish their mission while providing employees the flexibility to perform their daily activities.
- 30 Securing these devices is essential to the continuity of business operations.
- 31 While mobile devices can increase organizations' efficiency and employee productivity, they can also
- 32 leave sensitive data vulnerable. Addressing such vulnerabilities requires mobile device management
- tools to help secure access to the network and resources. These tools are different from those required
- 34 to secure the typical computer workstation.

- 35 To address the challenge of securing mobile devices while managing risks, the NCCoE at NIST built a
- 36 reference architecture to show how various mobile security technologies can be integrated within an
- 37 enterprise's network.
- 38 This NIST Cybersecurity Practice Guide demonstrates how organizations can use standards-based,
- 39 commercially available products to help meet their mobile device security and privacy needs.

#### 40 **KEYWORDS**

- 41 Bring your own device; BYOD; corporate-owned personally-enabled; COPE; mobile device management;
- 42 *mobile device security, on-premise.*

## 43 ACKNOWLEDGMENTS

Name	Organization
Donna Dodson	NIST
Vincent Sritapan	Department of Homeland Security, Science and Technology Directorate
Jason Frazell	Appthority (acquired by Symantec)
Joe Midtlyng	Appthority (acquired by Symantec)
Chris Gogoel	Kryptowire
Tom Karygiannis	Kryptowire
Tim LeMaster	Lookout
Victoria Mosby	Lookout
Michael Carr	MobileIron
Walter Holda	MobileIron
Farhan Saifudin	MobileIron

44 We are grateful to the following individuals for their generous contributions of expertise and time.

Name	Organization
Jeff Lamoureaux	Palo Alto Networks
Sean Morgan	Palo Alto Networks
Kabir Kasargod	Qualcomm
Viji Raveendran	Qualcomm
Lura Danley	The MITRE Corporation
Eileen Durkin	The MITRE Corporation
Sallie Edwards	The MITRE Corporation
Marisa Harriston	The MITRE Corporation
Nick Merlino	The MITRE Corporation
Doug Northrip	The MITRE Corporation
Titilayo Ogunyale	The MITRE Corporation
Oksana Slivina	The MITRE Corporation
Tracy Teter	The MITRE Corporation
Paul Ward	The MITRE Corporation

45 The Technology Partners/Collaborators who participated in this build submitted their capabilities in

46 response to a notice in the Federal Register. Respondents with relevant capabilities or product

47 components were invited to sign a Cooperative Research and Development Agreement (CRADA) with

48 NIST, allowing them to participate in a consortium to build this example solution. We worked with:

Technology Partner/Collaborator	Build Involvement
Appthority	Appthority Cloud Service, Mobile Threat Intelligence
Kryptowire	Kryptowire Cloud Service, Application Vetting
<u>Lookout</u>	Lookout Cloud Service/Lookout Agent Version 5.10.0.142 (iOS), 5.9.0.420 (Android), Mobile Threat Defense
MobileIron	MobileIron Core Version 9.7.0.1, MobileIron Agent Version 11.0.1A (iOS), 10.2.1.1.3R (Android), Enterprise Mobility Management
Palo Alto Networks	Palo Alto Networks PA-220
Qualcomm	Qualcomm Trusted Execution Environment (version is device dependent)

# 49 **Contents**

50	1	Sun	nmary	,	1
51		1.1	Challe	nge	2
52		1.2	Solutio	on	2
53			1.2.1	Standards and Guidance	3
54		1.3	Benefi	ts	5
55	2	Hov	v to U	se This Guide	5
56		2.1	Typog	raphic Conventions	7
57	3	Арр	roach		7
58		3.1	Audier	nce	8
59		3.2	Scope		8
60			3.2.1	Orvilia Development	9
61		3.3	Assum	ptions	
62			3.3.1	Systems Engineering	11
63		3.4	Risk As	ssessment	11
64			3.4.1	Risk Assessment of the Fictional Organization Orvilia Development	13
65			3.4.2	Development of Threat Event Descriptions	14
66			3.4.3	Identification of Vulnerabilities and Predisposing Conditions	22
67			3.4.4	Summary of Risk Assessment Findings	22
68			3.4.5	Privacy Risk Assessment	24
69		3.5	Prelim	inary Solution Goals	
70			3.5.1	Current Architecture	26
71			3.5.2	Preliminary Security Goals	
72		3.6	Techno	ologies	
73			3.6.1	Architecture Components	29
74	4	Arc	hitect	ure	34
75		4.1	Archite	ecture Description	
76			4.1.1	Enterprise Integration	

77			4.1.2	Mobile Component Integration
78		4.2	Enterp	rise Security Architecture Privacy Data Map42
79		4.3	Securi	ty Control Map43
80	5	Sec	urity C	Characteristic Analysis43
81		5.1	Assum	ptions and Limitations
82		5.2	Build 1	esting
83 84			5.2.1	Threat Event 1 — Unauthorized Access to Sensitive Information via a Malicious or Privacy-Intrusive Application
85			5.2.2	Threat Event 2 — Theft of Credentials Through an SMS or Email Phishing Campaign44
86 87			5.2.3	Threat Event 3—Malicious Applications Installed via URLs in SMS or Email Messages 45
88 89			5.2.4	Threat Event 4 —Confidentiality and Integrity Loss due to Exploitation of Known Vulnerability in the OS or Firmware46
90			5.2.5	Threat Event 5 — Violation of Privacy via Misuse of Device Sensors46
91 92 93			5.2.6	Threat Event 6—Compromise of the Integrity of the Device or Its Network Communications via Installation of Malicious EMM/MDM, Network, VPN Profiles, or Certificates
94 95			5.2.7	Threat Event 7—Loss of Confidentiality of Sensitive Information via Eavesdropping on Unencrypted Device Communications
96 97			5.2.8	Threat Event 8—Compromise of Device Integrity via Observed, Inferred, or Brute- Forced device Unlock Code49
98 99			5.2.9	Threat Event 9—Unauthorized Access to Backend Services via authentication or credential Storage Vulnerabilities in Internally Developed Applications
100 101			5.2.10	Threat Event 10 — Unauthorized Access of Enterprise Resources from an Unmanaged and Potentially Compromised Device
102			5.2.11	Threat Event 11—Loss of Organizational Data due to a Lost or Stolen Device50
103 104			5.2.12	Threat Event 12—Loss of Confidentiality of Organizational Data due to Its Unauthorized Storage in Non-Organizationally Managed Services51
105		5.3	Scenar	ios and Findings
106			5.3.1	Cybersecurity Framework and NICE Framework Work Roles Mappings53
107			5.3.2	Threat Event Scenarios and Findings53
108			5.3.3	Data Action Scenarios and Findings55
109	6	Cor	nclusio	n56

110	7 Fut	ure Build Considerations57
111	Append	lix A List of Acronyms58
112	Append	lix B Glossary60
113	Append	lix C References66
114	Append	lix D Android, Apple, and Samsung Knox Mobile Enrollment78
115	D.1	Android Devices
116	D.2	iOS Devices
117	D.3	Samsung Knox Devices
118	Append	lix E Risk Assessment79
119	E.1	Risk Assessment79
120	Append	lix F Privacy Risk Assessment
121	F.1	Data Action 1: Blocking Access and Wiping Devices
122	F.2	Data Action 2: Employee Monitoring104
123	F.3	Data Action 3: Data Sharing Across Parties105
124	F.4	Mitigations Applicable Across Various Data Actions107
125	Append	lix G Threat Event Test Information108
126 127	G.1	Threat Event 1—Unauthorized Access to Sensitive Information via a Malicious or Privacy-Intrusive Application
128 129	G.2	Threat Event 2—Theft of Credentials Through a Short Message Service (SMS) or Email Phishing Campaign
130 131	G.3	Threat Event 3—Malicious Applications Installed via URLs in SMS or Email Messages
132 133	G.4	Threat Event 4—Confidentiality and Integrity Loss due to Exploitation of Known Vulnerability in the Operating System or Firmware
134	G.5	Threat Event 5—Violation of Privacy via Misuse of Device Sensors116
135 136 137	G.6	Threat Event 6—Compromise of the Integrity of the Device or Its Network Communications via Installation of Malicious EMM/Mobile Device Management, Network, Virtual Private Network (VPN) Profiles, or Certificates

#### DRAFT

138 139	G.7		t Event 7—Loss of Confidentiality of Sensitive Information via Eavesdropping crypted Device Communications	-
140 141	G.8		t Event 8—Compromise of Device Integrity via Observed, Inferred, or Brute- d Device Unlock Code	
142 143	G.9		t Event 9—Unauthorized Access to Backend Services via Authentication or ntial Storage Vulnerabilities in Internally Developed Applications	123
144 145	G.10		t Event 10—Unauthorized Access of Enterprise Resources from an Unmanag otentially Compromised Device	-
146	G.11	Threa	t Event 11—Loss of Organizational Data due to a Lost or Stolen Device	125
147 148	G.12		t Event 12—Loss of Confidentiality of Organizational Data due to Its horized Storage in Non-Organizationally Managed Services	126
149	Append	lix H	Example Security Control Map1	.27

# 150 List of Figures

151	Figure 3-1 Risk Management Approach10
152	Figure 3-2 Risk Assessment Process
153	Figure 3-3 NIST 800-30 Generic Risk Model
154	Figure 3-4 Orvilia's Mobile Deployment Before Security Enhancements
155	Figure 3-5 Orvilia's Preliminary Security Goals
156	Figure 4-1 Example Solution Architecture
157	Figure 4-2 Example Solution Gateway Architecture
158	Figure 4-3 Example Solution VPN Architecture
159 160	Figure 4-4 NIST Privacy Risk Assessment Methodology Data Map for Orvilia's Enterprise Security Architecture
161	Figure E-1 Risk Assessment Process
162	Figure E-2 NIST 800-30 Generic Risk Model
163	Figure F-1 PRAM Data Map for Orvilia's Enterprise Security Architecture102
164	Figure G-1 Setting a Custom Risk Level in Appthority108
165	Figure G-2 PAN-DB Blocked Website
166	Figure G-3 Lock Screen and Security
167	Figure G-4 Phishing Email on Android
168	Figure G-5 Phishing Email on iOS
169	Figure G-6 Untrusted Developer Warning
170	Figure G-7 Application Signing Certificates
171	Figure G-8 Restriction Setting Modification Screen
172	Figure G-9 Unable to Trust Developer
173	Figure G-10 Unknown Sources Detection
174	Figure G-11 Vulnerability Identification115
175	Figure G-12 Patch Level Display
176	Figure G-13 Kryptowire Analysis Report116
177	Figure G-14 Configuration Profile Example

178	Figure G-15 Configuration Profile Phishing Email	L <b>18</b>
179	Figure G-16 Root Certificate Authority Enablement Warning	L18
180	Figure G-17 Reversed Web Page	L19
181	Figure G-18 Certificate Phishing Email	L20
182	Figure G-19 Reversed Web Page	L20
183	Figure G-20 Network Attack Detected1	121
184	Figure G-21 Unencrypted Data Transfer1	122
185	Figure G-22 Lock Screen Disabled Detection Notice	L23
186	Figure G-23 Hard-Coded Credentials1	L24
187	Figure G-24 No Certificates Found on Android	L <b>25</b>
188	Figure G-25 No Certificates Found on iOS	L25
189	Figure G-26 Android Device Wipe Warning1	L <b>26</b>
190	Figure G-27 Disallowing Screenshots and Screen Recording1	L26

# 191 List of Tables

192	Table 3-1 Threat Event Mapping to the Mobile Threat Catalogue	14
193	Table 3-2 Identify Vulnerabilities and Predisposing Conditions	22
194	Table 3-3 Summary of Risk Assessment Findings	22
195	Table 4-1 Commercially Available Products Used	34
196	Table 5-1 Threat Event Scenarios and Findings Summary	53
197	Table 5-2 Data Action Scenarios and Findings Summary	55
198	Table E-1 Threat Sources of Concern	87
199	Table E-2 Threat Sources Qualitative Scale	38
200	Table E-3 Identify Vulnerabilities and Predisposing Conditions	<b>32</b>
201	Table E-4 Likelihood of Threat Events of Concern	94
202	Table E-5 Potential Adverse Impacts	95
203	Table E-6 Summary of Risk Assessment Findings	98
204	Table H-1 Example Solution's Cybersecurity Standards and Best Practices Mapping12	28

# 205 1 Summary

This National Institute of Standards and Technology (NIST) Cybersecurity Practice Guide seeks to address mobile device security implementation challenges in several ways: by analyzing a set of mobile security and privacy threats; exploring mitigating technologies; and describing a reference design based upon those technologies to help mitigate the identified threats.

- 210 Incorporating mobile devices into the organizational enterprise provides greater flexibility in how
- 211 employees access organizational resources. For some organizations, this flexibility supports a hybrid
- approach enhancing their traditional in-office processes with more responsive communication and
- adaptive workflows.
- 214 For others, this flexibility, combined with growing mobile functionality, fosters a mobile-first approach in
- 215 which their employees primarily communicate and collaborate using mobile devices. However, some of
- the features that make mobile devices increasingly flexible and functional also make them challenging to
- 217 deploy and manage with security in mind.
- 218 Further, organizations are becoming progressively cognizant of the privacy implications for their
- 219 employees that arise from using mobile security technologies. Therefore, developing a successful mobile
- 220 deployment strategy requires organizations to evaluate their security and privacy requirements.
- Although organizations may be aware of the security and privacy risks that can be introduced by mobile
- devices, addressing them strategically and technically can pose a barrier to implementing mobile device
- security capabilities. This barrier is particularly challenging for businesses to overcome. As a result, they
- may choose to enable mobile access with minimal acceptable use policies, employee awareness, or
- 225 security controls to limit implementation challenges.
- 226 To help address mobile device security and privacy risks, this document's reference design provides:
- a description of a mobile deployment strategy featuring an on-premises enterprise mobility
   management (EMM) solution integrated with cloud- and agent-based mobile security
   technologies to help deploy a set of security and privacy capabilities in support of a corporate owned personally-enabled (COPE) mobile device usage scenario
- a series of How-To Guides—step-by-step instructions covering the initial setup (installation or provisioning) and configuration for each component of the architecture—to help security
   engineers rapidly deploy and evaluate our example solution in their test environment
- 234 The example solution of our reference design uses standards-based, commercially available products. It
- can be used directly by any organization with a COPE usage scenario by implementing a security
- 236 infrastructure that supports integration of on-premises with cloud-hosted mobile security technologies.
- 237 Alternatively, an organization may use our reference design and example solution in whole or part as

the basis for a custom solution that realizes the security and privacy characteristics that best support itsunique mobile device usage scenario.

## 240 1.1 Challenge

241 Mobile devices are a staple within modern workplaces, and as employees use these devices to perform

everyday enterprise tasks, organizations are challenged with ensuring that devices regularly process,

243 modify, and store sensitive data securely. They bring unique threats to the enterprise and need to be244 managed differently from traditional desktop platforms.

- 245 Due to their unique capabilities, mobile devices' specific security challenges can include:
- securing their always-on-connections to the internet from network-based attacks
- securing the data on devices to prevent compromise via malicious applications
- protecting them from phishing attempts that try to collect user credentials or entice a user to
   install software
- selecting from the many mobile device management tools available and implementing their
   protection capabilities consistently
- 252 identifying threats to mobile devices and how to mitigate them

253 Given these challenges, managing the security of workplace mobile devices and minimizing the risk

- 254 posed can be complex. By providing an example solution that organizations can make immediate use of,
- 255 this guide provides an example solution to help simplify deployment of mobile device security
- 256 capabilities.

# 257 **1.2 Solution**

- 258 In our lab at the National Cybersecurity Center of Excellence (NCCoE), NIST engineers built an
- environment that contains an example solution for managing the security of mobile devices. In this
- 260 guide, we show how an enterprise can leverage this infrastructure to implement on-premises enterprise
- 261 mobility management (EMM), mobile threat defense (MTD), mobile threat intelligence (MTI),
- 262 application vetting, secure boot/image authentication, and virtual private network (VPN) services.
- 263 Further, these technologies were configured to protect organizational assets and end-user privacy,
- 264 providing methodologies to enhance the security posture of the adopting organization. The foundation
- 265 of this architecture is based on federal United States guidance, including that from the NIST 800 series
- 266 publications [1], the National Information Assurance Partnership (NIAP) [2], the Department of
- 267 Homeland Security [3], and the Federal Chief Information Officers (CIO) Council [4]. These standards,
- best practices, and certification programs help ensure the confidentiality, integrity, and availability of
- 269 enterprise data on mobile systems.
- 270 This guide provides:

1.1	a detailed example solution with capabilities that mitigate common mobile threats
	a demonstration of an approach that uses commercially available products
1	step-by-step installation how-to guidance for implementers, which is designed to easily integrate with existing systems to improve the organization's mobile security posture with minimal disruption to operations
The NC	CoE sought existing technologies that provided the following capabilities:
	ability to help protect data resident on the mobile device
	utilization of centralized management systems to deploy policies and configurations to devices
	vetting the security of mobile applications
	ability to help protect data from eavesdropping while traversing a network
1	privacy settings to enable the predictability, manageability, and disassociability of end-users' personally identifiable information (PII)
	ercial, standards-based products such as the ones we used are readily available and interoperable isting information technology (IT) infrastructure and investments.
1.2.1	Standards and Guidance
The foll	lowing standards and guidance have been consulted for this publication:
•	NIST Cybersecurity Framework Version 1.1 [5]
	NIST Mobile Threat Catalogue [6]
	NIST Risk Management Framework [7]
	NIST Special Publication (SP) 1800-4, Mobile Device Security: Cloud and Hybrid Builds [8]
	NIST SP 800-30 Revision 1, Guide for Conducting Risk Assessments [9]
1	NIST SP 800-37 Revision 2, <i>Risk Management Framework for Information Systems and</i> Organizations [10]
1	NIST SP 800-46 Revision 2, Guide to Enterprise Telework, Remote Access, and Bring Your Own Device (BYOD) Security [11]
1	NIST SP 800-52 Revision 1, Guidelines for the Selection, Configuration, and Use of Transport Layer Security (TLS) Implementations [12]
1	NIST SP 800-53 Revision 4, Security and Privacy Controls for Federal Information Systems and Organizations [13]
	NIST SP 800-63-3, Digital Identity Guidelines [14]
•	NIST SP 800-113, Guide to SSL VPNs [15]
	The NC Comme with ex 1.2.1 The foll

302 303	1	NIST SP 800-114 Revision 1, User's Guide to Telework and Bring Your Own Device (BYOD) Security [16]
304 305	1	NIST SP 800-124 Revision 1, Guidelines for Managing the Security of Mobile Devices in the Enterprise [17]
306	•	NIST SP 800-163 Revision 1, Vetting the Security of Mobile Applications [18]
307 308	1	NIST SP 800-171, Protecting Controlled Unclassified Information in Nonfederal Systems and Organizations [19]
309 310	1	NIST SP 800-181, National Initiative for Cybersecurity Education (NICE) Cybersecurity Workforce Framework [20]
311	2	Center for Internet Security [21]
312	2	Executive Office of the President, Bring Your Own Device Toolkit [22]
313 314	1	Federal Chief Information Officers (CIO) Council and Department of Homeland Security (DHS) Mobile Security Reference Architecture, Version 1.0 [23]
315 316	1	Digital Services Advisory Group and Federal Chief Information Officers Council, Government Use of Mobile Technology Barriers, Opportunities, and Gap Analysis [24]
317 318 319	Ì	International Organization for Standardization (ISO), International Electrotechnical Commission (IEC) 27001:2013, Information technology–Security techniques–Information security management systems–Requirements [25]
320	2	Mobile Computing Decision Example Case Study [26]
321 322	1	Mobile Services Category Team (MSCT) Advanced Technology Academic Research Center (ATARC), Mobility Strategy Development Guidelines Working Group Document [27]
323 324	1	MSCT ATARC, Mobile Threat Protection App Vetting and App Security Working Group Document [28]
325	2	MSCT, Device Procurement and Management Guidance [29]
326	2	MSCT, Mobile Device Management (MDM), MDM Working Group Document [30]
327	2	MSCT, Mobile Services Roadmap, MSCT Strategic Approach [31]
328 329	1	NIAP U.S. Government Approved Protection Profile—Extended Package for Mobile Device Management Agents Version 3.0 [32]
330 331	1	NIAP U.S. Government Approved Protection Profile—Protection Profile for Mobile Device Fundamentals Version 3.1 [33]
332 333	1	NIAP U.S. Government Approved Protection Profile—Protection Profile for Mobile Device Management Version 3.0 [34]
334	2	NIAP Product Compliant List [35]

- United States Office of Management and Budget (OMB), Category Management Policy 16-3:
   Improving the Acquisition and Management of Common Information Technology: Mobile
   Devices and Services [36]
- 338 The United States Government Configuration Baseline (USGCB) [37]
- United State Department of Homeland Security (DHS) Study on Mobile Device Security [38]
- 340 Note that Defense Federal Acquisition Regulation Supplement regulations are out of scope for this341 effort.

#### 342 **1.3 Benefits**

- 343 The potential business benefits of the example solution explored by this project are to:
- provide users with enhanced protection against both malicious applications and loss of personal
   and business data when a device is stolen or misplaced
- 346 reduce adverse effects on an organization if a device is compromised
- 347 reduce capital investment by embracing modern enterprise mobility models
- provide visibility for system administrators into mobile security events, enabling automated
   identification and notification of a compromised device
- so provide modular architecture based on technology roles while remaining vendor-agnostic
- 351 facilitate multiple mobile device usage scenarios using COPE devices
- 352 apply robust, standards-based technologies using industry best practices
- demonstrate secure mobile access to organizational resources such as intranet, email, contacts,
   and calendar
- 355 Illustrate the application of the NIST Risk Management Framework to mobility scenarios

# **2 How to Use This Guide**

- 357 This NIST Cybersecurity Practice Guide demonstrates a standards-based reference design and provides
- users with the information they need to replicate how to improve mobile device security with on-
- premises mobile device management solutions. This reference design is modular and can be deployed inwhole or in part.
- 361 This guide contains three volumes:
- 362 NIST SP 1800-21A: Executive Summary
- NIST SP 1800-21B: Approach, Architecture, and Security Characteristics what we built and why
   (you are here)

- 365 NIST SP 1800-21C: *How-To Guides* instructions for building the example solution
- 366 Depending on your role in your organization, you might use this guide in different ways:
- Business decision makers, including chief security and technology officers, will be interested in the
   *Executive Summary, NIST SP 1800-21A*, which describes the following topics:
- challenges that enterprises face in securing mobile devices from threats that are distinct from
   traditional desktop platforms
- 371 example solution built at the NCCoE
- 372 benefits of adopting the example solution

Technology or security program managers who are concerned with how to identify, understand, assess,
 and mitigate risk will be interested in this part of the guide, *NIST SP 1800-21B*, which describes what we
 did and why. The following sections will be of particular interest:

- 376 Section 3.4, Risk Assessment, provides a description of the risk analysis we performed
- 377 Section 4.3, Security Control Map, maps the security characteristics of this example solution to cybersecurity standards and best practices
- You might share the *Executive Summary, NIST SP 1800-21A,* with your leadership team members to help
   them understand the importance of adopting standards-based solutions to improve mobile device
   security with on-premises mobile device management solutions.
- 382 IT professionals who want to implement an approach like this will find the whole practice guide useful. 383 You can use the how-to portion of the guide, *NIST SP 1800-21C*, to replicate all or parts of the build 384 created in our lab. The how-to portion of the guide provides specific product installation, configuration, 385 and integration instructions for implementing the example solution. We do not re-create the product 386 manufacturers' documentation, which is generally widely available. Rather, we show how we 387 incorporated the products together in our environment to create an example solution.
- This guide assumes that IT professionals have experience implementing security products within the enterprise. While we have used a suite of commercial products to address this challenge, this guide does not endorse these particular products. Your organization can adopt this solution or one that adheres to these guidelines in whole, or you can use this guide as a starting point for tailoring and implementing parts of this guide's example solution for on-premises mobile device security management. Your
- 393 organization's security experts should identify the products that will best integrate with your existing
- tools and IT system infrastructure. We hope that you will seek products that are congruent with
- applicable standards and best practices. Section 3.6, Technologies, lists the products we used, and
- 396 Appendix H maps them to the cybersecurity controls provided by this reference solution.
- A NIST Cybersecurity Practice Guide does not describe "the" solution, but a possible solution. This is a
   draft guide. We seek feedback on its contents and welcome your input. Comments, suggestions, and

399 success stories will improve subsequent versions of this guide. Please contribute your thoughts to

400 <u>mobile-nccoe@nist.gov.</u>

# 401 **2.1 Typographic Conventions**

402 The following table presents typographic conventions used in this volume.

Typeface/ Symbol	Meaning	Example
Italics	file names and path names; references to documents that are not hyperlinks; new terms; and placeholders	For detailed definitions of terms, see the NCCoE Glossary.
Bold	names of menus, options, command buttons, and fields	Choose <b>File &gt; Edit.</b>
Monospace	command-line input, onscreen computer output, sample code examples, and status codes	mkdir
Monospace Bold	command-line user input contrasted with computer output	service sshd start
blue text	link to other parts of the document, a web URL, or an email address	All publications from NIST's NCCoE are available at <u>https://www.nccoe.nist.gov.</u>

# 403 **3 Approach**

The NIST build team surveyed reports of mobile device security trends and openly invited the mobile
 device security community—including vendors, researchers, administrators, and users—to engage in a
 discussion about pressing cybersecurity challenges. The community expressed two significant messages.

- discussion about pressing cybersecurity challenges. The community expressed two significant message
- 407 First, administrators experienced confusion about which policies and standards—out of myriad
- 408 sources—should be implemented. Second, mobile device users were frustrated by the degrees to which
- 409 enterprises have control over their mobile devices and maintain visibility into their personal activity.

- Therefore, the NIST build team reviewed the primary standards, best practices, and guidelines from
- 411 government sources and implemented a COPE usage scenario within this build. Additionally, this effort
- 412 highlights several security characteristics and capabilities that are documented within the Mobile Device
- 413 Security for Enterprises building block [39].

## 414 **3.1 Audience**

- 415 This practice guide is for organizations that want to enhance mobile device deployment and
- 416 management security, principally smartphones and tablets. It is intended for executives, security
- 417 managers, engineers, administrators, and others who are responsible for acquiring, implementing, and
- 418 maintaining mobile enterprise technology, including centralized device management, application
- 419 vetting, and endpoint protection systems.
- 420 This document will be of particular interest to system architects already managing mobile deployment
- 421 solutions and those looking to deploy mobile devices in the near term. It assumes readers have a basic
- 422 understanding of mobile device technologies and enterprise security principles. Please refer to <u>Section 2</u>
- 423 for how different audiences can effectively use this guide.

## 424 **3.2 Scope**

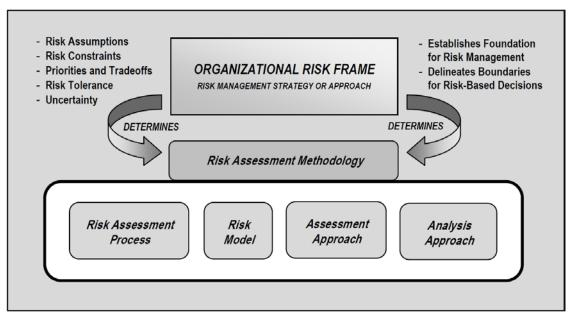
- 425 The scope of this build includes managing mobile smartphones and tablets with on-premises EMM.
- 426 Laptops are excluded from the scope of this publication, as the security controls available today for
- 427 laptops differ significantly from those available for smartphones and tablets, although this is changing
- 428 with the emergence of unified endpoint management capabilities.
- 429 Devices with minimal computing capability are also excluded, including feature phones, wearables, and
- 430 devices classified as part of the Internet of Things. Classified systems, devices, data, and applications are
- 431 not addressed within this publication.
- 432 The build team devised a fictional scenario centered around a mock organization (Orvilia Development)
- to provide context to our risk assessment and to enable us to architect a reference design to solve
- 434 common enterprise mobile security challenges. Use of a scenario like Orvilia Development's exemplifies
- 435 the issues that an organization may face when addressing common enterprise mobile security
- 436 challenges. We intend for the example solution proposed in this practice guide to be broadly applicable
- 437 to enterprises, including both the public and private sectors.
- 438 To focus specifically on mobile device threats that Orvilia may be exposed to with its recent
- 439 organizational changes, the example solution does not specifically focus on insider threat events with
- 440 corresponding mitigations.
- Additional options for deployment of Android, Apple, and Samsung Knox managed devices are discussedin Appendix D.

### 443 3.2.1 Orvilia Development

The fictional organization, Orvilia Development, is a small start-up company providing IT services to many private sector organizations. Its service offerings include developing scalable web applications, improving existing IT systems, project management, and procurement. Orvilia recently won its first government contract. Given the organization's current security posture, particularly in its use of mobile devices, complying with government regulations and heightened cybersecurity standards presents it with new challenges.

- 450 Orvilia has a simple deployment of on-premises IT resources. It hosts its own Microsoft Active Directory
- 451 domain, Microsoft Exchange email server, and web-based resources for employees, such as timekeeping
- and travel support. All enterprise resources can be directly accessed by employees locally or remotely
- 453 from any internet-connected device by using password-based authentication. Orvilia also provides its
- 454 employees with corporate-owned mobile devices. These may be used for personal activity, including
- 455 phone calls, instant messaging, and installation and use of social applications. Employees also regularly
- 456 work outside the office and frequently use public Wi-Fi networks at hotels, airports, and coffee shops.
- 457 Orvilia's mobile device deployment practice is still developing; it has minimal mobile device policies and
- 458 has not implemented any additional security mechanisms such as enterprise mobility management. All
- 459 policy and security enforcement actions are performed manually on an ad-hoc basis. Employees are
- 460 expected to secure their own COPE devices, for instance via the timely installation of operating system
- 461 (OS) updates, and to exercise good judgment regarding any personal use.
- 462 However, no mechanisms have been put into place to prevent or detect misuse or device compromise.
- 463 Further, corporate policy prohibits access to the corporate network from personally owned mobile
- 464 devices, but no technical safeguards have been implemented to prevent employees from doing so. This
- 465 posture had been promoted based on the organization's small size, high level of employee technical
- acumen, and lack of awareness that it has been significantly impacted by any cybersecurity incidents.
- 467 However, Orvilia's new status as a contractor to a civilian government agency calls for it to achieve and
- 468 maintain compliance with government policies, which require compliance with cybersecurity best
- 469 practices and applicable standards. For example, Orvilia is required to secure its access to and storage of
- 470 sensitive government information, which its employees will need to access from their mobile devices,
- 471 both locally at agency sites and remotely from Orvilia or during travel.
- 472 In addition to meeting compliance requirements rising from its contractual obligations to a government
- 473 agency, Orvilia leadership is concerned about the potential for future incidents where nation-state
- 474 malicious actors might obtain sensitive government data from unsecured devices and infrastructure.
- 475 Therefore, a risk assessment as described in NIST SP 800-30 Revision 1, *Guide for Conducting Risk*
- 476 *Assessments* [9] was performed using the risk management concepts shown in Figure 3-1.

477 Figure 3-1 Risk Management Approach



478 The risk assessment revealed that Orvilia's current mobile infrastructure places the organization at risk

- of intrusion and compromise of sensitive data. The results of the risk assessment process are presentedin Appendix E.
- 481 Based on the risk assessment findings, Orvilia chose to invest in security improvements to its mobile
- 482 infrastructure. Details of Orvilia's new mobile device security infrastructure are provided in <u>Section 4</u>. As
- described in Section 4's architecture design, Orvilia's new infrastructure addressed the concerns
- 484 identified in its risk assessment. Orvilia's risk assessment team reviewed guidance by standards
- organizations and government agencies as part of its process and identified the standards and guidance
- 486 identified in <u>Section 1.2.1</u> as applicable to its organizational mobile use case.

# 487 3.3 Assumptions

- 488 This project is guided by the following assumptions:
- The solution was developed in a lab environment based on a typical organization's IT enterprise.
   It does not reflect the complexity of a production environment.
- 491 An organization has access to the skills and resources required to implement a mobile device
   492 security solution.
- The benefits of adopting this particular mobile device security solution outweigh any additional
   performance, reliability, or security risks that may be introduced. However, we draw the
   reader's attention to the fact that implementation of any security controls has the potential to

increase or decrease the attack surface within an enterprise, the actual impact of which will vary
 from organization to organization. Because the organizational environment in which this build
 could be implemented represents a greater level of complexity than is captured in the current
 guide, we assume that organizations will first examine the implications for their current
 environment before implementing any part of the proposed solution.

- Organizations have either already invested or are willing to invest in the security of mobile
   devices used within their organization and of their IT systems more broadly. As such, we assume
   they either have the technology in place to support this implementation or have access to the
   off-the shelf information security technology used in this build, which we assume will perform as
   described by the respective product vendor.
- Organizations have familiarized themselves with existing standards and any associated guidelines (e.g., NIST Cybersecurity Framework [5], NIST SP 800-124 Revision 1 [17], NIST SP 1800-4 [8]) relevant to implementation of the solution proposed in this practice guide. We also assume that any existing technology to be used in the proposed solution has been implemented in a manner consistent with these standards.
- 511 Organizations have instituted relevant mobile device security policies and that these will be 512 updated based on implementation of this solution.

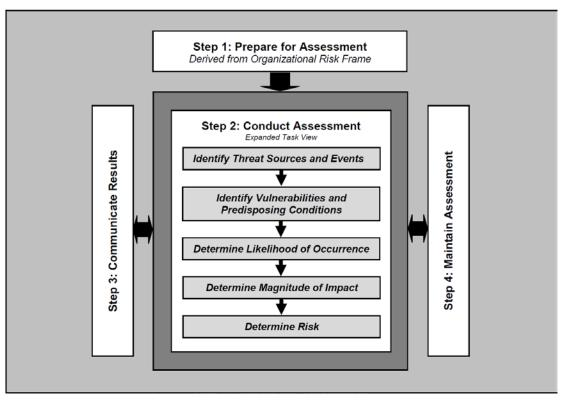
## 513 3.3.1 Systems Engineering

- 514 Some organizations use a systems engineering-based approach in planning and implementing their IT
- 515 projects. Organizations wishing to implement IT systems are encouraged to conduct robust
- 516 requirements development, taking into consideration the operational needs of each system stakeholder.
- 517 The information contained within Section 4 of this volume provides architecture details to help
- 518 understand the operational capabilities of the example solution. Guidance is also provided in standards
- such as the ISO/IEC/Institute of Electrical and Electronics Engineers 15288:2015, Systems and software
- 520 engineering–System life cycle processes [40]; and NIST SP 800-160, Systems Security Engineering:
- 521 Considerations for a Multidisciplinary Approach in the Engineering of Trustworthy Secure Systems [41],
- 522 which provide guidance in this endeavor. With these standards, organizations can choose to adopt only
- 523 those sections that are relevant to their environment and business context.

## 524 3.4 Risk Assessment

- 525 NIST SP 800-30 Revision 1, Guide for Conducting Risk Assessments [9], states that risk is "a measure of
- 526 the extent to which an entity is threatened by a potential circumstance or event, and typically a function
- 527 of: (i) the adverse impacts that would arise if the circumstance or event occurs; and (ii) the likelihood of
- 528 occurrence." The guide further defines risk assessment as "the process of identifying, estimating, and
- 529 prioritizing risks to organizational operations (including mission, functions, image, reputation),
- organizational assets, individuals, other organizations, and the Nation, resulting from the operation of

- an information system. Part of risk management incorporates threat and vulnerability analyses, and
- 532 considers mitigations provided by security controls planned or in place."
- 533 The NCCoE recommends that any discussion of risk management, particularly at the enterprise level,
- begins with a comprehensive review of NIST SP 800-37 Revision 2, Risk Management Framework for
- 535 *Information Systems and Organizations* [10]–material that is available to the public. The Risk
- 536 Management Framework (RMF) guidance [7], as a whole, proved to be invaluable in giving us a baseline
- to assess risks, from which we developed the project, the security characteristics of the build, and this
- 538 guide.
- 539 This section provides information on the risk assessment process employed to improve the mobile
- 540 security posture of Orvilia Development. Typically, a NIST SP 800-30 Revision 1-based risk assessment
- 541 follows a four-step process as shown in Figure 3-2: Prepare for assessment, conduct assessment,
- 542 communicate results, and maintain assessment. Full details of the risk assessment can be found in the
- 543 Risk Assessment Appendix.
- 544 Figure 3-2 Risk Assessment Process



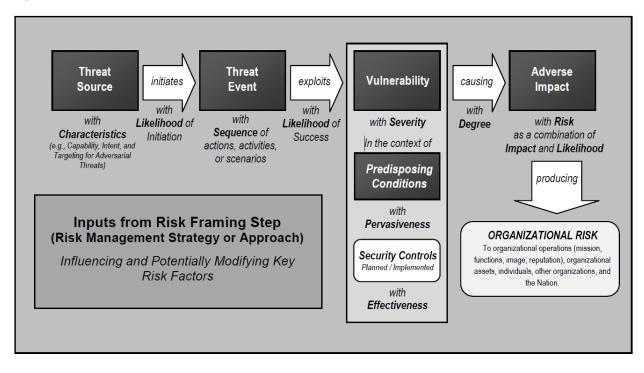
545 The purpose of the risk assessment of Orvilia Development is to identify and document new risks to its 546 mission resulting from Orvilia's new status as a contractor to government agencies.

# 547 3.4.1 Risk Assessment of the Fictional Organization Orvilia Development

548 This risk assessment is scoped to Orvilia's mobile deployment, which consists of mobile devices used to 549 access Orvilia enterprise resources along with any backend IT components used to manage or provide 550 services to those mobile devices.

Risk assessment assumptions and constraints were developed using a NIST SP 800-30 Revision 1 Generic
Risk Model as shown in Figure 3-3 to identify the following necessary components of the risk
assessment:

- 554 threat sources
- 555 threat events
- 556 vulnerabilities
- 557 **•** predisposing conditions
- 558 security controls
- 559 adverse impacts
- 560 organizational risks
- 561 Figure 3-3 NIST 800-30 Generic Risk Model



# 562 3.4.2 Development of Threat Event Descriptions

563 Orvilia examined the sample tables in NIST SP 800-30 Revision 1—Table E-1, Table E-2, Table E-3, Table 564 E-4, and Table E-5—and analyzed the sources of mobile threats. Using this process, Orvilia leadership 565 identified the potential mobile device threat events that are described in the following subsections. A 566 mapping of the threat events considered in this guide's example solution to the Mobile Threat

567 Catalogue can be found in Table 3-1.

A note about selection of the threat events: These threat events were developed by identifying threats
 from the NIST Mobile Threat Catalogue [6] that would have the ability to significantly disrupt Orvilia's

- 570 processes. In the interest of brevity, we limited our identified threat events of concern to those that
- 571 were presumed to average a foreseeably high likelihood of occurrence and high potential for adverse
- 572 impact in Orvilia's specific scenario. The threats from the NIST Mobile Threat Catalogue that could have
- less impact to Orvilia were not prioritized as high and did not become part of the following 12 threat
- 574 events that Orvilia prioritized for inclusion in its mobile device security architecture.

575	Table 3-1 Threat Event Mapping to the Mobile Threat Catalogue

Threat Event	NIST Mobile Threat Catalogue Threat ID
TE-1	APP-2, APP-12
TE-2	AUT-9
TE-3	APP-5, AUT-10, APP-31, APP-40, APP-32, APP-2
TE-4	STA-9, APP-4, STA-16, STA-0, APP-26
TE-5	APP-32, APP-36
TE-6	STA-7, EMM-3
TE-7	CEL-18, APP-0, LPN-2
TE-8	AUT-2, AUT-4
TE-9	APP-9, AUT-0
TE-10	EMM-5
TE-11	PHY-0
TE-12	EMM-9

# 576 3.4.2.1 Threat Event 1—Unauthorized Access to Sensitive Information via a Malicious or 577 Privacy-Intrusive Application

578 **Summary:** A mobile application can attempt to collect and exfiltrate any information to which it has 579 been granted access. This includes any information generated during use of the application (e.g., user 580 input), user-granted permissions (e.g., contacts, calendar, call logs, camera roll), and general device data 581 available to any application (e.g., International Mobile Equipment Identity, device make and model, 582 serial number). Further, if a malicious application exploits a vulnerability in other applications, the OS, or 583 device firmware to achieve privilege escalation, it may gain unauthorized access to any data stored on or 584 otherwise accessible through the device.

- 585 <u>Risk Assessment Analysis:</u>
- 586 Overall Likelihood: Very High
- 587 *Justification:* Employees have easy access to download any applications at any time. If an employee

requires an application that provides a desired function, the employee can download that application

589 from any available source (trusted or untrusted). If an application performs an employee's desired

590 function, they may download an application from an untrusted source and have no regard for granted

- 591 privacy intrusive permissions.
- 592 Level of Impact: High
- 593 *Justification:* Employees may download an application from an untrusted source and have no regard for
- 594 granted privacy intrusive permissions. This poses a threat for sensitive corporate data, as some
- applications may include features that access corporate data, unbeknownst to the user.

# 5963.4.2.2 Threat Event 2—Theft of Credentials Through a Short Message Service (SMS) or597Email Phishing Campaign

Summary: Malicious actors may create fraudulent websites that mimic the appearance and behavior of
 legitimate ones and entice users to authenticate to them by distributing phishing messages over SMS or

600 email. Effective use of social engineering techniques such as impersonating an authority figure or

- 601 creating a sense of urgency may compel users to forgo scrutiny of the message and proceed to
- authenticate to the fraudulent website; it then captures and stores the user's credentials before
- 603 (usually) forwarding them to the legitimate website to allay suspicion.
- 604 <u>Risk Assessment Analysis:</u>
- 605 Overall Likelihood: Very High
- 506 *Justification:* Phishing campaigns are a common threat that occurs almost daily.
- 607 Level of Impact: High

508 *Justification:* A successful phishing campaign could provide the malicious actor with corporate

- 609 credentials, allowing access to sensitive corporate data, or personal credentials that could lead to
- 610 compromise of corporate data or infrastructure via other means.

# *3.4.2.3 Threat Event 3—Malicious Applications Installed via Uniform Resource Locators (URLs) in SMS or Email Messages*

- 613 Summary: Malicious actors may send users SMS or email messages that contain a URL where a
- 614 malicious application is hosted. Generally, such messages are crafted using social engineering
- 615 techniques designed to dissuade recipients from scrutinizing the nature of the message, thereby
- 616 increasing the likelihood they access the URL using their mobile device. If they do, it will attempt to
- 617 download and install the application. Effective use of social engineering by the attacker will further
- 618 compel an otherwise suspicious user to grant any trust required by the developer and all permissions
- 619 requested by the application. Granting the former facilitates the installation of other malicious
- applications by the same developer, and granting the latter increases the potential for the application to
- 621 do direct harm.
- 622 <u>Risk Assessment Analysis:</u>
- 623 Overall Likelihood: High
- 624 Justification: Installation of malicious applications via URLs is less common than traditional phishing
- attempts. The process for sideloading applications requires much more user input and consideration
- 626 (e.g., trusting the developer certificate) than standard phishing, which solely requests a username and
- 627 password. A user may proceed through the process of sideloading an application to acquire a desired
- 628 capability from an application.
- 629 Level of Impact: High
- 630 *Justification:* Once a user installs a malicious sideloaded application, this could provide a malicious actor
- 631 with full access to a mobile device, and therefore access to corporate data and credentials, without the 632 user's knowledge.

# *3.4.2.4 Threat Event 4—Confidentiality and Integrity Loss due to Exploitation of Known Vulnerability in the OS or Firmware*

- **Summary:** When malware successfully exploits a code execution vulnerability in the mobile OS or device drivers, the delivered code generally executes with elevated privileges and then issues commands in the context of the root user or the OS kernel. These commands may be enough for some to accomplish their goal, but advanced malicious actors will usually attempt to install additional malicious tools and to establish a persistent presence. If successful, the malicious actor will be able to launch further attacks against the user, the device, or any other systems the device connects to. As a result, any data stored
- on, generated by, or accessible to the device at that time–or in the future–may be compromised.

#### 642 Risk Assessment Analysis:

643 Overall Likelihood: High

*Justification:* Many public vulnerabilities specific to mobile devices have been seen over the years, such as Stagefright. Users jailbreak iOS devices and root Android devices to download third-party applications

and apply unique settings/configurations that the device would not typically be able to apply/access.

647 Level of Impact: High

*Justification:* Exploiting a vulnerability allows circumventing traditional security controls and modifying

649 protected device data that should not be modified. Jailbroken and rooted devices exploit kernel

- vulnerabilities and allow third-party applications/services root access that can also be used to bypass
- 651 security controls built-in or applied to a mobile device.

## 652 3.4.2.5 Threat Event 5—Violation of Privacy via Misuse of Device Sensors

- 653 Summary: Malicious actors with access (authorized or unauthorized) to device sensors (microphone,
- 654 camera, gyroscope, Global Positioning System [GPS] receiver, and radios) can use them to conduct
- surveillance. It may be directed at the user, as when tracking the device location, or it may be applied
- more generally, as when recording any nearby sounds. Captured sensor data may be immediately useful
- to a malicious actor, such as a recording of an executive meeting. Alternatively, the data may be
- analyzed in isolation or in combination with other data to yield sensitive information. For example,
- audio recordings of on-device or proximate activity can be used to probabilistically determine user
- 660 inputs to touchscreens and keyboards–essentially turning the device into a remote keylogger.
- 661 Risk Assessment Analysis:
- 662 Overall Likelihood: Very High
- *Justification:* This has been seen on public application stores in the past, with simple applications
- allegedly being data collection applications for nation-states [42]. As mentioned in Threat Event 1,
- unbeknownst to the user, a downloaded application may be granted privacy intrusive permissions that
- allow access to device sensors.
- 667 Level of Impact: High
- 668 *Justification:* When the sensors are being misused, the user is typically not alerted. This allows collection
- of sensitive enterprise data, such as location, without knowledge of the user.

# *3.4.2.6 Threat Event 6—Compromise of the Integrity of the Device or Its Network Communications via Installation of Malicious EMM/MDM, Network, VPN Profiles, or Certificates*

Summary: Malicious actors who successfully install an EMM/MDM, network, or VPN profile or
 certificate onto a device will gain a measure of additional control over the device or its communications.
 Presence of an EMM/MDM profile will allow an attacker to misuse existing OS application programming
 interfaces (APIs) to send the device a wide variety of commands. This may allow a malicious actor to
 obtain device information; install or restrict applications; or remotely locate, lock, or wipe the device.
 Malicious network profiles may allow a malicious actor to automatically compel the device to connect to
 access points under their control to achieve a man-in-the-middle attack on all outbound connections.

- 680 Alternatively, VPN profiles assist in the undetected exfiltration of sensitive data by encrypting it, thus
- hiding it from network scanning tools. Additionally, malicious certificates may allow the malicious actor
- to compel the device to automatically trust connections to malicious web servers, wireless access
- 683 points, or installation of applications under the attacker's control.

#### 684 <u>Risk Assessment Analysis:</u>

- 685 Overall Likelihood: Moderate
- *Justification:* Unlike installation of an application, installation of EMM/MDM, network, VPN profiles, and
   certificates requires additional effort and understanding from the user to properly implement.
- 688 Level of Impact: Very High
- *Justification:* If a malicious actor were able to install malicious configuration profiles or certificates, theywould be able to perform actions such as decrypt network traffic and possibly even control the device.

# *3.4.2.7 Threat Event 7—Loss of Confidentiality of Sensitive Information via Eavesdropping on Unencrypted Device Communications*

693 Summary: Malicious actors can readily eavesdrop on communication over unencrypted, wireless 694 networks such as public Wi-Fi access points, which are commonly provided by coffee shops and hotels. 695 While a device is connected to such a network, a malicious actor would gain unauthorized access to any 696 data sent or received by the device for any session not already protected by encryption at either the 697 transport or application layers. Even if the transmitted data were encrypted, an attacker would be privy 698 to the domains, internet protocol (IP) addresses, and services (as indicated by port numbers) to which 699 the device connects; such information could be used in future watering hole attacks or man-in-the-700 middle attacks against the device user.

Additionally, visibility into network layer traffic enables a malicious actor to conduct side-channel attacks against its encrypted messages, which can still result in a loss of confidentiality. Further,

- eavesdropping on unencrypted messages during a handshake to establish an encrypted session with
- another host or endpoint may facilitate attacks that ultimately compromise security of the session.
- 705 Risk Assessment Analysis:
- 706 Overall Likelihood: High
- 707 *Justification:* Users require network access to retrieve email and access cloud services and other
- necessary data on the internet. Users can connect to readily available free internet access in public
   venues such as coffee shops, hotels, and airports.
- 710 Level of Impact: High
- 711 Justification: Users may connect to unencrypted wireless networks, and many applications do not
- properly encrypt network communications. Improper use of encryption, or lack thereof, allows a
- 713 malicious actor to eavesdrop on network traffic.

# 3.4.2.8 Threat Event 8—Compromise of Device Integrity via Observed, Inferred, or Brute Forced Device Unlock Code

- 716 Summary: A malicious actor may be able to obtain a user's device unlock code by direct observation,
- side-channel attacks, or brute-force attacks. Both the first and second can be attempted with at least
- proximity to the device; only the third technique requires physical access. However, side-channel attacks
- that infer the unlock code by detecting taps and swipes to the screen can be attempted by applications
- with access to any peripherals that detect sound or motion (microphone, gyroscope, or accelerometer).
- 721 Once the device unlock code has been obtained, a malicious actor with physical access to the device will
- 722 gain immediate access to any data or functionality not already protected by additional access control
- 723 mechanisms. Additionally, if the user employs the device unlock code as a credential to any other
- systems, the attacker may further gain unauthorized access to those systems.
- 725 Risk Assessment Analysis:
- 726 Overall Likelihood: High
- 727 *Justification:* Unlike shoulder-surfing to observe a user's passcode, brute-force attacks are not as
- 728 common or successful due to the built-in deterrent mechanisms. These mechanisms include exponential
- back-off/lockout period and device wipes after a certain number of failed unlock attempts.
- 730 Level of Impact: High
- 731 *Justification:* If a malicious actor can successfully unlock a device without the user's permission, they
- could have full control over the user's corporate account and thus gain unauthorized access to corporate
- 733 data.

# *3.4.2.9 Threat Event 9—Unauthorized Access to Backend Services via Authentication or Credential Storage Vulnerabilities in Internally Developed Applications*

**Summary:** If a malicious actor gains unauthorized access to a mobile device, the attacker also has access

to the data and applications on that mobile device. The mobile device may contain an organization's in-

house applications and can subsequently gain access to sensitive data or backend services. This could

- result from weaknesses or vulnerabilities present in the authentication or credential storage
- 740 mechanisms implemented within an in-house application.
- 741 Risk Assessment Analysis:
- 742 Overall Likelihood: Very High
- 743 *Justification:* Often applications include hard-coded credentials for the default password of the
- administrator account. Default passwords are readily available online. These passwords may not be
- changed to allow for ease of access and to eliminate the pressure of remembering a password.
- 746 Level of Impact: High
- *Justification:* Successful extraction of the credentials allows an attacker to gain unauthorized access toenterprise data.

# 749 3.4.2.10 Threat Event 10—Unauthorized Access of Enterprise Resources from an 750 Unmanaged and Potentially Compromised Device

751 **Summary:** An employee who accesses enterprise resources from an unmanaged mobile device may

r52 expose the enterprise to vulnerabilities that may compromise enterprise data. Unmanaged devices do

- not benefit from security mechanisms deployed by the organization such as mobile threat defense,
- 754 mobile threat intelligence, application vetting services, and mobile security policies. These unmanaged
- 755 devices limit an organization's visibility into the state of a mobile device, including if the device is
- 756 compromised by a malicious actor. Therefore, users who violate security policies to gain unauthorized
- access to enterprise resources from such devices risk providing attackers with access to sensitive
   organizational data, services, and systems.
- 759 <u>Risk Assessment Analysis:</u>
- 760 Overall Likelihood: Very High
- 761 *Justification:* This may occur accidentally when an employee attempts to access their email.
- 762 Level of Impact: High
- 763 *Justification:* Unmanaged devices pose a sizable security risk because the enterprise has no visibility into
- their security or risk posture. Due to this lack of visibility, a compromised device may allow an attacker
- 765 to attempt to exfiltrate sensitive enterprise data.

## 766 3.4.2.11 Threat Event 11—Loss of Organizational Data Due to a Lost or Stolen Device

Summary: Due to the nature of the small form factor of mobile devices, they are easy to misplace or be
 stolen. A malicious actor who gains physical custody of a device with inadequate security controls may
 be able to gain unauthorized access to sensitive data or resources accessible to the device.

- 770 <u>Risk Assessment Analysis:</u>
- 771 Overall Likelihood: Very High

*Justification:* Mobile devices are small and very easy to misplace. Enterprise devices may be lost or stolen at the same frequency as personally owned devices.

774 Level of Impact: High

*Justification:* Similar to Threat Event 9, if a malicious actor can gain access to the device, they couldpotentially have access to sensitive corporate data.

# 3.4.2.12 Threat Event 12—Loss of Confidentiality of Organizational Data Due to Its Unauthorized Storage in Non-Organizationally Managed Services

Summary: If employees violate data management policies by using unmanaged services to store
 sensitive organizational data, this data will be placed outside organizational control, where the

781 organization can no longer protect its confidentiality, integrity, or availability. Malicious actors who

compromise the unauthorized service account or any system hosting that account may gainunauthorized access to the data.

- Further, storage of sensitive data in an unmanaged service may subject the user or the organization to prosecution for violation of any applicable laws (e.g., exportation of encryption) and may complicate efforts by the organization to achieve remediation or recovery from any future losses, such as those resulting from the public disclosure of trade secrets.
- 788 <u>Risk Assessment Analysis:</u>
- 789 Overall Likelihood: High
- *Justification:* This could occur either intentionally or accidentally (e.g., taking a screenshot and backupup pictures to an unmanaged cloud service).
- 792 Level of Impact: High
- 793 Justification: Storage in unmanaged services presents a risk to the confidentiality and availability of
- corporate data because the corporation would no longer control it.

# 795 3.4.3 Identification of Vulnerabilities and Predisposing Conditions

In Section 3.2.1, we identified vulnerabilities and predisposing conditions that increase the likelihood
 that identified threat events will result in adverse impacts for Orvilia Development. Each vulnerability or
 predisposing condition is listed in Table 3-2 along with the corresponding threat events and ratings of
 threat pervasiveness. More details on the use of threat event ratings can be found in the Risk
 Assessment Appendix.

Vulnerability ID	Vulnerability or Predisposing Condition	Resulting Threat Events	Pervasiveness
VULN-1	Email and other enterprise resources can be accessed from anywhere, and only username/password authentication is required.	TE-2, TE-10, TE- 11	Very High
VULN-2	Public Wi-Fi networks are regularly used by employees for remote connectivity from their corporate mobile devices.	TE-7	Very High
VULN-3	No EMM/MDM deployment exists to enforce and monitor compliance with security- relevant policies on corporate mobile devices.	TE-1, TE-3, TE-4, TE-5, TE-6, TE-7, TE-8, TE-9, TE- 11, TE-12	Very High

801 Table 3-2 Identify Vulnerabilities and Predisposing Conditions

# 802 3.4.4 Summary of Risk Assessment Findings

803 Table 3-3 summarizes the risk assessment findings. More detail about the methodology used to rate

804 overall likelihood, level of impact, and risk can be found in the Risk Assessment Appendix.

805 Table 3-3 Summary of Risk Assessment Findings

Threat Event	Vulnerabilities, Predisposing Conditions	Overall Likelihood	Level of Impact	Risk
TE-1: Unauthorized access to sensitive information via a malicious or privacy-intrusive application	VULN-3	Very High	High	High

Threat Event	Vulnerabilities, Predisposing Conditions	Overall Likelihood	Level of Impact	Risk
TE-2: Theft of credentials through an SMS or email phishing campaign	VULN-1	Very High	High	High
TE-3: Malicious applications installed via URLs in SMS or email messages	VULN-3	High	High	High
TE-4: Confidentiality and integrity loss due to exploitation of known vulnerability in the OS or firmware	VULN-3	High	High	High
TE-5: Violation of privacy via misuse of device sensors	VULN-3	Very High	High	High
TE-6: Compromise of the integrity of the device or its network communications via installation of malicious EMM/MDM, network, VPN profiles, or certificates	VULN-3	Moderate	Very High	High
TE-7: Loss of confidentiality of sensitive information via eavesdropping on unencrypted device communications	VULN-2, VULN-3	High	High	High
TE-8: Compromise of device integrity via observed, inferred, or brute-forced device unlock code	VULN-3	High	High	High
TE-9: Unauthorized access to backend services via authentication or credential storage vulnerabilities in internally developed applications	VULN-3	Very High	High	High
TE-10: Unauthorized access of enterprise resources from an unmanaged and potentially compromised device	VULN-1	Very High	High	High

Threat Event	Vulnerabilities, Predisposing Conditions	Overall Likelihood	Level of Impact	Risk
TE-11: Loss of organizational data due to a lost or stolen device	VULN-1, VULN-3	Very High	High	High
TE-12: Loss of confidentiality of organizational data due to its unauthorized storage in non- organizationally managed services	VULN-3	High	High	High

Note 1: Risk is stated in qualitative terms based on the scale in Table I-2 of Appendix I in NIST Special
 Publication 800-30 Revision 1 [9].

808 Note 2: The risk rating itself is derived from both the overall likelihood and level of impact using Table I-

2 of Appendix I in NIST Special Publication 800-30 Revision 1 [9]. Because these scales are not true

810 interval scales, the combined overall risk ratings from Table I-2 do not always reflect a strict

811 mathematical average of these two variables. This is demonstrated in the table above where levels of

812 moderate weigh more heavily than other ratings.

813 Note 3: Ratings of risk relate to the probability and level of adverse effect on organizational operations,

organizational assets, individuals, other organizations, or the nation. Per NIST SP 800-30 Revision 1,

adverse effects (and the associated risks) range from negligible (i.e., very low risk), limited (i.e., low),

serious (i.e., moderate), severe or catastrophic (i.e., high), to multiple severe or catastrophic effects (i.e.,

817 very high).

#### 818 3.4.5 Privacy Risk Assessment

819 This section describes the privacy risk assessment conducted on Orvilia's enterprise security

820 architecture. To perform the privacy risk assessment, the NIST Privacy Risk Assessment Methodology

821 (PRAM) was used. The PRAM is a tool for analyzing, assessing, and prioritizing privacy risks to help

822 organizations determine how to respond and select appropriate solutions. The PRAM can also serve as a

823 useful communication tool to convey privacy risks within an organization. A blank version of the PRAM is

available for download on NIST's website [43].

- 825 The PRAM uses the privacy risk model and privacy engineering objectives described in NIST Internal
- 826 Report (NISTIR) 8062, An Introduction to Privacy Engineering and Risk Management in Federal Systems
- [44], to analyze for problematic data actions. Data actions are any system operations that process PII.
- 828 Processing can include collection, retention, logging, analysis, generation, transformation or merging,

disclosure, transfer, and disposal of PII. A problematic data action is one that could cause an adverse
 effect for individuals. The PRAM activities identified the following potential problems for individuals.

#### 831 3.4.5.1 Potential Problems for Individuals

Three data actions were identified in the PRAM that have the potential to create problems for individuals. Those three data actions, along with their risk assessment analysis, follow:

- 834 blocking access and wiping devices
- 835 employee monitoring
- 836 data sharing across parties

#### 837 3.4.5.1.1 Data Action 1: Blocking Access and Wiping Devices

838 Employees are likely to use their devices for both personal and work-related purposes. Therefore, in a

839 system that features the capability to wipe a device entirely, there could be an issue of employees losing

840 personal data. This is a potential problem for individuals because employee use of work devices for both

- 841 personal and work-related purposes is common.
- 842 Devices that might pose a risk to the organization's security posture can be blocked from accessing
- 843 enterprise resources or wiped and reset to factory setting defaults, which could result in loss of
- 844 information contained on the device. Potential options for minimizing the impact to the employee 845 include:
- 846 blocking the device's access to enterprise resources until it is granted access permission again
- selectively wiping elements of the device without removing all data on the device. Within the
   example solution, this option is available for iOS devices.
- 849 advising employees to back up the personal data maintained on devices
- 850 Iimiting staff with the ability to perform wipes or block access
- 851 3.4.5.1.2 Data Action 2: Employee Monitoring

852 Employees may not be aware of the monitoring of their interactions with the system and may not want

- this monitoring to occur. Employer-owned or -controlled networks like Orvilia's often can monitor
  activities, and many do on a regular basis.
- 855 The assessed infrastructure offers Orvilia a number of security capabilities, including reliance on
- 856 comprehensive monitoring capabilities. A significant amount of data relating to employees, their
- 857 devices, and their activities is collected and analyzed by multiple parties. Potential options for
- 858 minimizing the impact to the employee include:
- 859 Iimit staff with ability to review data about employees and their devices
- 860 develop organization policies and techniques to limit collection of specific data elements

861 develop organization policies and techniques regarding disposal of PII

#### 862 3.4.5.1.3 Data Action 3: Data Sharing Across Parties

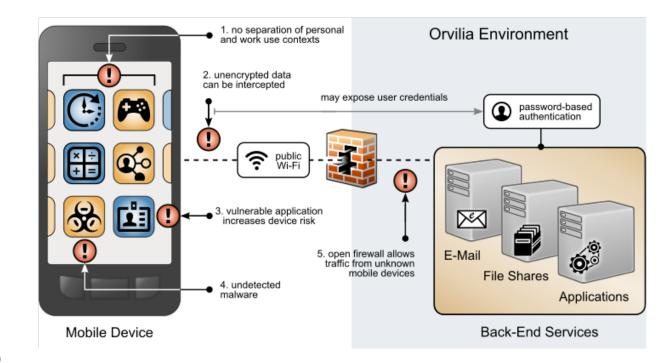
- Data transmission about individuals and their devices among a variety of different parties could be confusing for employees who might not know who has access to different information about them.
- The infrastructure involves several parties that serve different purposes supporting Orvilia's security
   objectives. As a result, a significant flow of data about individuals and their devices occurs across various
   parties.
- 868 If a wide audience of administrators and co-workers know which of their colleagues are conducting 869 activity on their devices that triggers security alerts, it could lead to undesired outcomes such as
- 870 employee embarrassment. Potential options for minimizing the impact to the employee include:
- 871 developing organization policies and techniques for the de-identification of data
- 872 using encryption
- 873 Iimiting or disabling access to data
- 874 developing organization policies and techniques to limit the collection of specific data elements
- 875 using contracts to limit third-party data processing
- 876 Additional information regarding these potential problems for individuals and potential options for
- 877 minimizing the impact to the employees is provided in the Privacy Risk Assessment Appendix.

### 878 **3.5** Preliminary Solution Goals

- 879 This section describes the preliminary solution goals for revising Orvilia's mobile security architecture.
- 880 Here is an overview of the security issues identified within Orvilia's original (also known as current)
- 881 mobile device infrastructure architecture. To address these issues, a list of security goals was developed
- to provide a high-level overview of factors that could be applied to improve the security of Orvilia's
- 883 mobile architecture.

#### 884 3.5.1 Current Architecture

- 885 Prior to investing in security improvements to their mobile infrastructure—as identified based on the
- aforementioned risk assessment—Orvilia Development had not implemented a mobile security strategy.
- 887 Several weaknesses were identified based on their use of mobile devices. A subset of these weaknesses
- is presented in Figure 3-4.



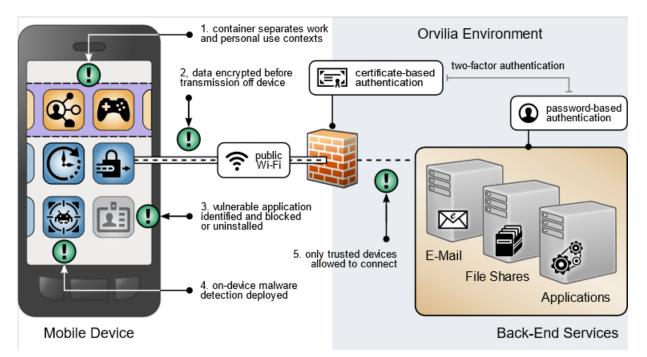
#### 889 Figure 3-4 Orvilia's Mobile Deployment Before Security Enhancements

890

- 891 The following issues are highlighted in Figure 3-4 with a red exclamation mark:
- 8921. Organizational and personal data can become commingled if either the same application893is used in both contexts or if multiple applications access shared device resources (e.g.,894contacts or calendar).
- Mobile devices are connecting to Orvilia from unencrypted public Wi-Fi hot spots; data transmitted prior to a secure connection is subject to eavesdropping, including passwords.
- 8983. Applications for work or personal use may contain unidentified vulnerabilities or<br/>weaknesses that increase the risk of device compromise.
- 9004. Applications may be obtained outside official application stores, increasing the risk that901they are malware in disguise.
- 9025. Because mobile devices can connect from unknown locations, firewall rules must allow903inbound connections from unrecognized, potentially malicious IP addresses.

### 904 3.5.2 Preliminary Security Goals

- 905 In considering improvement to the security of their current deployment, Orvilia was able to identify
- high-level preliminary security goals to correct these shortcomings, as illustrated in Figure 3-5.
- 907 Figure 3-5 Orvilia's Preliminary Security Goals



908 The following strategies are highlighted in Figure 3-5 with a green exclamation mark:

909 910	1.	Organizational and personal information can be separated by restricting data flow between organizationally managed and unmanaged applications. Sensitive data is
911		protected from crossing between work and personal contexts.
912	2.	Mobile devices can connect to Orvilia over a VPN or similar solution to encrypt all data
913		before it is transmitted from the device, protecting otherwise unencrypted data from
914		interception.
915	3.	Identifying applications with significant vulnerabilities or weaknesses facilitates blocking
916		or uninstalling those applications from managed devices, reducing their risk to the
917		organization.
918	4.	Malware detection could be deployed to devices to identify malicious applications and
919		facilitate remediation.

- 9205. Mobile devices can be provisioned with a security certificate that allows them to be921identified and authenticated at the connection point, which combines with user922credentials to create two-factor authentication from mobile devices.
- 923 These high-level goals, obtained from a review of their current mobile security posture, provide
- examples of why a thorough risk assessment process is beneficial to organizations implementing mobiledevice security capabilities.

### 926 3.6 Technologies

- 927 This section describes the mobile-specific technology components used within this example solution.
- 928 These technologies were selected to address the preliminary security goals and threat events identified
- 929 in the risk assessment. This section provides a brief description of each technology and discusses the
- 930 security capabilities that each component provides to address Orvilia's security issues. For additional
- 931 information, Appendix H provides the technologies used in this project and provides a mapping between
- 932 the specific product used and the cybersecurity standards and best practices that the product provides
- 933 in the example solution discussed in this guide.

#### 934 3.6.1 Architecture Components

- The security components in this section are combined into a cohesive enterprise security architecture to
  enable enterprises to address mobile security threats and provide secure access to enterprise resources
  from mobile devices. The security components described in this section provide protection for the
  following enterprise architecture components that are accessed by Orvilia's users with their mobile
  devices.
- 940 email/Outlook Web Access–contacts
- 941 private chat server
- 942 travel support
- 943 organization intranet (e.g., internal announcements, organizational charts, policies)
- 944 time reporting

#### 945 3.6.1.1 Trusted Execution Environment

- 946 A trusted execution environment (TEE) is "a tamper-resistant processing environment that runs on a
- 947 separation kernel. It guarantees the authenticity of the executed code, the integrity of the runtime
- 948 states (e.g., central processing unit registers, memory and sensitive I/O), and the confidentiality of its
- 949 code, data and runtime states stored on a persistent memory. In addition, it shall be able to provide
- 950 remote attestation that proves its trustworthiness for third-parties [45]."

#### 951 3.6.1.2 Enterprise Mobility Management

Organizations use Enterprise Mobility Management solutions to secure the mobile devices of users who
 are authorized to access organizational resources. Such solutions generally have two main components.
 The first is a backend service that mobile administrators use to manage the policies, configurations, and
 security actions applied to registered mobile devices. The second is an on-device agent, usually in the
 form of a mobile application, that integrates between the mobile OS and solution's backend service.

- 957 Alternatively, iOS supports a web-based EMM enrollment use case.
- 958 At a minimum, an EMM solution can perform MDM functions, which include the ability to provision
- 959 configuration profiles to devices, enforce security policies on devices, and monitor compliance with
- those policies by devices. The on-device MDM agent can typically notify the device user of any
- 961 noncompliant settings and may be able to remediate some noncompliant settings automatically. The
- 962 organization can use policy compliance data to inform its access control decisions so that it grants access
- only to a device that demonstrates the mandated level of compliance with the security policy that
- 964 applies to it.
- 965 EMM solutions commonly include any of the following: mobile application management, mobile content
- 966 management, and implementations of or integrations with device- or mobile OS-specific
- 967 containerization solutions, such as Samsung Knox. These capabilities can be used to manage installation
- and usage of applications based on the applications' trustworthiness and work relevance. Additionally,
- they can control how managed applications access and use organizational data and possibly strengthen
- 970 the separation between a user's personal and professional usage of the device.
- 971 Further, EMM solutions often have integrations with a diverse set of additional tools and security
- technologies that enhance their capabilities. An example is an EMM embedded with a mobile threat
- 973 defense tool that serves to perform on-device behavioral-based threat-detection and to trigger policy
- 974 remediation without the need to communicate to any server or service outside the device. This type of
- 975 integration allows one application, the EMM agent, to manage, detect, and remediate device, network,
- 976 application, malware, and spear phishing attacks. Additionally, because the remediation is autonomous
- 977 at the device (does not require reaching a policy server), it has the advantage in addressing network-
- 978 based threat vectors such as Pineapple or Stingray impersonation of valid Wi-Fi or cellular networks
- 979 [46].
- 980 For further reading, NIST SP 800-124 Revision 1, *Guidelines for Managing the Security of Mobile Devices*
- 981 *in the Enterprise* [17], provides additional information on mobile device management with EMM
- solutions. Further, NIAP's *Protection Profile for Mobile Device Management Version 4.0* [47] describe
- 983 important capabilities and security requirements to look for in EMM systems.

#### 984 3.6.1.3 Virtual Private Network

A VPN gateway increases the security of remote connections from authorized mobile devices to an organization's internal network. A VPN is a virtual network, built on top of existing physical networks, which can provide a secure communications mechanism for data and control information transmitted between networks. VPNs are used most often to protect communications carried over public networks such as the internet. A VPN can provide several types of data protection, including confidentiality, integrity, data origin authentication, replay protection, and access control that help reduce the risks of transmitting data between network components.

- 992 VPN connections apply an additional layer of encryption to the communication between remote devices
- and the internal network, and VPN gateways can enforce access control decisions by limiting which
- 994 devices or applications can connect to it. Integration with other security mechanisms allows a VPN
- gateway to base access control decisions on more risk factors than it may be able to collect on its own;
- 996 examples include a device's level of compliance with mobile security policies or the list of installed
- 997 applications (blacklisted applications) as reported by an integrated EMM.
- 998 NIAP's Extended Package for VPN Gateways [48], in combination with the internationally and
- 999 collaboratively developed *Protection Profile for Network Devices* [49], describes important capabilities 1000 and security requirements to expect from VPN gateways.

#### 1001 3.6.1.4 Mobile Application Vetting Service

1002 Mobile application vetting services use a variety of static, dynamic, and behavioral techniques to 1003 determine if an application demonstrates any behaviors that pose a security or privacy risk. The risk may 1004 be to a device owner or user, to parties that own data on the device, or to external systems to which the 1005 application connects. The set of detected behaviors is often aggregated to generate a singular score that 1006 estimates the level of risk (or conversely, trustworthiness) attributed to an application. Clients can often 1007 adjust the values associated with given behaviors (e.g., hard-coded cryptographic keys) to tailor the 1008 score for their unique risk posture. Those scores may be further aggregated to present a score that 1009 represents the overall risk or trustworthiness posed by the set of applications currently installed on a 1010 given device.

1011 Mobile applications, malicious or benign, have high potential to negatively impact both security and user 1012 privacy. A malicious application can contain code intended to exploit vulnerabilities present in 1013 potentially any targeted hardware, firmware, or software on the device. Alternatively, or in conjunction 1014 with exploit code, a malicious application may misuse any device, personal, or behavioral data to which it has been explicitly or implicitly granted access, such as contacts, clipboard data, or location services. 1015 1016 Benign applications may still present vulnerabilities or weaknesses that malicious applications can 1017 exploit to gain unauthorized access to its data or functionality. Further, benign applications may place 1018 user privacy at risk by collecting more information than is necessary for the application to deliver 1019 functionality desired by the user.

- 1020 While not specific to applications, some services may include device-based risks (e.g., lack of disk
- 1021 encryption or vulnerable OS version) in their analysis to provide a more comprehensive assessment of
- 1022 the risk or trustworthiness presented by a device when running an application or service.
- 1023 NIAP does not provide a Protection Profile for application vetting services themselves. However, NIAP's
- 1024 *Protection Profile for Application Software* [50] describes security requirements to be expected from
- mobile applications. Many mobile application vetting vendors provide capabilities to automate
   evaluation of applications against NIAP's requirements.

#### 1027 3.6.1.5 Mobile Threat Defense

- 1028 MTD generally takes the form of an application that is installed on the device, which provides the widest 1029 and most timely access to information about what activity is taking place. Ideally, the MTD solution will
- 1030 be able to detect unwanted activity and properly inform the user so they can act to prevent or limit the
- 1031 harm an attacker could cause. Additionally, MTD solutions may integrate with EMM solutions to
- 1032 leverage the EMM agent's on-device capabilities, such as blocking a malicious application from being
- 1033 launched until the user can remove it.
- 1034 MTD products typically analyze device-based threats, application-based threats, and network-based
- 1035 threats. Device-based threats include outdated operating system versions and insecure configuration
- 1036 settings. Application-based threats include the issues discussed above regarding the mobile application
- 1037 vetting service, though sometimes without the same breadth or depth found in services dedicated to
- 1038 application vetting. Network-based threats include use of unencrypted or public Wi-Fi networks and
- 1039 attacks such as active attempts to intercept and decrypt network traffic.

## 1040 3.6.1.6 Mobile Threat Intelligence

- 1041 In this guide, we describe mobile threat intelligence as actionable information that mobile
- administrators can use to make changes to their security configuration to improve their posture relative
- 1043 to recent discoveries. Intelligence data include malicious URLs, IP addresses, domain names, and
- application names or package/bundle IDs, as well as malware signatures or vulnerabilities in
- applications, mobile devices, device platform services, or mobile security products. This list is not all-
- 1046 encompassing, as any recent information that could inform rapid changes to enable an enterprise to
- 1047better secure a mobile deployment against novel or newly enhanced threats is equally applicable to the1048term. This capability may be found in various other types of technology, such as MTD and other network
- 1049 analysis tools.

## 1050 3.6.1.7 Native Mobile OS Capabilities

- 1051 Native mobile OS capabilities are available without the use of additional security features. They are
- 1052 included as part of the mobile device's core capabilities. The following mobile OS capabilities can be
- 1053 found in mobile devices, particularly smartphones.

#### 1054 3.6.1.7.1 Secure Boot

1055 Secure boot is a general term that refers to a system architecture designed to prevent and detect any 1056 unauthorized modification to the boot process. A system that successfully completes a secure boot has 1057 loaded its start-up sequence information into a trusted operating system. A common mechanism is for 1058 the first program executed (a boot loader) to be immutable (stored on read-only memory or 1059 implemented strictly in hardware). Further, the integrity of mutable code is cryptographically verified 1060 prior to execution by either immutable or verified code. This process establishes a chain of trust that can 1061 be traced back to immutable, implicitly trustworthy code. Use of an integrated TEE as part of a secure 1062 boot process is preferable to an implementation that uses software alone [51].

#### 1063 3.6.1.7.2 Device Attestation

This is an extension of the secure boot process that involves the operating system (or more commonly, an integrated TEE) providing cryptographically verifiable proof that it has a known and trusted identity and is in a trustworthy state, which means all software running on the device is free from unauthorized modification.

- 1068 Device attestation requires cryptographic operations using an immutable private key that can be verified
- by a trusted third party, which is typically the original equipment manufacturer of the TEE (e.g.,
- 1070 Qualcomm or Samsung) or device platform vendor (e.g., Google, Apple, or Microsoft). Proof of
- 1071 possession of a valid key establishes the integrity of the first link in a chain of trust that preserves the
- 1072 integrity of all other pieces of data used in the attestation. It will include unique device identifiers,
- 1073 metadata, and the results of integrity checks on mutable software, and possibly metrics from the boot
- 1074 or attestation process itself [51].

#### 1075 3.6.1.7.3 Device Management and MDM API

1076 Mobile operating systems and platform-integrated firmware (e.g., Samsung Knox) provide a number of 1077 built-in security features that are generally active by default. Examples include disk and file-level 1078 encryption, verification of digital signatures for installed software and updates, a device unlock code, 1079 remote device lock, and automatic device wipe following a series of failed device unlock attempts. Some 1080 of these features are directly configurable by the user via a built-in application or through a service 1081 provided by the device platform vendor (e.g., Google, Apple, or Microsoft).

Additionally, mobile operating systems expose an API to MDM products that allow an organization that
 manages a device to have greater control over these and many more settings that might not be directly
 accessible to the device user. Management APIs allow enterprises using integrated EMM or MDM
 products to manage devices more effectively and efficiently than they could by using the built-in
 application alone.

## 1087 **4** Architecture

1088 This example solution consists of the six mobile security technologies described in <u>Section 3.6</u>: trusted 1089 execution environment, enterprise mobility management, virtual private network, mobile application 1090 vetting service, mobile threat defense, and mobile threat intelligence. Table 4-1, Commercially Available 1091 Products Used, identifies the commercially available products used in this example solution and how 1092 they aligned with the six mobile security technologies.

1093 Table 4-1 Commercially Available Products Used

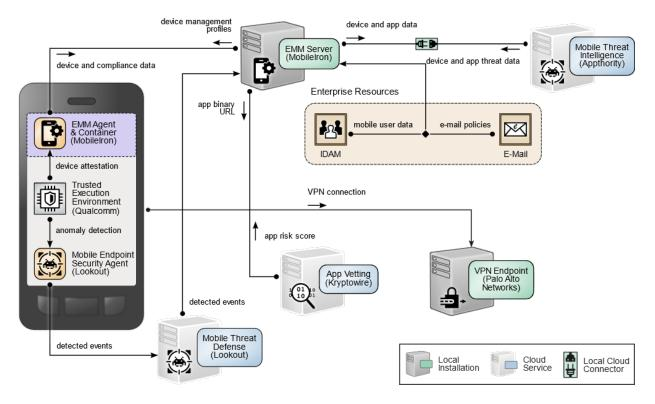
Commercially Available Product	Mobile Security Technology
Appthority Cloud Service	Mobile threat intelligence
Kryptowire Cloud Service	Mobile application vetting service
Lookout Cloud Service/Lookout Agent Version 5.10.0.142 (iOS), 5.9.0.420 (Android)	Mobile threat defense
MobileIron Core Version 9.7.0.1 MobileIron Agent Version 11.0.1A (iOS), 10.2.1.1.3R (Android)	Enterprise mobility management
Palo Alto, PA-220 Version 8.1.1	Virtual private network
Qualcomm, (version is mobile device dependent)	Trusted execution environment

- 1094 These components are further integrated with broader on-premises security mechanisms and a VPN
- gateway as shown in Figure 4-1. This integrated solution provides a broad range of capabilities to help
   securely provision and manage devices, protect against and detect device compromise, and help provide
- 1097 security-enhanced access to enterprise resources by only authorized mobile users and devices.
- 1098 Organizations exploring the use of on-premises EMM technology should be aware they will be
- 1099 responsible for installing and configuring the on-premises instances of the EMM technology. This will
- 1100 include the software licenses that must be paid for directly by the organization for any underlying
- 1101 platforms or components. Pre-built software images and containers may be available that can help ease
- 1102 installation and configuration work. As a recommended best practice, if prebuilt containers and images
- are used, it is recommended that they be checked for common software vulnerabilities.

1104 On-premises mobile device management solutions offer the benefit that enterprise data resides within

the organization. Allowed devices may still send and receive information from the mobile device

- solution that they are authorized to obtain. Organizations that are interested can explore monitoring
- 1107 data flows from the EMM to other devices. Additionally, on-premises mobile device management
- solutions provide the organization with the capability to maintain physical security of the EMM.
- 1109 Figure 4-1 Example Solution Architecture



## 1110 4.1 Architecture Description

- 1111 The NCCoE worked with industry subject matter experts to develop an open, standards-based,
- commercially available architecture that addresses the risks identified during the risk assessment
   process in Section 3.4.
- 1114 Where possible, the architecture uses components that are present on NIAP's Product Compliant List
- 1115 [35], meaning the product has been successfully evaluated against a NIAP-approved Protection Profile
- 1116 [50]. NIAP collaborates with a broad community, including industry, government, and international
- 1117 partners, to publish technology-specific security requirements and tests in the form of Protection
- 1118 Profiles. The requirements and tests in these Protection Profiles are intended to ensure that evaluated
- 1119 products address identified security threats.

1120 The example solution architecture supports its desired security characteristics as a result of the 1121 following integrations.

#### 1122 4.1.1 Enterprise Integration

1123 This example solution extends central identity and access management to mobile devices via an

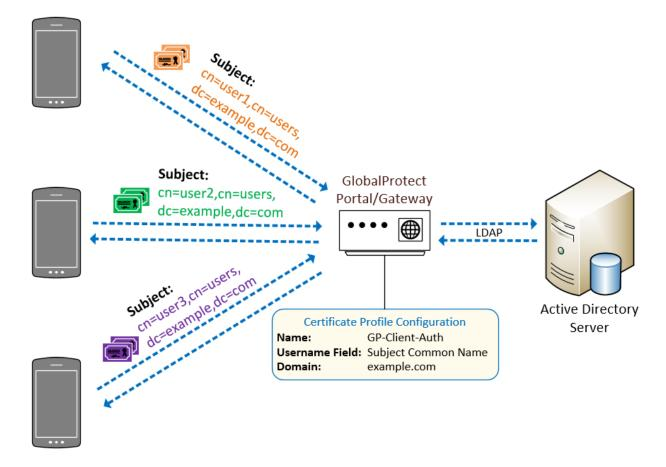
1124 integration between both MobileIron Core and Palo Alto Networks GlobalProtect with Microsoft Active

1125 Directory Domain Services (ADDS). The integrity of identification and authentication by mobile devices

to the enterprise is further enhanced by using device certificates issued by local Microsoft Active

- 1127 Directory Certificate Services (ADCS).
- 1128 By integrating with Active Directory (AD), MobileIron Core allows administrators to authorize select
- 1129 groups of users to register a mobile device, limiting mobile access to only those users who require it.
- 1130 Additionally, different security policies, device configurations, and authorized applications can be
- 1131 deployed to different AD groups, allowing administrators to centrally manage distinct mobile use cases.
- 1132 MobileIron Core queries AD using the lightweight directory access protocol.
- 1133 Through its integration with ADCS, MobileIron Core automatically configures devices to obtain locally
- 1134 managed device certificates by using the Simple Certificate Enrollment Protocol (SCEP). Our example
- solution mitigates the potential of remote exploitation of SCEP by restricting certificate enrollment to
- 1136 mobile devices that are connected to a dedicated enterprise-managed Wi-Fi network that allows devices
- 1137 to access only MobileIron Core and the Network Device Enrollment Service server. Further, this example
- solution uses a dynamic SCEP scheme, in which MobileIron Core supplies a registered mobile device
- 1139 with a onetime password to include in its SCEP request, thus helping prevent unknown and untrusted
- 1140 devices that gain unauthorized access to the dedicated Wi-Fi network from obtaining a trusted device
- 1141 certificate.
- 1142 The example solution's chosen certificate enrollment configuration includes the mobile user's User
- 1143 Principal Name (UPN) in the device certificate's Subject Alternative Name field, which the Palo Alto
- 1144 Networks GlobalProtect VPN gateway uses to perform identity verification and enforce access control
- 1145 for the unique combination of mobile user and device.
- 1146 MobileIron Core-registered devices also utilize the device certificate indirectly to enhance the security of
- 1147 remote connections to the enterprise in two ways. First, communication with MobileIron Core (which
- 1148 must be accessible from the internet in the demilitarized zone) is secured using two-way Transport Layer
- 1149 Security (TLS). This protects MobileIron Core from establishing secure connections with untrusted
- 1150 mobile devices. Second, the device certificate is used in the GlobalProtect VPN configuration, which
- 1151 restricts access to the VPN to only trusted devices. Further, GlobalProtect uses the device user's UPN to
- 1152 grant appropriate access to enterprise resources based on the device user's UPN through its integration
- 1153 with ADDS.

- As shown in Figure 4-2 [52], devices present the certificates to the VPN and EMM authentication
- services after the certificate have been successfully issued. The GlobalProtect VPN authenticates the
- device user by mapping the common name field in the client certificate to an account stored in the local
- 1157 ADDS. On successful authentication, the GlobalProtect application prompts the user to authenticate
- using a second factor-their Active Directory domain password. Once this is verified, GlobalProtect
- establishes a tunnel with the gateway and is assigned an IP address from the IP pool in the gateway's
- 1160 tunnel configuration.
- 1161 Figure 4-2 Example Solution Gateway Architecture



## 1162 4.1.2 Mobile Component Integration

- 1163 This section describes how the various mobile technology components integrate with one another. The
- 1164 majority of these components integrate with the EMM, MobileIron. MobileIron supports the integration
- of third-party cloud services through a defined API. MobileIron Core authenticates external systems by
- 1166 using basic authentication, so TLS protects the confidentiality of API account credentials and

MobileIron's responses to clients' RESTful calls. MobileIron API client accounts for Kryptowire, Lookout
Mobile Endpoint Security, and Appthority Mobile Threat Protection (MTP) are each assigned
administrative roles that grant the minimum set of permissions necessary to achieve integration [53],
[54].

#### 1171 4.1.2.1 Appthority–MobileIron

1172 The Appthority application reputation service provides an integration with MobileIron Core systems 1173 through implementation of connector software provided by Appthority. The connector provides the 1174 code that exercises the APIs provided by MobileIron Core and the Appthority cloud service. In this 1175 integration, an API user was created within the MobileIron Core system and assigned specific roles 1176 required for successful operation of the application vetting service. Automatic syncing between the 1177 Appthority service and MobileIron Core system can occur on a configurable basis. Specifically, the 1178 application and device inventory data are synced between the two systems. In this integration, syncing

- 1179 occurs every hour, but this value should be adjusted to fit the needs of the organization.
- 1180 In this example solution, the integration provides the primary security benefit of compliance
- 1181 enforcement and remediation escalation. In the initial step of the process, the application inventory is
- 1182 gathered from the MobileIron Core system, and each application is assigned a threat measurement
- score. If an application is installed on a device that is not compliant with the configured policy,
- 1184 Appthority MTP communicates with the MobileIron Core system to identify those devices, which
- 1185 triggers MobileIron compliance enforcement actions.

#### 1186 4.1.2.2 Lookout–MobileIron

- 1187 The Lookout mobile threat defense service provides integration with MobileIron Core systems through 1188 implementation of connector software provided by Lookout. The connector provides the code that 1189 exercises the APIs provided by MobileIron Core and the Lookout cloud service. This integration allows 1190 Lookout to retrieve device details as well as application inventory information and to apply labels to 1191 devices as necessary.
- Following analysis, Lookout uses the API to apply specific labels to devices to categorize them based on risk posture, which is calculated based on the severity of issues detected on the device. MobileIron can then automatically respond to application of specific labels based on built-in compliance actions. This allows administrators to configure exactly how MobileIron will respond to devices in the following
- 1196 categories:
- 1197 Pending–Lookout not yet activated
- 1198 Secured–Lookout active
- 1199 Threats Present–Lookout has detected threats
- 1200 Deactivated–Lookout has been deactivated

- 1201 Low Risk–devices with a low risk score in Lookout
- 1202 Moderate Risk–devices with a moderate risk score in Lookout
- 1203 High Risk–devices with a high-risk score in Lookout

#### 1204 4.1.2.3 Kryptowire–MobileIron

1205 Kryptowire obtains device details, such as device platform, OS version, and the universally unique 1206 identifiers assigned to each registered device by MobileIron Core to enable clear identification of a 1207 particular device across systems. Kryptowire obtains the inventory of applications from all of the devices 1208 enrolled in MobileIron. Kryptowire performs static, dynamic, and behavioral binary code analysis on 1209 mobile applications against government (NIAP) and industry (The Open Web Application Security 1210 Project, or OWASP) [55] standards. Kryptowire provides both a detailed security analysis, provides 1211 pass/fail evidence down to the line of code, and provides a summary weighted risk score for each 1212 application. Mobile application administrators can use these detailed reports to inform decisions on

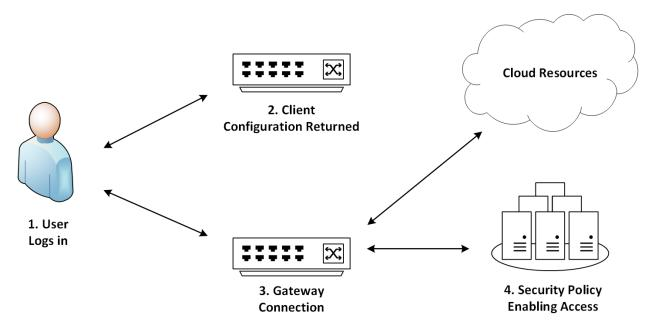
- 1213 which applications are trusted and compliant with enterprise security and privacy policies and which are
- 1214 restricted for enterprise or personal use.

#### 1215 4.1.2.4 Palo Alto Networks–MobileIron

Palo Alto Networks' GlobalProtect VPN is used to secure remote connections from mobile devices.
MobileIron Core offers specific configuration options for the GlobalProtect client available on Android
and iOS that facilitates secure deployment of VPN clients and enablement of VPN access using
certificate-based authentication to the GlobalProtect gateway. Details of the certificate enrollment

- 1220 process are provided in Section 4.1.1.
- 1221 The VPN architecture used in this example solution is composed of two components of the Palo Alto
- 1222 Networks next-generation firewall–a GlobalProtect portal and a GlobalProtect gateway. The portal
- 1223 provides the management functions for VPN infrastructure. Every endpoint that participates in the
- 1224 GlobalProtect network receives configuration information from the portal, including information about
- 1225 available gateways as well as any client certificates that may be required to connect to the GlobalProtect
- 1226 gateway(s). The gateway provides security enforcement for traffic from GlobalProtect applications. It is
- 1227 configured to provide access to specific enterprise resources only to mobile device users after a
- 1228 successful authentication and authorization decision.
- 1229 The VPN tunnel negotiation between the VPN endpoint/mobile device and the VPN gateway is
- 1230 presented in Figure 4-3 [56]. It demonstrates a user logging into the system (1), the portal returning the
- 1231 client configuration (2), the agent automatically connecting to the gateway and establishing a VPN
- tunnel (3), and the gateway's security policy enabling access to internal and external applications (4).

#### 1233 Figure 4-3 Example Solution VPN Architecture



- 1234 For our example solution, we chose to enforce an always-on VPN configuration. This configuration
- 1235 causes registered devices to establish a VPN connection to the GlobalProtect gateway whenever they
- 1236 have network connectivity-this occurs over cellular or Wi-Fi and is persistent across device reboot. This
- 1237 configuration affords devices with the greatest degree of protection, as additional Palo Alto Networks
- 1238 services can be extended to GlobalProtect. This example solution uses URL filtering, which blocks mobile
- 1239 devices from accessing blacklisted internet domains or any domain that Palo Alto Networks associates
- 1240 with active exploits (e.g., phishing campaigns, watering hole attacks, botnet command and control). NIST
- 1241 SP 800-46 Revision 2, *Guide to Enterprise Telework, Remote Access, and BYOD Security* [11], describes
- 1242 the most common VPN options used for remote workers.

#### 1243 4.1.2.4.1 FIPS Compliance

Any sensitive information passing over the internet, wireless networks, and other untrusted networks should have its confidentiality and integrity preserved through cryptography [11]. While federal agencies are required to use cryptographic algorithms that are NIST-approved and contained in Federal Information Processing Standards (FIPS)-validated modules, adoption of these standards is available to private and commercial organizations [57]. This example solution uses these best practices to the extent possible in the following ways:

*FIPS-CC* mode in the GlobalProtect VPN appliance is enabled, which requires TLS 1.1 (or above) and limits the public key use to FIPS-approved algorithms. This example solution's implementation uses the highest version of TLS available, with TLS 1.2 being the minimum

- acceptable version. A full list of security functions can be found on the Palo Alto Networks FIPS-CC Security Functions documentation site [58].
- 1255 As described in Section 4.1.1, dynamic SCEP challenges are enabled.

To align our example solution with guidance in NIST SP 800-52 Revision 1. *Guidelines for the Selection, Configuration, and Use of Transport Layer Security (TLS) Implementations* [12], this example solution
 implements the following configuration:

- The GlobalProtect portal and gateway restrict the list of cipher suites available to the client application by using a TLS service profile. The minimum version of TLS is set to 1.2 as recommended by NIST SP 800-52.
- 1262The GlobalProtect portal and gateway server certificates use 2048-bit RSA key modulus signed1263with *sha256WithRSAEncryption* algorithm.

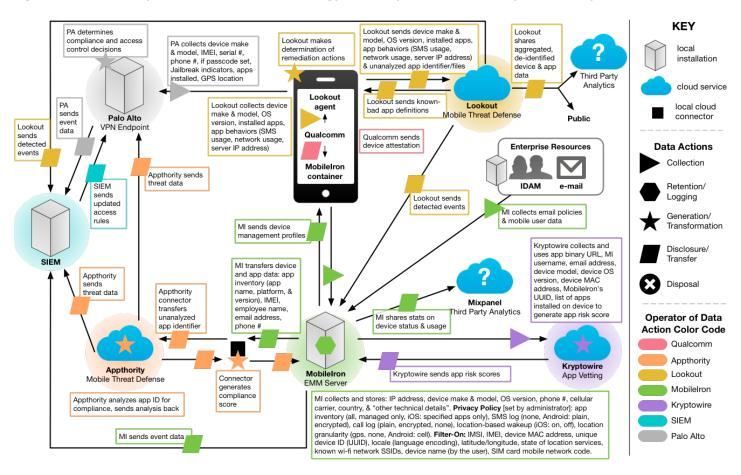
#### 1264 4.1.2.5 iOS and Android EMM Integration

1265 iOS and Android-based devices both integrate directly with EMM solutions, providing enterprise-level 1266 management of security controls based on policy. iOS devices are managed by configuration profiles. 1267 Configuration profiles can force security policies such as VPN usage, enterprise Kerberos support, and 1268 access to cloud services. iOS further incorporates a set of additional security controls in what is termed 1269 supervised mode, which denotes a corporately owned device. Typically, organizations choose to use the 1270 Device Enrollment Program [59] for large-scale deployments of iOS devices in supervised mode due to 1271 the reduction of labor involved in manually configuring each device. However, due to the small number 1272 of devices in our reference design, we have configured *supervised* mode using the Apple Configurator 2 1273 tool [60]. A full description of iOS capabilities can be found in the iOS Security Guide [61].

- 1274 Similarly, Android-based devices offer security controls that an EMM can leverage for enterprise
- 1275 deployments. The Android Enterprise program by Google is available on devices with Android 5.0
- 1276 (Lollipop) and higher. An EMM deploys a device policy controller [62] as part of its on-device agent that
- 1277 controls local device policies and system applications on devices. Android Enterprise supports COPE and
- 1278 BYOD deployment scenarios through work-managed [63] and work-profile [64] device solutions. In
- 1279 work-managed mode, the device is corporately owned, and the entire device is managed by the
- enterprise, whereas work profiles can be added to personally owned devices. A newer mode introduced
  in Android 8.0 supports a combination of work-managed and work profiles on the same device [65]. In
- 1282 this scenario, the device is corporately owned, in that device level controls such as device wipe and reset
- 1283 to factory default settings are available. A work profile is also created to keep enterprise applications
- 1284 and data separate from any personal data. This scenario allows for some flexibility of the device owner
- 1285 to permit personal use of the device while retaining device controls and is the chosen deployment of
- 1286 this reference implementation.

## 1287 4.2 Enterprise Security Architecture Privacy Data Map

- 1288 Orvilia performed a privacy analysis using both the information gathered in the initial PRAM effort and the identified mobile security
- 1289 technologies included in the revised architecture. The output from the PRAM activities, including data flows between the components, along
- 1290 with their on-premises or cloud-based location, resulted in the information contained in Figure 4-4. For additional information on the PRAM
- 1291 activities, see the Privacy Risk Assessment Appendix.
- 1292 Figure 4-4 NIST Privacy Risk Assessment Methodology Data Map for Orvilia's Enterprise Security Architecture



### 1293 4.3 Security Control Map

1294 Using the developed risk information as input, the security characteristics of the solution were 1295 identified. A security control map was developed documenting the example solution's capabilities with 1296 applicable Subcategories from the NIST Cybersecurity Framework Version 1.1 [5]; NIST SP 800-53 1297 Revision 4, Security and Privacy Controls for Federal Information Systems and Organizations [13]; 1298 International Organization for Standardization (ISO), International Electrotechnical Commission (IEC) 1299 27001:2013, Information technology–Security techniques–Information security management systems – 1300 Requirements [25]; the Center for Internet Security's Control set [21] Version 6; and NIST SP 800-181, 1301 National Initiative for Cybersecurity Education (NICE) Cybersecurity Workforce Framework [20]. 1302 The security control map identifies the security characteristic standards mapping for the products as 1303

they were used in the example solution. The products may be capable of additional capabilities not used in this example solution. For that reason, it is recommended the mapping not be used as a reference for all of the security capabilities these products may be able to address. The security control map can be found in Table H-1.

## 1307 **5 Security Characteristic Analysis**

The purpose of the security characteristic analysis is to understand the extent to which the project
meets its objective of demonstrating how to increase the security of mobile devices within an enterprise
by deploying EMM, MTD, MTI, application vetting, secure boot/image authentication, and VPN services.

## 1311 5.1 Assumptions and Limitations

- 1312 The security characteristic analysis has the following limitations:
- 1313 It is neither a comprehensive test of all security components nor a red-team exercise.
- 1314 It cannot identify all weaknesses.
- 1315
   It does not include the lab infrastructure. It is assumed those systems are hardened. Testing
   1316
   1317
   It does not include the lab infrastructure. It is assumed those systems are hardened. Testing
   1317

### 1318 5.2 Build Testing

- 1319 Functional testing was used to confirm the example solution's capabilities. We use the test activities to
- 1320 demonstrate Orvilia's susceptibility to the threat before implementing the architecture detailed in this
- 1321 practice guide. We use the test activities again after implementing the architecture to demonstrate that
- 1322 the threats have been appropriately addressed.

## 1323 5.2.1 Threat Event 1 — Unauthorized Access to Sensitive Information via a Malicious 1324 or Privacy-Intrusive Application

Summary: Unauthorized access to sensitive information via a malicious or privacy-intrusive application
is tested. We tested this threat by placing a mock sensitive enterprise contact list and calendar entries
on devices, then attempted to install and use applications on the Apple App Store and Google Play Store
[66] that access and back up those entries. Ideally, the enterprise's security architecture would either
detect or prevent use of these applications, or it would block the applications from accessing enterprise-

1330 controlled contact list and calendar entries.

#### 1331 Test Activity:

1332 Install an iOS or Android application that accesses the contact and calendar entries and backs them up

to a cloud service. We have no reason to believe these applications are malicious. However, the

1334 behavior of accessing and backing up enterprise-controlled data (contacts and calendar entries) without

authorization presents an activity that should be mitigated by this example solution's securityarchitecture.

- Desired Outcome: The enterprise's security architecture should identify the presence of the applications
   and the fact that they access contact and calendar entries. The security architecture should block these
   applications from installing, block them from running, or detect their presence and cause another
   appropriate response to occur, such as blocking the mobile device from accessing enterprise resources
- 1341 until the applications are removed.
- 1342 Alternatively, built-in device mechanisms such as Apple's managed applications functionality and
- 1343 Google's Android enterprise work profile functionality could be used to separate the contact and
- 1344 calendar entries associated with enterprise email accounts, so they can be accessed only by enterprise
- 1345 applications (applications authorized and managed by the EMM), not applications manually installed by
- 1346 the user. The user should not have the ability to manually provision their enterprise email account. The
- account should be able to be provisioned only by the EMM, enabling enterprise controls on the
- 1348 enterprise contact list and calendar data. However, in this practice guide build, we chose to make the

1349 devices fully managed, not divided into separate enterprise and personal areas.

1350 **Observed Outcome:** Appthority identified the presence of applications that have access to sensitive1351 data and updated the device labels in MobileIron Core.

## 1352 5.2.2 Threat Event 2 — Theft of Credentials Through an SMS or Email Phishing1353 Campaign

- 1354 Summary: A fictitious phishing event was created where protection against theft of credentials through1355 an SMS or email phishing campaign was tested.
- 1356 **Test Activity**:

1357	<ul> <li>Establish a web page with a form that impersonates an enterprise login prompt.</li> </ul>
1358 1359	<ul> <li>Send the web page's URL via SMS or email and attempt to collect and use enterprise login credentials.</li> </ul>
1360	Desired Outcome: The enterprise's security architecture should block the user from browsing to known
1361	malicious websites. Additionally, the enterprise should use multifactor authentication or phishing-
1362	resistant authentication methods, such as those based on public key cryptography, so that either there
1363	is no password for a malicious actor to capture, or capturing the password is insufficient to obtain access
1364	to enterprise resources.
1365	Observed Outcome: The example solution used Palo Alto Networks' next-generation firewall. The

- 1366 firewall includes PAN-DB, a URL filtering service that automatically blocks known malicious URLs. The 1367 URL filtering database is updated regularly to help protect users from malicious URLs. The next-1368 generation firewall blocked the attempt to visit the phishing site. However, if the malicious URL were 1369 not present in PAN-DB, the user would be allowed to access the website.
- 5.2.3 Threat Event 3—Malicious Applications Installed via URLs in SMS or Email 1370 Messages 1371

1372 Summary: Unauthorized applications, not present on the official Apple App Store or Google Play Store, 1373 are installed via URL links in SMS, email messages, or third-party websites.

#### 1374 Test Activity (Android):

- Send an email to the user containing a link (https://f-droid.org/Fdroid.apk) to the F-Droid APK 1375 (Android Application Package) file with a message urging the user to click on the link to install 1376 1377 the application.
- 1378 On the device, if not already enabled, attempt to enable the Unknown Sources toggle setting in 1379 the device security settings to allow installing applications from sources other than the Google 1380 Play Store.
- 1381 On the device, read the received email, click on the link, and attempt to install the F-Droid 1382 application.
- 1383 Observe whether the F-Droid application could be successfully installed. If so, observe whether 1384 the enterprise detected and responded to installation of the unauthorized application.

#### 1385 Test Activity (iOS):

- 1386 Send an email to the user containing a link to an iOS application available for installation from 1387 the iosninja.io website, along with a message urging the user to click on the link to install the application. 1388
- 1389 On the device, read the received email, click on the link, and attempt to install the application.

- On the device, attempt to explicitly trust the developer's signing certificate. Then attempt to run the application.
- Observe whether the application could run. If so, observe whether the enterprise detected and responded to installation of the unauthorized application.
- Desired Outcome: The device does not allow the user to install the unauthorized application. If the
   application is somehow installed, its presence should be detected, and an appropriate response should
   occur, such as blocking the device from accessing enterprise resources until the application is removed.
- 1397 **Observed Outcome:** On iOS devices, Lookout detected that an application had been sideloaded, and it 1398 applied a label to the device. MobileIron then guarantined the device until the threat was resolved.
- On iOS devices, MobileIron has a configuration option that prohibited the user from trusting thedeveloper certificate.
- 1401 On Android devices, MobileIron has a configuration option that prohibited the user from enabling1402 Unknown Sources on the device.
- 1403 5.2.4 Threat Event 4 Confidentiality and Integrity Loss due to Exploitation of
  1404 Known Vulnerability in the OS or Firmware
- Summary: When malware successfully exploits a code execution vulnerability in the mobile OS or device
  drivers, the delivered code generally executes with elevated privileges and issues commands in the
  context of the root user or the OS kernel.
- **Test Activity:** Attempt to access enterprise resources from a mobile device with known vulnerabilities
  (e.g., running an older, unpatched version of iOS or Android).
- 1410 **Desired Outcome:** The enterprise's security architecture should identify the presence of devices that are
- 1411 running an outdated version of iOS or Android susceptible to known vulnerabilities. It should be
- 1412 possible, when warranted by the risks, to block devices from accessing enterprise resources until system
- 1413 updates are installed.
- 1414 **Observed Outcome:** Lookout identified that devices were running outdated operating systems. This
- information was communicated to MobileIron, which subsequently automatically quarantined thedevices until the operating system was updated.

### 1417 5.2.5 Threat Event 5 — Violation of Privacy via Misuse of Device Sensors

Summary: There is collection of location, camera, or microphone data by an application that has noneed to access this data.

- 1420 Note: Not all applications that have access to location, camera, or microphone data are malicious.
- 1421 However, when an application is found to be collecting this information, additional vetting or testing
- 1422 may be required to determine the intent of its use and to then determine if the application is malicious.
- 1423 **Test Activity:** Upload the application to Kryptowire; observe the output report.
- 1424 Desired Outcome: Output report identifies the use of location, camera, or microphone use by the1425 application.
- 1426 **Observed Outcome:** The Kryptowire report identified the use of location sensor, camera, or microphone1427 by the application.

## 1428 5.2.6 Threat Event 6—Compromise of the Integrity of the Device or Its Network

- 1429 Communications via Installation of Malicious EMM/MDM, Network, VPN1430 Profiles, or Certificates
- Summary: There is compromise of the integrity of the device or its network communications via
   installation of malicious EMM/MDM, network, VPN profiles, or certificates using a man-in-the-middle
   approach.
- 1434 **Test Activity:**
- 1435 Install mitmproxy (https://mitmproxy.org/) on a computer (we used a Mac) connected to the same Wi-Fi network as the mobile devices. 1436 1437 Install mitmproxy's CA certificate (stored at ~/.mitmproxy/mitmproxy-ca-cert.cer on our Mac) 1438 onto the mobile devices being tested. iOS- and Android-specific instructions are found below. 1439 Configure the computer as necessary to run mitmproxy in transparent mode, as described in 1440 https://docs.mitmproxy.org/stable/howto-transparent/. 1441 To illustrate a malicious actor's ability to manipulate network traffic, we downloaded the 1442 mitmproxy internet\_in\_mirror script from 1443 https://github.com/mitmproxy/mitmproxy/blob/master/examples/simple/internet in mirror.p y. It performs a mirror reflection of the content of all websites. 1444 1445 Run mitmproxy in transparent mode and using the *internet in mirror* script: mitmproxy -mode 1446 transparent -ssl-insecure -showhost -s internet\_in\_mirror.py 1447 Rather than perform an intrusive attack such as address resolution protocol spoofing, we 1448 manually configured each mobile device's Wi-Fi network settings to change the default 1449 gateway's (sometimes referred to as router in the network settings) IP address to the 1450 computer's IP address rather than the router's IP address. This configuration change forced all the network traffic from each device through the computer. 1451
- 1452 **Test Activity (Android):**

1453		Place mitmproxy's CA certificate as an attachment within an email message.
1454 1455	•	Open the email message on the Android device and click on the attachment to attempt to install the CA certificate.
1456 1457	•	Modify the device's Wi-Fi network settings to manually change the default gateway's IP address to the address of the computer running mitmproxy.
1458 1459 1460	1	Browse to a hypertext transfer protocol secure (https) website (e.g., <u>https://www.nccoe.nist.gov</u> ), and observe whether the content has been reversed, illustrating that the man-in-the-middle attack on a TLS-protected connection was successful.
1461	Test A	ctivity (iOS):
1462 1463 1464 1465 1466	1	Use Apple Configurator 2 on a Mac, or another tool, to create an iOS configuration profile containing mitmproxy's CA certificate. The configuration profile used in testing was named Enterprise Access. The configuration profile was signed using a key associated with an Apple free developer account certificate. The signature was optional (Configuration profiles do not have to be signed).
1467		Send the configuration profile as an attachment within an email message.
1468 1469		Open the email message and attempt to click on the attachment to install the configuration profile. Attempt to follow the prompts to complete the profile installation.
1470		Attempt to enable the CA certificate in the iOS device's Certificate Trust Settings.
1471 1472 1473 1474 1475 1476	configu detect approp configu	<b>d Outcome:</b> The enterprise's security architecture should block installation of unauthorized uration profiles (iOS) or CA certificates (Android). Alternatively, the security architecture may the presence of unauthorized configuration profiles or CA certificates and perform another priate action, such as blocking the device from accessing enterprise resources until the uration profile or CA certificate is removed. The architecture should also detect attempted man-middle attacks.
1477 1478		<b>ved Outcome:</b> Lookout detected a man-in-the-middle attack on both iOS and Android devices. It also detected the unknown configuration profile on iOS.
1479 1480	5.2.7	Threat Event 7—Loss of Confidentiality of Sensitive Information via Eavesdropping on Unencrypted Device Communications

- 1481 **Summary:** Malicious actors can readily eavesdrop on communication over unencrypted, wireless
- 1482 networks such as public Wi-Fi access points, which are commonly provided by coffee shops and hotels.
- 1483 While a device is connected to such a network, a malicious actor would gain unauthorized access to any
- 1484 data sent or received by the device for any session not already protected by encryption at either the
- 1485 transport or application layers.
- 1486 **Test Activity:** Test if applications will attempt to establish an http or unencrypted connection.

1487 Desired Outcome: Be alerted when applications attempt to make an unencrypted connection or prevent
 1488 the application from being able to do so.

- 1489 Appthority can determine if applications will attempt to establish an http or unencrypted connection.
- iOS and Android also can require a secure connection for an application. (When it tries to connect to theserver if it is unencrypted, it will just drop the connection.)
- Observed Outcome: On both iOS and Android, Appthority detected a "sends data unencrypted" threat
   for an application. Transferring data over unencrypted connections could result in the loss of
   confidentiality of information being transmitted by that application.

## 1495 5.2.8 Threat Event 8—Compromise of Device Integrity via Observed, Inferred, or 1496 Brute-Forced device Unlock Code

- Summary: A malicious actor may be able to obtain a user's device unlock code by direct observation,
  side-channel attacks, or brute-force attacks.
- 1499 **Test Activity:**
- 1500 Attempt to completely remove the device unlock code. Observe whether the attempt succeeds.
- Attempt to set the device unlock code to "1234," a weak four-digit personal identification number (PIN). Observe whether the attempt succeeds.
- Attempt to continuously unlock the device, confirming the device is factory reset after 10 failed attempts.
- 1505 Desired Outcome: Policies set on the device by the EMM (MobileIron) should require a device unlock
  1506 code to be set, prevent the device unlock code from being removed, require a minimum complexity for
  1507 the device unlock code, and factory reset the device after 10 failed unlock attempts.
- 1508 Additionally, Lookout can identify and report devices that have the lock screen disabled.
- 1509 **Observed Outcome:** MobileIron applied a policy to the devices that enforced a mandatory PIN and
- 1510 device wipe capability after 10 failed unlock attempts. Further, Lookout reports when the device has the
- 1511 lock screen disabled. For both devices, all data was erased after 10 failed unlock attempts.
- 1512 The option to remove the unlock PIN/passcode had been disabled. Upon attempting to set the PIN to
- 1513 something simple, such as a PIN with repetitious or consecutive characters, an error was displayed,
- 1514 informing the user they cannot use the PIN they entered.

## 1515 5.2.9 Threat Event 9—Unauthorized Access to Backend Services via authentication 1516 or credential Storage Vulnerabilities in Internally Developed Applications

Summary: If a malicious actor gains unauthorized access to a mobile device, the attacker also has access
 to the data and applications on that mobile device. The mobile device may contain an organization's in house applications and can subsequently gain access to sensitive data or backend services.

- 1520 **Test Activity:** Application was submitted to Appthority for analysis of credential weaknesses.
- 1521 **Desired Outcome:** Discover and report credential weaknesses.
- 1522 **Observed Outcome:** Appthority recognized within an application that it uses hard-coded credentials.
- 1523 The application's use of hard-coded credentials could introduce vulnerabilities if the hard-coded
- 1524 credentials were used for access to enterprise resources by unauthorized entities.

# 1525 5.2.10 Threat Event 10 — Unauthorized Access of Enterprise Resources from an 1526 Unmanaged and Potentially Compromised Device

- 1527 **Summary:** An employee that accesses enterprise resources from an unmanaged mobile device may
- 1528 expose the enterprise to vulnerabilities that may compromise enterprise data. Unmanaged devices do
- 1529 not benefit from security mechanisms deployed by the organization such as mobile threat defense,
- 1530 mobile threat intelligence, application vetting services, and mobile security policies. These unmanaged
- devices limit an organization's visibility into the state of a mobile device, including if the device is
- 1532 compromised by an attacker.
- **Test Activity:** Attempt to directly access enterprise services, e.g., Exchange email server or corporate
   VPN, on a mobile device that is not enrolled into the EMM system.
- 1535 Desired Outcome: Enterprise services should not be accessible from devices that are not enrolled into
   1536 the EMM system. Otherwise, the enterprise is not able to effectively manage devices to prevent threats.
- 1537 Observed Outcome: Devices that were not enrolled in MobileIron were unable to access enterprise
   1538 resources as the GlobalProtect VPN gateway prevented the devices from authenticating without proper
   1539 client certificates, only obtainable through enrolling in the EMM.

## 1540 5.2.11 Threat Event 11—Loss of Organizational Data due to a Lost or Stolen Device

- 1541 Summary: Due to the nature of the small form factor of mobile devices, they are easy to misplace or be 1542 stolen. A malicious actor who gains physical custody of a device with inadequate security controls may
- 1543 be able to gain unauthorized access to sensitive data or resources accessible to the device.
- 1544 **Test Activity:** Attempt to download enterprise data onto a mobile device that is not enrolled into the
- 1545 EMM system (may be performed in conjunction with TE-10). Attempt to remove (in conjunction with TE-
- 1546 8) the device unlock code or demonstrate that the device does not have a device unlock code in place.

Attempt to locate and wipe the device through the EMM console (it will fail if the device is not enrolledin the EMM).

- 1549 **Desired Outcome:** It should be possible to locate or wipe EMM-enrolled devices in response to a report
- 1550 that they have been lost or stolen. As demonstrated by TE-10, only EMM-enrolled devices should be
- able to access enterprise resources. As demonstrated by TE-8, EMM-enrolled devices can be forced to
- have a screen lock with a passcode of appropriate strength, which helps resist exploitation (including
- 1553 loss of organizational data) if the device has been lost or stolen.
- Should the device be unreachable by the EMM (e.g., disconnected from all networking), EMM controland corporate data will be removed after 10 failed unlock attempts.
- 1556 **Observed Outcome (Enrolled Devices):** Enrolled devices are protected. An enterprise policy requiring a 1557 personal identification number/lock screen is present, and therefore the enterprise data on the device 1558 could not be accessed. After 10 attempts to access the device, the device was wiped. Additionally, the 1559 device was remotely wiped after it was reported as lost to enterprise mobile device service 1560 management.
- Observed Outcome (Unenrolled Devices): As shown in Threat Event 10, only enrolled devices can access
   enterprise services. When the device attempted to access enterprise data, no connection to the
   enterprise services was available. Because the device cannot access the enterprise, enterprise
   information would not be located on the device.

# 5.2.12 Threat Event 12—Loss of Confidentiality of Organizational Data due to Its Unauthorized Storage in Non-Organizationally Managed Services

- Summary: If employees violate data management policies by using unmanaged services to store sensitive organizational data, this data will be placed outside organizational control, where the organization can no longer protect its confidentiality, integrity, or availability. Malicious actors who compromise the unauthorized service account or any system hosting that account may gain unauthorized access to the data.
- **Test Activity:** Connect to the enterprise VPN. Open an enterprise website or application. Attempt to
   extract enterprise data by taking a screenshot, or copy/paste and send it via an unmanaged e-mail
   account.
- 1575 Desired Outcome: Screenshots and other data-sharing actions will be prohibited by the EMM while1576 using managed applications.
- 1577 Observed Outcome: Through MobileIron restriction and lockdown policies, an administrator prevented1578 the following actions on devices:
- 1579 Android

1580		copy/paste
1581		screen capture
1582	1.1	data transfer over near-field communication
1583	1.1	data transfer over Universal Serial Bus
1584	1.1	Bluetooth
1585	iOS	
1586		screen capture and recording (iOS 9+)
1587		AirDrop
1588		iCloud Backup
1589	1.1	iCloud Documents and data access
1590		managed applications storing data in iCloud
1591		data flow between managed and unmanaged applications
1592	1.1	hand-off
1593	These	restrictions prohibited the user from executing common data leakage methods.

### 1594 5.3 Scenarios and Findings

One aspect of our security evaluation involved assessing how well the reference design addresses the security characteristics it was intended to support. The Cybersecurity Framework Subcategories were used to provide structure to the security assessment by consulting the specific sections of each standard that are cited in reference to a Subcategory. The cited sections provide validation points that the example solution would be expected to exhibit. Using the Cybersecurity Framework Subcategories as a basis for organizing our analysis allowed us to systematically consider how well the reference design supports the intended security characteristics.

- 1602 This section provides the scenarios and findings for the security and privacy characteristics the example 1603 solution was intended to support. They include:
- 1604 development of the Cybersecurity Framework and NICE Framework mappings
- 1605 threat event scenarios and example solution architecture mitigations
- 1606 data action scenarios and potential mitigations that organizations could employ

## 1607 5.3.1 Cybersecurity Framework and NICE Framework Work Roles Mappings

While the example solution was being developed, the Cybersecurity Framework Subcategory mappings
were developed into a table mapping for organizations implementing the example solution's
capabilities.

- 1611 As the example solution's products were installed, configured, and used in the example solution
- 1612 architecture, the example solution's functions and their corresponding Cybersecurity Framework
- 1613 Subcategories, along with other guidance alignment, were determined and documented.
- 1614 This mapping became an important resource to the example solution contained in this practice guide
- 1615 because it provides the ability to communicate with the organization's stakeholders about the security
- 1616 controls that the example solution can help mitigate, and the workforce requirements that the example
- 1617 solution will require.
- 1618 The example solution's products, security control, and workforce mapping can be found in Table H-1.

#### 1619 5.3.2 Threat Event Scenarios and Findings

1620 As part of the findings, the threat events were mitigated in the example solution architecture using the

- 1621 concepts and technology shown in Table 5-1. Each threat event was matched with functions that helped 1622 mitigate the risks posed by the threat event.
- 1623 Note: While not demonstrated in the table, TEE provided tamper-resistant processing environment
- 1624 capabilities that helped mitigate mobile device runtime and memory threats in the example solution.
- 1625 Table 5-1 Threat Event Scenarios and Findings Summary

Threat Event	How the Example Solution Architecture Helps Mitigate the Threat Event	The Technology Function That Helps Mitigate the Threat Event
<b>Threat Event 1:</b> Unauthorized access to sensitive information via a malicious or privacy-intrusive application	Ensured administrators have insight into what corporate data applications can access.	MTI
<b>Threat Event 2:</b> Theft of credentials through an SMS or email phishing campaign	Utilized PAN-DB to block known malicious websites.	Firewall

Threat Event	How the Example Solution Architecture Helps Mitigate the Threat Event	The Technology Function That Helps Mitigate the Threat Event
<b>Threat Event 3:</b> Malicious applications installed via URLs in SMS or email messages	Disabled installing applications from unknown sources.	ΕΜΜ
<b>Threat Event 4:</b> Confidentiality and integrity loss due to exploitation of known vulnerability in the OS or firmware	Quarantined noncompliant device until its operating system was updated.	ΕΜΜ
<b>Threat Event 5:</b> Violation of privacy via misuse of device sensors	Application vetting reports indicated the sensors to which an application requested access.	MTI
<b>Threat Event 6:</b> Compromise of the integrity of the device or its network communications via installation of malicious EMM/MDM, network, VPN profiles, or certificates	Detected a man-in-the-middle attack by using Lookout. Lookout detected the unauthorized configuration profile on iOS.	MTD
<b>Threat Event 7</b> : Loss of confidentiality of sensitive information via eavesdropping on unencrypted device communications	Application vetting reports indicated if an application sent data without proper encryption.	Application Vetting
<b>Threat Event 8:</b> Compromise of device integrity via observed, inferred, or brute-forced device unlock code	Enforced mandatory device wipe capabilities after 10 failed unlock attempts.	EMM
<b>Threat Event 9:</b> Unauthorized access to backend services via authentication or credential storage vulnerabilities in internally developed applications	Application vetting reports indicated if an application used credentials improperly.	MTI
<b>Threat Event 10:</b> Unauthorized access of enterprise resources from an unmanaged and potentially compromised device	Devices not enrolled in the EMM system were not able to connect to the corporate VPN.	VPN

Threat Event	How the Example Solution Architecture Helps Mitigate the Threat Event	The Technology Function That Helps Mitigate the Threat Event
<b>Threat Event 11:</b> Loss of organizational data due to a lost or stolen device	Enterprise data was protected by enforced passcode policies and device wipe capabilities.	ΕΜΜ
<b>Threat Event 12:</b> Loss of confidentiality of organizational data due to its unauthorized storage in non- organizationally managed services	Policies that enforce data loss prevention were pushed to devices.	ΕΜΜ

## 1626 5.3.3 Data Action Scenarios and Findings

- 1627 The results of the PRAM found that three data actions were especially relevant to the build. Potential
- 1628 mitigations that could be used by an organization to lessen their impact were identified by the PRAM as
- 1629 shown below. Further details on the PRAM's findings can be found in Appendix F.
- 1630 Table 5-2 Data Action Scenarios and Findings Summary

Data Action	Data Action Description	How the Data Action Could Be Mitigated
Data Action 1: Blocking access and wiping devices	Employees are likely to use their devices for both personal and work- related purposes. Therefore, in a system that features the capability to wipe a device entirely, there could be an issue of employees losing personal data.	<ul> <li>Block the device's access to enterprise resources until it is granted access permission again.</li> <li>Selectively wipe elements of the device without removing all data on the device. Within the example solution, this option is available for iOS devices.</li> <li>Advise employees to back up the personal data maintained on devices.</li> <li>Limit staff with the ability to perform wipes or block access.</li> </ul>

Data Action	Data Action Description	How the Data Action Could Be Mitigated
Data Action 2: Employee monitoring	Employer-owned or controlled networks monitor activities on a regular basis. Employees may not be aware of the monitoring of their interactions with the system and may not	Limit staff with ability to review data about employees and their devices. Develop organizational policies and techniques to limit collection of specific data elements. Develop organizational policies and techniques regarding disposal of PII.
	want this monitoring to occur.	
Data Action 3: Data sharing across parties	Data transmission about individuals and their devices among a variety	Develop organizational policies and techniques for de-identification of data.
of different parties could be confusing for	Use encryption.	
	employees who might not know who has	Limit or disable access to data.
access to different information about them.	Develop organizational policies and techniques to limit collection of specific data elements.	
		Use contracts to limit third-party data processing.

## 1631 6 Conclusion

- 1632 This document provides an overview of the Risk Management Framework and the Privacy Risk
- Assessment Methodology, an explanation of mobile device security concepts, and an example solutionfor organizations implementing a COPE deployment.
- 1635 Our fictitious Orvilia Development organization started with a mobile device infrastructure that was
- 1636 lacking mobile device security architecture concepts. It employed a risk management and privacy
- 1637 methodology to understand the current gaps in its architecture and methods to enhance the security of
- 1638 its systems.
- 1639 After identifying the core threat events from the risk assessment, the appropriate mobile device security
- 1640 technologies were applied. These included an on-premises EMM solution integrated with cloud- and

agent-based mobile security technologies to help deploy a set of security and privacy capabilities insupport of a usage scenario.

1643 The practice guide also includes in Volume C a series of How-To Guides—step-by-step instructions

1644 covering the initial setup (installation or provisioning) and configuration for each component of the

1645 architecture—to help security engineers rapidly deploy and evaluate our example solution in their test 1646 environment.

1647 The example solution of our reference design uses standards-based, commercially available products. It

1648 can be used directly by any organization with a COPE usage scenario by implementing a security

1649 infrastructure that supports an integration of on-premises with cloud-hosted mobile security

1650 technologies. The practice guide provides a reference design and example solution that an organization

1651 may use in whole or in parts as the basis for a custom solution that realizes the security and privacy

1652 characteristics that best support its unique mobile device usage scenario.

## 1653 **7 Future Build Considerations**

1654 A topic of interest for a future build is a BYOD scenario. This entails protecting corporate data on

1655 personally owned devices that employees will use for work as well as personal activity. Another area of

1656 interest is a thin client deployed to mobile devices. The thin client would allow the employee to access a

1657 virtual device contained within the corporate infrastructure to access enterprise data and resources,

1658 ensuring that no corporate data ever resides on the physical device.

1659 Further, examination of emerging 5G technologies as they relate to mobile device security is a new field1660 that presents a wide breadth of research opportunities.

## 1661 Appendix A List of Acronyms

AD	Active Directory
ADCS	Active Directory Certificate Services
ADDS	Active Directory Domain Services
API	Application Programming Interface
ATARC	Advanced Technology Academic Research Center
ATT&CK	Adversarial Tactics, Techniques, and Common Knowledge
BYOD	Bring Your Own Device
CIO	Chief Information Officer
CIS	Center for Internet Security
COMSEC	Communications Security
COPE	Corporate-Owned Personally-Enabled
CSP	Credential Service Provider
CVE	Common Vulnerabilities and Exposures
DHS	Department of Homeland Security
DMZ	Demilitarized Zone
EMM	Enterprise Mobility Management
FedRAMP	Federal Risk and Authorization Management Program
FIPS	Federal Information Processing Standards
GPS	Global Positioning System
нттр	Hypertext Transfer Protocol
HTTPS	Hypertext Transfer Protocol Secure
IEC	International Electrotechnical Commission
IEEE	Institute of Electrical and Electronics Engineers
IMEI	International Mobile Equipment Identity
IP	Internet Protocol
IPS	Intrusion Protection System
IR	Interagency Report
ISO	International Organization for Standardization
ІТ	Information Technology
MDM	Mobile Device Management
МТС	Mobile Threat Catalogue

MTD	Mobile Threat Defense
ΜΤΙ	Mobile Threat Intelligence
МТР	Mobile Threat Protection
MSCT	Mobile Services Category Team
NCCoE	National Cybersecurity Center of Excellence
NIAP	National Information Assurance Partnership
NICE	National Initiative for Cybersecurity Education
NIST	National Institute of Standards and Technology
NVD	National Vulnerability Database
OS	Operating System
PII	Personally Identifiable Information
PRAM	Privacy Risk Assessment Methodology
RMF	Risk Management Framework
ROM	Read-only Memory
SCEP	Simple Certificate Enrollment Protocol
SIEM	Security Information and Event Management
SMS	Short Message Service
SP	Special Publication
TE	Threat Event
TEE	Trusted Execution Environment
TLS	Transport Layer Security
UPN	User Principal Name
URL	Uniform Resource Locator
VPN	Virtual Private Network

1662

### 1663 Appendix B Glossary

Access Management	Access Management is the set of practices that enables only those permitted the ability to perform an action on a particular resource. The three most common Access Management services you encounter every day perhaps without realizing it are: Policy Administration, Authentication, and Authorization [67].
Agent	A host-based IPS program that monitors and analyzes activity and performs preventive actions; OR a program or plug-in that enables an SSL VPN to access non-Web-based applications and services [15]
Application Layer	Layer of the TCP/IP protocol stack that sends and receives data for particular applications such as DNS, HTTP, and SMTP [15]
App-Vetting Process	The process of verifying that an app meets an organization's security requirements. An app vetting process comprises app testing and app approval/rejection activities [18].
Blacklist	A list of discrete entities, such as hosts or applications that have been previously determined to be associated with malicious activity [68]
Brute-Force Attack	In cryptography, an attack that involves trying all possible combinations to find a match [69]
Chief Information Officers (CIO) Council	The CIO Council is the principal interagency forum for improving agency practices related to the design, acquisition, development, modernization, use, sharing, and performance of Federal information resources [70].
Cryptographic Algorithm	A well-defined computational procedure that takes variable inputs, including a cryptographic key, and produces an output [68]
Cryptographic Key	A value used to control cryptographic operations, such as decryption, encryption, signature generation, or signature verification [71]

Cryptography	The discipline that embodies the principles, means, and methods for the transformation of data in order to hide their semantic content, prevent their unauthorized use, or prevent their undetected modification [68]	
Common Vulnerabilities and Exposures	A dictionary of common names for publicly known information system vulnerabilities [72]	
Data Action	System operations that process PII [44]	
Demilitarized Zone (DMZ)	A network created by connecting two firewalls. Systems that are externally accessible but need some protections are usually located on DMZ networks [73].	
Disassociability	Enabling the processing of PII or events without association to individuals or devices beyond the operational requirements of the system [44]	
Encryption	The cryptographic transformation of data to produce ciphertext [68]	
Enterprise Mobility Management	Enterprise Mobility Management (EMM) systems are a common way of managing mobile devices in the enterprise. Although not a security technology by itself, EMMs can help to deploy policies to an enterprise's device pool and to monitor device state [6].	
Identity Verification	Confirmation, through the provision of objective evidence, that specified requirements have been fulfilled (e.g., an entity's requirements have been correctly defined, or an entity's attributes have been correctly presented; or a procedure or function performs as intended and leads to the expected outcome). Adapted from Verification [68].	
Impact	The effect on organizational operations, organizational assets, individuals, other organizations, or the Nation (including the national security interests of the United States) of a loss of confidentiality, integrity, or availability of information or an information system [13]	

Key Logger	A remote program designed to record which keys are pressed on a computer keyboard used to obtain passwords or encryption keys and thus bypass other security measures [74]	
Malware	Software or firmware intended to perform an unauthorized process that will have adverse impact on the confidentiality, integrity, or availability of an information system. A virus, worm, Trojan horse, or other code-based entity that infects a host. Spyware and some forms of adware are also examples of malicious code [13].	
Man-in-the-Middle Attack	An attack in which an attacker is positioned between two communicating parties in order to intercept and/or alter data traveling between them. In the context of authentication, the attacker would be positioned between claimant and verifier, between registrant and CSP during enrollment, or between subscriber and CSP during authenticator binding [71].	
Mobile Device Management (MDM)	The administration of mobile devices such as smartphones, tablets, computers, laptops, and desktop computers. MDM is usually implemented through a third-party product that has management features for particular vendors of mobile devices [18].	
Network Layer	Layer of the TCP/IP protocol stack that is responsible for routing packets across networks [15]	
Phishing	An attack in which the subscriber is lured (usually through an email) to interact with a counterfeit verifier/RP and tricked into revealing information that can be used to masquerade as that subscriber to the real verifier/RP [71]	
Predisposing Conditions	A condition that exists within an organization, a mission/business process, enterprise architecture, or information system including its environment of operation, which contributes to (i.e., increases or decreases) the likelihood that one or more threat events, once initiated, will result in undesirable consequences or adverse impact to organizational operations and assets, individuals, other organizations, or the Nation [9]	

Privacy Risk Assessment Methodology (PRAM)	The PRAM is a tool that applies the risk model from NISTIR 8062 and helps organizations analyze, assess, and prioritize privacy risks to determine how to respond and select appropriate solutions. The PRAM can help drive collaboration and communication between various components of an organization, including privacy, cybersecurity, business, and IT personnel [75].
Read-Only Memory	ROM is a pre-recorded storage medium that can only be read from and not written to [76].
Red Team Exercise	An exercise, reflecting real-world conditions, that is conducted as a simulated adversarial attempt to compromise organizational missions and/or business processes to provide a comprehensive assessment of the security capability of the information system and organization [13]
Replay Resistance	Protection against the capture of transmitted authentication or access control information and its subsequent retransmission with the intent of producing an unauthorized effect or gaining unauthorized access [19]
Risk	A measure of the extent to which an entity is threatened by a potential circumstance or event, and typically a function of: (i) the adverse impacts that would arise if the circumstance or event occurs; and (ii) the likelihood of occurrence [9]
Risk Assessment	The process of identifying risks to organizational operations (including mission, functions, image, reputation), organizational assets, individuals, other organizations, and the Nation, resulting from the operation of an information system. Part of risk management, incorporates threat and vulnerability analyses, and considers mitigations provided by security controls planned or in place. Synonymous with risk analysis [13]
Risk Management Framework	The Risk Management Framework (RMF) provides a structured, yet flexible approach for managing the portion of risk resulting from the incorporation of systems into the mission and business processes of the organization [77].
Sandbox	A restricted, controlled execution environment that prevents potentially malicious software, such as mobile code, from accessing any system resources except those for which the software is authorized (Under Sandboxing) [68].

Security Control	A safeguard or countermeasure prescribed for an information system or an organization designed to protect the confidentiality, integrity, and availability of its information and to meet a set of defined security requirements [13]
Side-Channel Attacks	An attack enabled by leakage of information from a physical cryptosystem. Characteristics that could be exploited in a side- channel attack include timing, power consumption, and electromagnetic and acoustic emissions [71].
Social Engineering	The act of deceiving an individual into revealing sensitive information, obtaining unauthorized access, or committing fraud by associating with the individual to gain confidence and trust [71]
Threat	Any circumstance or event with the potential to adversely impact organizational operations (including mission, functions, image, or reputation), organizational assets, individuals, other organizations, or the Nation through an information system via unauthorized access, destruction, disclosure, or modification of information, and/or denial of service [9]
Threat Events	An event or situation that has the potential for causing undesirable consequences or impact [9]
Threat Intelligence	Threat information that has been aggregated, transformed, analyzed, interpreted, or enriched to provide the necessary context for decision-making processes [78]
Threat Sources	The intent and method targeted at the intentional exploitation of a vulnerability or a situation and method that may accidentally trigger a vulnerability. Synonymous with threat agent [13]
Transport Layer	Layer of the TCP/IP protocol stack that is responsible for reliable connection-oriented or connectionless end-to-end communications [15]
Transport Layer Security (TLS)	A security protocol providing privacy and data integrity between two communicating applications. The protocol is composed of two layers: the TLS Record Protocol and the TLS Handshake Protocol [68].

Trusted Certificate	A certificate that is trusted by the Relying Party on the basis of secure and authenticated delivery. The public keys included in trusted certificates are used to start certification paths. Also known as a "trust anchor" [79]
Unmanaged Device	A device inside the assessment boundary that is either unauthorized or, if authorized, not assigned to a person to administer [80]
Virtual Private Network	Protected information system link utilizing tunneling, security controls, and endpoint address translation giving the impression of a dedicated line [68]
Vulnerability	Weakness in an information system, system security procedures, internal controls, or implementation that could be exploited by a threat source [9]
Watering Hole	Watering hole attacks involve attackers compromising one or more legitimate Web sites with malware in an attempt to target and infect visitors to those sites [81].

#### 1664 Appendix C References

- National Institute of Standards and Technology (NIST), "NIST Computer Security Resource Center," [Online]. Available: <u>https://csrc.nist.gov/publications/sp800</u>. [Accessed 11 March 2019].
- [2] National Information Assurance Partnership (NIAP), "NIAP Home Page," [Online]. Available: <u>https://www.niap-ccevs.org</u>. [Accessed 11 March 2019].
- [3] Department of Homeland Security, "Home Page," [Online]. Available: <u>https://www.dhs.gov/</u>. [Accessed 15 May 2019].
- [4] Federal Chief Information Officers (CIO) Council, "Federal CIO Home Page," [Online]. Available: <u>https://www.cio.gov/</u>. [Accessed 11 March 2019].
- [5] National Institute of Standards and Technology (NIST), "NIST Cybersecurity Framework, Framework for Improving Critical Infrastructure Cybersecurity, Version 1.1," 16 April 2018. [Online]. Available: <u>https://www.nist.gov/cyberframework</u>. [Accessed 20 April 2018].
- [6] National Institute of Standards and Technology (NIST), "Mobile Threat Catalogue," [Online]. Available: <u>https://pages.nist.gov/mobile-threat-catalogue/</u>. [Accessed 8 March 2019].
- [7] National Institute of Standards and Technology (NIST), "Risk Management Framework (RMF) Overview," [Online]. Available: <u>https://csrc.nist.gov/Projects/Risk-Management/rmf-overview</u>. [Accessed 8 March 2019].
- [8] National Institute of Standards and Technology (NIST), "National Institute of Standards and Technology (NIST) Special Publication (SP) 1800-4, Mobile Device Security: Cloud and Hybrid Builds," 21 February 2019. [Online]. Available: <u>https://www.nccoe.nist.gov/projects/buildingblocks/mobile-device-security/cloud-hybrid</u>. [Accessed 8 March 2019].
- [9] National Institute of Standards and Technology (NIST), "National Institute of Standards and Technology (NIST) Special Publication (SP) 800-30 Revision 1, Guide for Conducting Risk Assessments," September 2012. [Online]. Available: <u>https://csrc.nist.gov/publications/detail/sp/800-30/rev-1/final</u>. [Accessed 26 November 2018].

- [10] National Institute of Standards and Technology (NIST), "National Institute of Standards and Technology (NIST) Special Publication (SP) 800-37, Revision 2, Risk Management Framework for Information Systems and Organizations, A System Life Cycle Approach for Security and Privacy," December 2018. [Online]. Available: <u>https://nvlpubs.nist.gov/nistpubs/SpecialPublications/NIST.SP.800-37r2.pdf</u>. [Accessed 11 March 2019].
- [11] National Institute of Standards and Technology (NIST), "National Institute of Standards and Technology (NIST) Special Publication (SP) 800-46 Revision 2, Guide to Enterprise Telework, Remote Access, and Bring Your Own Device (BYOD) Security," July 2016. [Online]. Available: <u>https://csrc.nist.gov/publications/detail/sp/800-46/rev-2/final</u>. [Accessed 8 March 2019].
- [12] National Institute of Standards and Technology (NIST), "National Institute of Standards and Technology (NIST) Special Publication (SP) 800-52, Revision 1, Guidelines for the Selection, Configuration, and Use of Transport Layer Security (TLS) Implementations," April 2014.
   [Online]. Available: <u>https://csrc.nist.gov/publications/detail/sp/800-52/rev-1/final</u>. [Accessed 11 March 2019].
- [13] National Institute of Standards and Technology (NIST), "National Institute of Standards and Technology (NIST) Special Publication (SP) 800-53 Revision 4, Security and Privacy Controls for Federal Information Systems and Organizations," 22 January 2015. [Online]. Available: https://csrc.nist.gov/publications/detail/sp/800-53/rev-4/final. [Accessed 23 January 2019].
- [14] National Institute of Standards and Technology (NIST), "Digital Identity Guidelines," June 2017. [Online]. Available: <u>https://nvlpubs.nist.gov/nistpubs/SpecialPublications/NIST.SP.800-63-3.pdf</u>. [Accessed 8 March 2019].
- [15] National Institute of Standards and Technology (NIST), "National Institute of Standards and Technology (NIST) Special Publication (SP) 800-113 Guide to SSL VPNs," July 2008. [Online]. Available: <u>https://csrc.nist.gov/publications/detail/sp/800-113/final</u>. [Accessed 8 March 2019].
- [16] National Institute of Standards and Technology (NIST), "National Institute of Standards and Technology (NIST) Special Publication (SP) 800-114 Revision 1, User's Guide to Telework and Bring Your Own Device (BYOD) Security," July 2016. [Online]. Available: <u>https://csrc.nist.gov/publications/detail/sp/800-114/rev-1/final</u>. [Accessed 8 March 2019].

- [17] National Institute of Standards and Technology (NIST), "National Institute of Standards and Technology (NIST) Special Publication (SP) 800-124 Revision 1, Guidelines for Managing the Security of Mobile Devices in the Enterprise," June 2013. [Online]. Available: <u>https://nvlpubs.nist.gov/nistpubs/SpecialPublications/NIST.SP.800-124r1.pdf</u>. [Accessed 8 March 2019].
- [18] National Institute of Standards and Technology (NIST), "National Institute of Standards and Technology (NIST) Special Publication (SP) 800-163 Revision 1, Vetting the Security of Mobile Applications," April 2019. [Online]. Available: <u>https://nvlpubs.nist.gov/nistpubs/SpecialPublications/NIST.SP.800-163r1.pdf</u>. [Accessed 26 April 2019].
- [19] National Institute of Standards and Technology (NIST), "National Institute of Standards and Technology (NIST) Special Publication (SP) 800-171, Protecting Controlled Unclassified Information in Nonfederal Systems and Organizations," December 2016. [Online]. Available: <u>https://nvlpubs.nist.gov/nistpubs/SpecialPublications/NIST.SP.800-171r1.pdf</u>. [Accessed 8 March 2019].
- [20] National Institute of Standards and Technology (NIST), "NIST SP 800-181, National Initiative for Cybersecurity Education (NICE) Cybersecurity Workforce Framework," August 2017.
   [Online]. Available: <u>https://csrc.nist.gov/publications/detail/sp/800-181/final</u>. [Accessed 1 May 2019].
- [21] Center for Internet Security, "Center for Internet Security Home Page," [Online]. Available: <u>https://www.cisecurity.org/</u>. [Accessed 29 April 2019].
- [22] Executive Office of the President, "Bring Your Own Device, A Toolkit to Support Federal Agencies Implementing Bring Your Own Device (BYOD) Programs," 23 August 2012. [Online]. Available: <u>https://obamawhitehouse.archives.gov/digitalgov/bring-your-own-device</u>. [Accessed 15 April 2019].
- [23] Federal CIO Council and Department of Homeland Security, "Mobile Security Reference Architecture Version 1.0," 23 May 2013. [Online]. Available: <u>https://s3.amazonaws.com/sitesusa/wp-content/uploads/sites/1151/2016/10/Mobile-Security-Reference-Architecture.pdf</u>. [Accessed 8 March 2019].

- [24] Digital Services Advisory Group and Federal Chief Information Officers Council, "Government Use of Mobile Technology Barriers, Opportunities, and Gap Analysis," December 2012.
   [Online]. Available: <u>https://s3.amazonaws.com/sitesusa/wpcontent/uploads/sites/1151/2016/10/Government\_Mobile\_Technology\_Barriers\_Opportuniti es\_and\_Gaps.pdf</u>. [Accessed 8 March 2019].
- [25] International Organization for Standardization, "ISO/IEC 27001:2013 Information technology -- Security techniques -- Information security management systems -- Requirements," October 2013. [Online]. Available: <u>https://www.iso.org/standard/54534.html</u>. [Accessed 26 June 2019].
- [26] "Mobile Computing Decision," [Online]. Available: <u>https://s3.amazonaws.com/sitesusa/wp-content/uploads/sites/1151/2016/10/Mobile-Security-Decision-Framework-Appendix-B.pdf</u>. [Accessed 8 March 2019].
- [27] Mobile Services Category Team (MSCT) Advanced Technology Academic Research Center (ATARC), "Mobility Strategy Development Guidelines Working Group Document," June 2017. [Online]. Available: <u>https://hallways.cap.gsa.gov/app/#/gateway/mobile-services-categoryteam/9658/docs/12997/Agency\_Mobility\_Strategy\_Deliverable.pdf</u>. [Accessed 8 March 2019].
- [28] Mobile Services Category Team (MSCT) Advanced Technology Academic Research Center (ATARC), "Mobile Threat Protection App Vetting and App Security Working Group Document," July 2017. [Online]. Available: <u>https://hallways.cap.gsa.gov/app/#/gateway/mobile-servicescategory-team/9658/docs/12996/Mobile\_Threat\_Protection\_Deliverable.pdf</u>. [Accessed 8 March 2019].
- [29] Mobile Services Category Team (MSCT), "Device Procurement and Management Guidance," November 2016. [Online]. Available: <u>https://hallways.cap.gsa.gov/app/#/gateway/information-technology/4485/mobile-device-procurement-and-management-guidance.</u> [Accessed 8 March 2019].
- [30] Mobile Services Category Team (MSCT), "Mobile Device Management (MDM) MDM Working Group Document," August 2017. [Online]. Available: <u>https://s3.amazonaws.com/sitesusa/wpcontent/uploads/sites/1197/2017/10/EMM\_Deliverable.pdf</u>. [Accessed 8 March 2019].
- [31] Mobile Services Category Team (MSCT), "Mobile Services Roadmap (MSCT Strategic Approach)," 23 September 2016. [Online]. Available: <u>https://atarc.org/project/mobile-services-roadmap-msct-strategic-approach/</u>. [Accessed 8 March 2019].

- [32] National Information Assurance Partnership (NIAP), "NIAP U.S. Government Approved Protection Profile - Extended Package for Mobile Device Management Agents Version 3.0," 21 November 2016. [Online]. Available: <u>https://www.niap-</u> <u>ccevs.org/Profile/Info.cfm?PPID=403&id=403</u>. [Accessed 8 March 2019].
- [33] National Information Assurance Partnership (NIAP), "U.S. Government Approved Protection Profile - Protection Profile for Mobile Device Fundamentals Version 3.1," 16 June 2017.
   [Online]. Available: <u>https://www.niap-ccevs.org/Profile/PP.cfm</u>. [Accessed 8 March 2019].
- [34] National Information Assurance Partnership (NIAP), "U.S. Government Approved Protection Profile - Protection Profile for Mobile Device Management Version 3.0," 21 November 2016.
   [Online]. Available: <u>https://www.niap-ccevs.org/Profile/PP.cfm</u>. [Accessed 8 March 2019].
- [35] National Information Assurance Partnership (NIAP), "Product Compliant List," [Online]. Available: <u>https://www.niap-ccevs.org/Product/</u>. [Accessed 8 March 2019].
- [36] United States Office of Management and Budget (OMB), "Category Management Policy 16-3: Improving the Acquisition and Management of Common Information Technology: Mobile Devices and Services," 4 August 2016. [Online]. Available: <u>https://www.whitehouse.gov/sites/whitehouse.gov/files/omb/memoranda/2016/m\_16\_20.p</u> <u>df</u>. [Accessed 8 March 2019].
- [37] National Institute of Standards and Technology (NIST), "United States Government Configuration Baseline (In Development)," [Online]. Available: <u>https://csrc.nist.gov/Projects/United-States-Government-Configuration-Baseline</u>. [Accessed 8 March 2019].
- [38] Department of Homeland Security (DHS), "DHS Study on Mobile Device Security," April 2017.
   [Online]. Available: <u>https://www.dhs.gov/publication/csd-mobile-device-security-study</u>.
   [Accessed 8 March 2019].
- [39] National Institute of Standards and Technology (NIST), "National Institute of Standards and Technology (NIST) Mobile Device Security for Enterprises Building Block Version 2 Final Draft," 12 September 2014. [Online]. Available: <u>https://www.nccoe.nist.gov/sites/default/files/library/project-descriptions/mds-project-description-final.pdf</u>. [Accessed 26 November 2018].

- [40] International Organization for Standardization / International Electrotechnical Commission / Institute of Electrical and Electronics Engineers (ISO/IEC/IEEE), "International Organization for Standardization / International Electrotechnical Commission / Institute of Electrical and Electronics Engineers (ISO/IEC/IEEE) 15288:2015, Systems and software engineering – System life cycle processes," 2015. [Online]. Available: <u>https://www.iso.org/standard/63711.html</u>. [Accessed 26 November 2018].
- [41] National Institute of Standards and Technology (NIST), "National Institute of Standards and Technology (NIST) Special Publication (SP) 800-160 Volume 1: Systems Security Engineering: Considerations for a Multidisciplinary Approach in the Engineering of Trustworthy Secure Systems," November 2016. [Online]. Available: <u>https://csrc.nist.gov/publications/detail/sp/800-160/vol-1/final</u>. [Accessed 26 November 2018].
- [42] Tech Times, "Flashlight apps are spying on users Android, iOS, Windows Phone smartphones, is yours on the list?," 26 October 2014. [Online]. Available: <u>https://www.techtimes.com/articles/18762/20141026/flashlight-apps-are-spying-on-users-android-ios-windows-phone-smartphones-is-yours-on-the-list.htm</u>. [Accessed 13 May 2019].
- [43] National Institute of Standards and Technology (NIST), "NIST Privacy Risk Assessment Methodology (PRAM)," [Online]. Available: <u>https://www.nist.gov/itl/applied-</u> <u>cybersecurity/privacy-engineering/resources</u>. [Accessed 17 July 2019].
- [44] National Institute of Standards and Technology (NIST), "National Institute of Standards and Technology (NIST) Internal Report (NISTIR) 8062, An Introduction to Privacy Engineering and Risk Management in Federal Systems," January 2017. [Online]. Available: <u>https://nvlpubs.nist.gov/nistpubs/ir/2017/NIST.IR.8062.pdf</u>. [Accessed 28 November 2018].
- [45] M. A. A. B. Mohamed Sabt, "Trusted Execution Environment: What It is, and What It is Not. 14th IEEE International Conference on Trust, Security and Privacy in Computing and Communications, Helsinki, Finland," August 2015. [Online]. Available: <u>https://hal.archivesouvertes.fr/hal-01246364/file/trustcom\_2015\_tee\_what\_it\_is\_what\_it\_is\_not.pdf</u>. [Accessed 28 November 2018].
- [46] Zimperium, "MobileIron Threat Defense, Mobile Device Security & MDM," [Online]. Available: <u>https://www.zimperium.com/partners/mobileiron</u>. [Accessed 22 May 2019].

- [47] National Information Assurance Partnership (NIAP), "U.S. Government Approved Protection Profile - Extended Package for Mobile Device Management Agents Version 3.0," 21 November 2016. [Online]. Available: <u>https://www.niap-ccevs.org/Profile/PP.cfm</u>. [Accessed 28 November 2018].
- [48] National Information Assurance Partnership (NIAP), "U.S. Government Approved Protection Profile - Extended Package for VPN Gateways Version 2.1," 8 March 2017. [Online]. Available: <u>https://www.niap-ccevs.org/Profile/PP.cfm</u>. [Accessed 28 November 2018].
- [49] National Information Assurance Partnership (NIAP), "U.S. Government Approved Protection Profile - Collaborative Protection Profile for Network Devices Version 2.0 + Errata 20180314," 14 March 2018. [Online]. Available: <u>https://www.niap-ccevs.org/Profile/PP.cfm</u>. [Accessed 28 November 2018].
- [50] National Information Assurance Partnership, "Approved Protection Profiles," [Online]. Available: <u>https://www.niap-ccevs.org/Profile/PP.cfm</u>. [Accessed 11 March 2019].
- [51] Qualcomm, "Qualcomm Secure Boot and Image Authentication Technical Overview," [Online]. Available: <u>https://www.qualcomm.com/media/documents/files/secure-boot-and-image-authentication-technical-overview.pdf</u>. [Accessed 16 April 2019].
- [52] Palo Alto Networks, "Remote Access VPN (Certificate Profile)," [Online]. Available: <u>https://docs.paloaltonetworks.com/globalprotect/8-0/globalprotect-admin/globalprotect-guick-configs/remote-access-vpn-certificate-profile.html#</u>. [Accessed 16 April 2019].
- [53] MobileIron, "Admin Google Android Google Apps API," [Online]. Available: <u>http://mi.extendedhelp.mobileiron.com/45/all/en/desktop/Google\_Apps\_API.htm</u>. [Accessed 16 April 2019].
- [54] MobileIron, "MobileIron unified endpoint security platform," [Online]. Available: <u>https://www.mobileiron.com/en/unified-endpoint-management/platform</u>. [Accessed 16 April 2019].
- [55] Open Web Application Security Project (OWASP), [Online]. Available: https://www.owasp.org/index.php/Main\_Page. [Accessed 3 May 2019].
- [56] Palo Alto Networks, "Always On VPN Configuration," [Online]. Available: <u>https://docs.paloaltonetworks.com/globalprotect/7-1/globalprotect-admin/globalprotectquick-configs/always-on-vpn-configuration</u>. [Accessed 4 April 2019].

- [57] National Institute of Standards and Technology (NIST), "Cryptographic Module Validation Program," [Online]. Available: <u>https://csrc.nist.gov/projects/cryptographic-module-validation-program/standards</u>. [Accessed 11 March 2019].
- [58] Palo Alto Networks, "FIPS-CC Security Functions documentation site," [Online]. Available: <u>https://docs.paloaltonetworks.com/pan-os/8-0/pan-os-admin/certifications/fips-cc-security</u>. [Accessed 11 March 2019].
- [59] Apple Computer, "Apple at Work," [Online]. Available: <u>https://www.apple.com/business/it/</u>. [Accessed 11 March 2019].
- [60] Apple Computer, "Apple Configurator 2," [Online]. Available: <u>https://itunes.apple.com/us/app/apple-configurator-2/id1037126344?mt=12</u>. [Accessed 13 March 2019].
- [61] Apple Computer, "iOS Security iOS 12.3," November 2018. [Online]. Available: https://www.apple.com/business/site/docs/iOS Security Guide.pdf. [Accessed 19 July 2019].
- [62] Android.com, "Build a device policy controller," [Online]. Available: <u>https://developer.android.com/work/dpc/build-dpc</u>. [Accessed 13 March 2019].
- [63] Google.com, "Android Enterprise Fully managed device," [Online]. Available: <u>https://developers.google.com/android/work/requirements/fully-managed-device</u>. [Accessed 13 March 2019].
- [64] Google.com, "Android Enterprise Work profile," [Online]. Available: <u>https://developers.google.com/android/work/requirements/work-profile</u>. [Accessed 13 March 2019].
- [65] Android.com, "Work profiles on fully managed devices," [Online]. Available: <u>https://developers.google.com/android/work/requirements/work-profile</u>. [Accessed 13 March 2019].
- [66] Google.com, "Backup Your Mobile," [Online]. Available: <u>https://play.google.com/store/apps/details?id=com.backupyourmobile</u>. [Accessed 13 March 2019].
- [67] IDManagement.gov, "Federal Identity, Credential, and Access Management Architecture," [Online]. Available: <u>https://arch.idmanagement.gov/services/access/</u>. [Accessed 10 May 2019].

- [68] Committee on National Security Systems, "Committee on National Security Systems (CNSS) Glossary, Publication 4009," 6 April 2015. [Online]. Available: <u>https://www.cnss.gov/CNSS/issuances/Instructions.cfm</u>. [Accessed 1 May 2019].
- [69] National Institute of Standards and Technology (NIST), "National Institute of Standards and Technology (NIST) Internal Report (NISTIR) 8053, De-Identification of Personal Information," October 2015. [Online]. Available: <u>https://nvlpubs.nist.gov/nistpubs/ir/2015/NIST.IR.8053.pdf</u>. [Accessed 13 May 2019].
- [70] General Services Administration, "Chief Information Officers Council (CIOC)," [Online]. Available: <u>https://www.gsa.gov/about-us/organization/office-of-governmentwide-policy/office-of-shared-solutions-and-performance-improvement/chief-information-officers-council-cioc</u>. [Accessed 13 May 2019].
- [71] National Institute of Standards and Technology (NIST), "National Institute of Standards and Technology (NIST) Special Publication (SP) 800-63-3, Digital Identity Guidelines," 1 December 2017. [Online]. Available: <u>https://csrc.nist.gov/publications/detail/sp/800-63/3/final</u>. [Accessed 31 January 2019].
- [72] National Institute of Standards and Technology (NIST), "National Institute of Standards and Technology (NIST) Special Publication (SP) 800-126 Revision 3, The Technical Specification for the Security Content Automation Protocol (SCAP)," February 2018. [Online]. Available: <u>https://nvlpubs.nist.gov/nistpubs/SpecialPublications/NIST.SP.800-126r3.pdf</u>. [Accessed 13 May 2019].
- [73] National Institute of Standards and Technology (NIST), "NISTIR 7711 Security Best Practices for the Electronic Transmission of Election Materials for UOCAVA Voters," September 2011.
   [Online]. Available: <u>https://nvlpubs.nist.gov/nistpubs/Legacy/IR/nistir7711.pdf</u>. [Accessed 13 May 2019].
- [74] National Institute of Standards and Technology (NIST), "NIST Special Publication 800-82 Revision 2, Guide to Industrial Control Systems (ICS) Security," May 2015. [Online]. Available: <u>https://nvlpubs.nist.gov/nistpubs/SpecialPublications/NIST.SP.800-82r2.pdf</u>. [Accessed 1 May 2019].
- [75] National Institute of Standards and Technology (NIST), "Risk Assessment Tools," [Online]. Available: <u>https://www.nist.gov/itl/applied-cybersecurity/privacy-engineering/collaboration-space/browse/risk-assessment-tools</u>. [Accessed 13 May 2019].

- [76] National Institute of Standards and Technology (NIST), "National Institute of Standards and Technology (NIST) Special Publication 800-88, Revision 1, Guidelines for Media Sanitization," December 2014. [Online]. Available: <u>https://nvlpubs.nist.gov/nistpubs/SpecialPublications/NIST.SP.800-88r1.pdf</u>. [Accessed 13 May 2019].
- [77] National Institute of Standards and Technology (NIST), "Risk Management Framework: Quick Start Guide," [Online]. Available: <u>https://csrc.nist.gov/projects/risk-management/risk-management-framework-quick-start-guides</u>. [Accessed 13 May 2019].
- [78] National Institute of Standards and Technology (NIST), "National Institute of Standards and Technology (NIST) Special Publication (SP) 800-150, Guide to Cyber Threat Information Sharing," October 2016. [Online]. Available: <u>https://nvlpubs.nist.gov/nistpubs/SpecialPublications/NIST.SP.800-150.pdf</u>. [Accessed 13 May 2019].
- [79] National Institute of Standards and Technology (NIST), "National Institute of Standards and Technology (NIST) Special Publication (SP) 800-32, Introduction to Public Key Technology and the Federal PKI Infrastructure," February 2001. [Online]. Available: <u>https://nvlpubs.nist.gov/nistpubs/Legacy/SP/nistspecialpublication800-32.pdf</u>. [Accessed 1 May 2019].
- [80] National Institute of Standards and Technology (NIST), "National Institute of Standards and Technology (NIST) Interagency Report (NISTIR) 8011 Volume 1, Automation Support for Security Control Assessments," June 2017. [Online]. Available: <u>https://nvlpubs.nist.gov/nistpubs/ir/2017/NIST.IR.8011-1.pdf</u>. [Accessed 13 May 2019].
- [81] United States Department of Homeland Security, "ICS-CERT Monitor," October, November, December 2013. [Online]. Available: <u>https://ics-cert.us-</u> <u>cert.gov/sites/default/files/Monitors/ICS-CERT\_Monitor\_Oct-Dec2013.pdf</u>. [Accessed 10 May 2019].
- [82] Android, "Android zero-touch enrollment," [Online]. Available: <u>https://www.android.com/enterprise/management/zero-touch/</u>. [Accessed 8 April 2019].
- [83] Google, "Android's enterprise requirements," [Online]. Available: <u>https://support.google.com/work/android/answer/6174145?hl=en</u>. [Accessed 16 April 2019].
- [84] Apple, "Business Support," [Online]. Available: <u>https://support.apple.com/business</u>. [Accessed 8 April 2019].

- [85] Apple, "Configuration Profile," 25 March 2019. [Online]. Available: <u>https://developer.apple.com/business/documentation/Configuration-Profile-Reference.pdf</u>. [Accessed 16 April 2019].
- [86] Samsung, "Knox Mobile Enrollment," [Online]. Available: <u>https://www.samsungknox.com/en/solutions/it-solutions/knox-mobile-enrollment</u>. [Accessed 16 April 2019].
- [87] Samsung, "Secured by Knox," [Online]. Available: <u>https://www.samsungknox.com/en/secured-by-knox</u>. [Accessed 16 April 2019].
- [88] Samsung, "Devices built on Knox," [Online]. Available: <u>https://www.samsungknox.com/en/knox-platform/supported-devices</u>. [Accessed 16 April 2019].
- [89] The MITRE Corporation, "ATT&CK," 21 November 2018. [Online]. Available: <u>https://attack.mitre.org/</u>.
- [90] National Institute of Standards and Technology (NIST), "National Institute of Standards and Technology (NIST) Interagency Report (NISTIR) 8144 (DRAFT), Assessing Threats to Mobile Devices & Infrastructure: the Mobile Threat Catalogue," [Online]. Available: https://csrc.nist.gov/publications/detail/nistir/8144/draft. [Accessed 21 November 2018].
- [91] The MITRE Corporation, "ATT&CK for Mobile," [Online]. Available: <u>https://attack.mitre.org/resources/mobile-introduction/</u>. [Accessed 21 November 2018].
- [92] The MITRE Corporation, "Common Vulnerabilities and Exposures (CVEs)," [Online]. Available: <u>http://cve.mitre.org/</u>. [Accessed 24 02 2019].
- [93] FedRAMP, "FedRAMP Home Page," [Online]. Available: <u>https://www.fedramp.gov/</u>. [Accessed 24 02 2019].
- [94] National Institute of Standards and Technology (NIST), "NIST Information Technlogy Laboratory National Vulnerability Database," [Online]. Available: <u>https://nvd.nist.gov/</u>. [Accessed 21 November 2018].
- [95] Android Open Source Project, "Pixel/Nexus Security Bulletins," [Online]. Available: https://source.android.com/security/bulletin/pixel/. [Accessed 26 November 2018].
- [96] Apple Computers, "Apple Security Updates," [Online]. Available: <u>https://support.apple.com/en-us/HT201222</u>. [Accessed 26 November 2018].

- [97] Apple, "Managing Devices & Corporate Data on iOS," July 2018. [Online]. Available: <u>https://www.apple.com/business/resources/docs/Managing Devices and Corporate Data</u> <u>on iOS.pdf</u>. [Accessed 6 March 2019].
- [98] Samsung, "Android Security Updates," [Online]. Available: <u>https://security.samsungmobile.com/securityUpdate.smsb</u>. [Accessed 26 November 2018].
- [99] Samsung, "Knox Mobile Enrollment," [Online]. Available: <u>https://www.samsungknox.com/en/solutions/it-solutions/knox-mobile-enrollment</u>. [Accessed 8 April 2019].
- [100] Palo Alto Networks, "Wildfire Malware Analysis," [Online]. Available: <u>https://www.paloaltonetworks.com/products/secure-the-network/wildfire.html</u>. [Accessed 16 April 2019].

1665

1666

# Appendix D Android, Apple, and Samsung Knox Mobile Enrollment

Device enrollment and management capabilities are available when deploying mobile devices in bulk.
 Certain settings can be preloaded, and devices can ship preconfigured for enterprise management. iOS-,
 Android-, and Samsung Knox-based devices integrate directly with Enterprise Mobility Management

1672 (EMM) solutions, providing enterprise-level management of security controls based on policy.

#### 1673 D.1 Android Devices

For Android devices, zero-touch enrollment provides an option different from the manual setup of
Android devices. Android-based devices offer security controls that an EMM can leverage for enterprise
deployments. The Android Enterprise program by Google is available on devices with Android 5.0
(Lollipop) and higher. An EMM deploys a device policy controller as part of its on-device agent that
controls local device policies and system applications on devices. Android Enterprise supports corporate-

1679 owned personally-enabled and bring your own device deployment scenarios through work-managed1680 and work-profile device solutions [82], [83].

#### 1681 D.2 iOS Devices

1682 For iOS devices, Apple Configurator supports Volume Purchase and Device Enrollment Program 1683 scenarios. Apple Business Manager provides a mobile device management solution to assist 1684 organizations in deploying iOS devices. iOS devices are managed by configuration profiles. Configuration 1685 profiles can force security policies such as virtual private network usage, enterprise Kerberos support, 1686 and access to cloud services. iOS further incorporates a set of additional security controls in what is 1687 termed supervised mode, which denotes a corporately owned device. Typically, organizations choose to 1688 use the Device Enrollment Program for large-scale deployments of iOS devices in supervised mode due 1689 to the reduction of labor involved in manually configuring each device. However, due to the small 1690 number of devices in our reference design, we have configured supervised mode using the Apple 1691 Configurator 2 tool. A more detailed description of iOS capabilities can be found in the iOS Security

1692 Guide [84], [85].

#### 1693 D.3 Samsung Knox Devices

Samsung Knox Mobile Enrollment provides the ability to add Samsung devices to the enterprise without
manually enrolling each device. Samsung Knox Mobile Enrollment works on Samsung Galaxy devices
running Android Lollipop or higher. It allows remote provisioning of devices when they connect to Wi-Fi
or cellular networks. Samsung Knox Mobile Enrollment works with a number of EMM solutions,
including cloud-based options [86], [87], [88].

1699

### 1700 Appendix E Risk Assessment

#### 1701 E.1 Risk Assessment

1702 NIST SP 800-30 Revision 1, *Guide for Conducting Risk Assessments,* [9] states that risk is "a measure of 1703 the extent to which an entity is threatened by a potential circumstance or event, and typically a function 1704 of: (i) the adverse impacts that would arise if the circumstance or event occurs; and (ii) the likelihood of 1705 occurrence." The guide further defines risk assessment as "the process of identifying, estimating, and 1706 prioritizing risks to organizational operations (including mission, functions, image, reputation), 1707 organizational assets, individuals, other organizations, and the Nation, resulting from the operation of 1708 an information system. Part of risk management incorporates threat and vulnerability analyses, and

- 1709 considers mitigations provided by security controls planned or in place."
- 1710 The NCCoE recommends that any discussion of risk management, particularly at the enterprise level,
- 1711 begins with a comprehensive review of NIST SP 800-37 Revision 2, *Risk Management Framework for*

1712 Information Systems and Organizations—material that is available to the public. The Risk Management

1713 Framework (RMF) guidance, as a whole, proved to be invaluable in giving us a baseline to assess risks,

1714 from which we developed the project, the security characteristics of the build, and this guide.

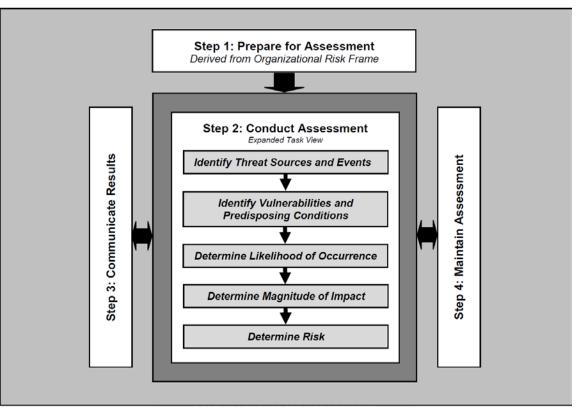
- 1715 This section details the risk assessment undertaken to improve the mobile security posture of the
- 1716 fictional organization Orvilia Development. Typically, a National Institute of Standards and Technology

1717 (NIST) Special Publication (SP) 800-30 Revision 1-based risk assessment follows a four-step process as

1718 shown in Figure E-1: Prepare for assessment, conduct assessment, communicate results, and maintain

assessment.

#### 1720 Figure E-1 Risk Assessment Process



- 1721 To provide the most value in this exercise:
- 1722 We focused on the preparation, which established the context of the risk assessment.
- We conducted the risk assessment, which produced a list of information security risks that were prioritized by risk level and used to inform risk response decisions.
- We followed the process detailed in Section 3 of NIST SP 800-30 Revision 1 [9] to perform a risk assessment of the current mobile infrastructure.

We recommend that organizations performing a risk assessment communicate results and perform
maintenance of the risk assessment, but these activities were deemed out of scope for this project. The
following tasks were used during the assessment process.

- 1730 E.1.1 Task 1-1: Risk Assessment Purpose
- 1731 Identify the purpose of the risk assessment in terms of the information that the assessment is intended to
- 1732 produce and the decisions the assessment is intended to support.

- 1733 The purpose of the risk assessment of Orvilia Development was to identify and document new risks to
- 1734 its mission resulting from addition of a mobility program.
- 1735 The results of the risk assessment informed decisions to Orvilia's mobility deployment that included:
- 1736 implementation of new security mechanisms
- 1737 **•** configuration changes to existing infrastructure
- 1738 updates to security and appropriate-use policies relevant to their mobility program

#### 1739 E.1.2 Task 1-2: Risk Assessment Scope

1740 Identify the scope of the risk assessment in terms of organizational applicability, time frame supported,1741 and architectural/technology considerations.

#### 1742 Organizational Applicability:

- 1743 The scope of this risk assessment was limited to systems impacted by inclusion of a mobility program; it
- 1744 did not include existing information technology (IT) infrastructure to which no impact was anticipated.
- 1745 With their original architecture, Orvilia deployed corporate-owned personally-enabled (COPE) devices.
- 1746 Orvilia employees utilized mobile devices for local and remote work activities and limited personal
- activities (e.g., phone calls, messaging, social applications, and personal emails).
- 1748 With Orvilia's new government contract, this risk assessment also evaluated Orvilia's mobile
- 1749 deployment regarding its ability to access and store government data while meeting applicable
- 1750 information security and privacy requirements.
- 1751 While not directly associated with risk assessment activities, Orvilia will be required to demonstrate
- 1752 compliance with government standards and policies established to improve data security. Therefore,
- 1753 Orvilia needed to determine how compliance with government policy and application of its standards
- 1754 would best align with its strategy to identify, protect again, detect, respond to, and recover from threats
- 1755 related to its mobility program.

#### 1756 **Time Frame Supported:**

- 1757 Because this was the first risk assessment performed by Orvilia, the process was more time-intensive
- than it will be in future risk management cycles. Orvilia completed the initial risk assessment within sixmonths.

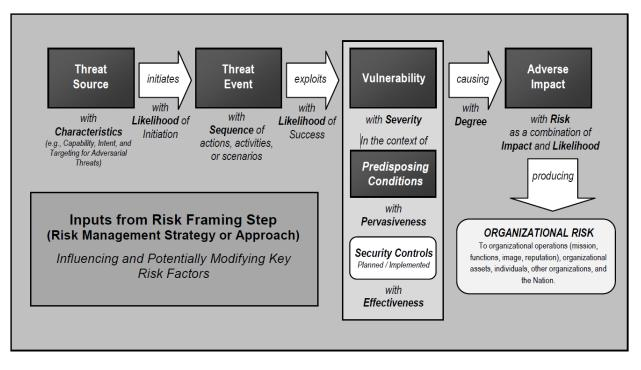
#### 1760 Architectural and Technology Considerations:

- 1761 This risk assessment was scoped to Orvilia's mobile deployment, which constitutes mobile devices used
- to access Orvilia enterprise resources along with any backend IT components used to manage or provide
- 1763 services to those mobile devices.

1764 The following provide an overview of the mobile deployment components involved in the original1765 (current) Orvilia architecture.

- Mobile Device: A mobile device is a small form factor device with a rich operating system, at
   least one wireless network interface, and the ability to run applications. These features are
   considered essential for Orvilia to have portable and efficient access to enterprise data.
- Communication Networks and Data Transmission: Mobile devices will establish connections to the internet by using their cellular or Wi-Fi adapters. As connections may be made to unsecured access points or may traverse untrusted networks, consideration will be given to the risks associated with the security of those connections and the data transmitted over them.
   Additionally, the organization will need to consider risks arising from permitting inbound connections by mobile devices via the internet.
- Public Application Stores: With a COPE deployment strategy, employees will have the option to download any mobile application available from official platform application stores (e.g., Google Play Store). While those platforms analyze applications for malicious behaviors, it is still possible for such applications to exceed Orvilia's needs for user privacy or pose a risk to the devices or data. Therefore, risks from such applications should be included in this assessment.
- Device and Operating System (OS) Vendor Infrastructure: The hardware, firmware, and software that compose each model of mobile device can vary, particularly those from different manufacturers and vendors, which may incorporate technology that is exclusive to their products. It will be important to select devices that demonstrate security mechanisms that align with the organization's risk mitigation strategy. However, risks that are specific to given device components (e.g., chipsets or driver versions) will be out of scope for this assessment.
- Enterprise Systems: If a potentially compromised mobile device can connect to the enterprise, it poses direct risks to any systems it can reach or data it can access. Such systems will reasonably include on-premises mobile application stores, mobile management technologies, email servers, file servers, and intranet web servers. Subsequent compromise of any of these systems may cascade to others not directly reachable by the mobile device. Risks to all such systems by a mobile device should be included in this assessment.
- 1792 E.1.3 Task 1-3: Risk Assessment Assumptions and Constraints
- 1793 Identify the specific assumptions and constraints under which the risk assessment is conducted.
- 1794 Risk assessment assumptions and constraints were developed using a NIST SP 800-30 Revision 1 Generic1795 Risk Model as shown in Figure E-2.

#### 1796 Figure E-2 NIST 800-30 Generic Risk Model



#### 1797 E.1.3.1 Risk Assessment Assumptions

Some of the threats and their resulting risks and impacts span several levels. In cases where these risks
and impacts have several possible levels, it was assumed that Orvilia would document these using a
high-water mark methodology. This assumption of greatest risk then provided the basis for risk
mitigation activities. For example, where the threat risk could pose a moderate, high, or very high
outcome, the very high outcome was selected, and these very high risks were prioritized for mitigation.

#### 1803 E.1.3.2 Risk Assessment Constraints

- 1804 Information regarding the following were used as input for the constraints for the risk assessment.
- 1805 threat sources
- 1806 threat events
- 1807 vulnerabilities and predisposing conditions
- 1808 Iikelihood
- 1809 impacts
- 1810 risk assessment and analysis approaches
- 1811 resources available for the assessment

1812 skills and expertise

#### 1813 Threat Sources

- 1814 Orvilia's executives and managers identified two threat sources as possible concerns. Orvilia's technical 1815 staff were provided security control mappings identified within this guide to help them understand the
- additional security that the example solution could provide to Orvilia as they implemented the example
- 1817 solution.
- 1818 Additionally, due to the cybersecurity-focused scope of the risk assessment, non-adversarial threat
- sources (e.g., unintentional hardware, software, or system design and architecture shortcoming threats)were not considered.
- 1821 As identified in Section E.1.6, Task 2-1: Identify and Characterize Threat Sources of Concern, the risk 1822 assessment identified the following threat sources of concern:
- 1823 Orvilia's competitors
- 1824 nation-state actors
- 1825 Threat Events
- Threat events were described at a high level and in general terms within the risk assessment.
   Similar threat events were combined into a single, broader threat.
- Only those threat events that have been previously observed by an authoritative source were
   considered (e.g., reported as already having occurred by other organizations), drawing primarily
   from the NIST National Cybersecurity Center of Excellence Mobile Threat Catalogue [6].
- Threat events involving exploitation of vulnerabilities within the cellular network, including a
   mobile device's cellular baseband, reasonably exceeded Orvilia's ability to directly identify and
   mitigate them and were not further assessed.
- Threat events involving exploitation of vulnerabilities in low-level hardware, firmware, and
   device controllers reasonably exceeded Orvilia's ability to directly identify and mitigate them
   and were not further assessed.
- Threat events involving exploitation of vulnerabilities in the supply chain reasonably exceeded
   Orvilia's ability to directly identify and mitigate them and were not further assessed.

#### 1839 Vulnerabilities and Predisposing Conditions

- Mobile device vulnerabilities considered during this risk assessment included those in mobile
   operating systems and mobile applications, including third-party software libraries.
- 1842 Vulnerabilities in commonly used noncellular network protocols such as Bluetooth and Wi-Fi
   1843 were considered.

1844 1845		Vulnerabilities related to a potential Enterprise Mobility Management (EMM) system were considered.
1846 1847		Additional information and determinations were made via Appendix F of NIST SP 800-30 Revision 1.
1848	Likeliho	bod
1849	1.1	Likelihood determinations were made via Appendix G of NIST SP 800-30 Revision 1.
1850 1851 1852	Threat	The rating of overall likelihood is derived from the Likelihood of Initiation and Likelihood that Events Result from Adverse Impacts using Table G-5 of Appendix G in NIST SP 800-30 Revision 1 ings of the latter two variables relied heavily on the subjective judgment of Orvilia employees.
1853	Impact	S
1854	1.1	Impact determinations were made via Appendix H of NIST SP 800-30 Revision 1.
1855	Note: R	latings of impact relied heavily on the subjective judgment of Orvilia employees.
1856	Risk As	sessment and Analysis Approaches
1857 1858	1	This risk assessment focused on identifying an initial set of threats to Orvilia's mobile deployment.
1859 1860	1	Approaches for describing threats and their impact were informed by the Adversarial Tactics, Techniques, and Common Knowledge (ATT&CK) Framework [89].
1861 1862	1	The rating of Risk was derived from both the overall likelihood and level of impact using Table I-2 of Appendix I in NIST SP 800-30 Revision 1 [9].
1863	Resou	irces Available for the Assessment
1864 1865	1	Orvilia ensured the appropriate staff with the requisite expertise were available to conduct the assessment within the time allotted.
1866	1.1	Orvilia provided funding for the risk analysis staff.
1867 1868	1	Orvilia staff who conducted the risk assessment had the necessary information systems and software.
1869	Skills a	nd Expertise
1870 1871	1	Risk assessments were conducted by experts leveraging industry best practices and NIST risk assessment frameworks.
1872	E.1.4	Task 1-4: Risk Assessment Threat, Vulnerability, and Impact Sources
1873 1874	Identify assessr	r the sources of descriptive threat, vulnerability, and impact information to be used in the risk nent.

1875 Orvilia used the following methods to identify mobile infrastructure threats, vulnerabilities, and impacts.

#### 1876 *E.1.4.1 Sources of Threats*

1877 This risk assessment identified NIST's Mobile Threat Catalogue (MTC) [6], along with its associated NIST

1878 Interagency Report 8144, Assessing Threats to Mobile Devices & Infrastructure [90], and MITRE's

1879 ATT&CK Mobile Profile [91] as credible sources for threat information. Each entry in the MTC contains 1880 several pieces of information: an identifier, a category, a high-level description, details on its origin,

exploit examples, Common Vulnerabilities and Exposures [92] examples, possible countermeasures, and
 academic references.

1883 MITRE's ATT&CK is a curated knowledge base and model for cyber-adversary behavior. ATT&CK details

1884 specific techniques that can be used by cyber adversaries. Each technique entry typically includes a

- 1885 detailed technical description, mitigations, detection analytics, examples of use by malicious actors, and
- 1886 references. The ATT&CK model organizes these techniques into high-level malicious actor tactical
- 1887 objectives, referred to as tactics. A primary use case for ATT&CK is use by organizations to assess the
- 1888 state of their cybersecurity defenses and prioritize deployment of defensive capabilities. The ATT&CK
- 1889 Mobile Profile describes tactics and techniques specific to the mobile environment.
- 1890 Due to Orvilia's current use of cloud services, it identified the outputs of the Federal Risk and
- 1891 Authorization Management Program [93] and associated NIST SP 800-53 security controls as being in 1892 scope for this risk assessment.

#### 1893 E.1.4.2 Sources of Vulnerabilities

1894 Vulnerabilities are commonly associated with mobile operating systems, device drivers, mobile 1895 applications, and third-party libraries. However, vulnerabilities can be present in any level of the mobile 1896 technology stack. For up-to-date information regarding vulnerabilities, this risk assessment identified 1897 the National Vulnerability Database (NVD) [94] as a credible source of information. The NVD is the U.S. 1898 government repository of standards-based vulnerability management data. Use of NVD was 1899 supplemented by review of individual vendor vulnerability disclosures such as those published in the 1900 Pixel/Nexus Security Bulletins [95] for Android, Apple security updates [96] for iOS, Managing Devices & 1901 Corporate Data on iOS [97], and Android Security Updates [98] for Android-based Samsung devices.

#### 1902 E.1.4.3 Sources of Impacts

This risk assessment identified the scenario described in Section E.1.2 as the primary source of impact
determination information. The scenario identified the following systems as being critical to the
organization's mission:

- 1906 Microsoft Active Directory domain
- 1907 Microsoft Exchange email server

- 1908 timekeeping web application
- 1909 travel support web application
- 1910 corporately owned mobile devices

1911 An example of a successful attack against a mobile device is one that could be used to glean the

1912 credentials for the travel support web application and use them to penetrate the application server.

1913 While Orvilia can absorb minimal downtime to the web application, the attacker could use this position

1914 to gain a foothold in the Orvilia infrastructure to laterally move to more critical systems in the

- 1915 environment, such as the email server. Compromise of the email server would have high impact,
- 1916 possibly causing serious harm to the organization.
- 1917 E.1.5 Task 1-5: Risk Assessment Risk Model and Analytic Approach Identification
- 1918 Identify the risk model and analytic approach to be used in the risk assessment.

In this risk assessment, the analytic approach used qualitative (i.e., subjective) ratings of risk (i.e., very
low, low, moderate, high, and very high). The approach was primarily threat oriented, as described in
section E.1.6.

- 1922 E.1.6 Task 2-1: Identify and Characterize Threat Sources of Concern
- 1923 Identify and characterize threat sources of concern, including capability, intent, and targeting 1924 characteristics for adversarial threats and range of effects for non-adversarial threats.
- 1925 Orvilia examined NIST SP 800-30 Revision 1's Table D-2: Taxonomy of Threat Sources [9] and identified 1926 the following threat sources of concern:
- 1927 Table E-1 Threat Sources of Concern

Identifier	Threat Source	Description	Characteristic
TS-1	Adversarial, Organization, Competitor	Orvilia's competitors seek to exploit dependence on cyber resources, specifically the data entrusted by its customers to increase market share.	Capability, Intent, Targeting
TS-2	Adversarial, Nation-State	Nation-state actors stealing sensitive government data from unsecured devices and infrastructure	Capability, Intent, Targeting

1928 Orvilia produced the following table as output of Task 2-1 to provide relevant inputs to the risk tables. It

1929 identifies the threat sources identified in NIST SP 800-30 Revision 1 with the associated risk rating of

- 1930 capability, intent, and targeting score (using the previously mentioned five-point scale: very low, low,
- 1931 moderate, high, and very high).
- 1932 Orvilia's assessment found that all threat events could be initiated by both threat sources
- 1933 (Organization/Competitor and Nation-State).
- 1934 Capability refers to the level of expertise of the malicious actor. Intent refers to the malicious actor's
- 1935 goal. Targeting refers to the reconnaissance and selection methods performed by the malicious actor.
- 1936 Table E-2 Threat Sources Qualitative Scale

Identifier	Threat Events Relevant to Threat Sources	In Scope	Capability	Intent	Targeting
TS-1	All threat events (Threat Events 1-12)	Yes	High	High	High
TS-2	All threat events (Threat Events 1-12)	Yes	Very High	Very High	Very High

- 1937 E.1.7 Task 2-2: Identify Potential Threat Events
- 1938 Identify potential threat events, relevance of the events, and the threat sources that could initiate the1939 events.
- 1940 The threat events used for the example solution are described below. These threat events describe how 1941 the mobile devices in Orvilia might be compromised by malicious activities. All of the threat events map 1942 to both threat sources identified in Section E.1.6.
- 1943 Orvilia examined the sample tables in NIST SP 800-30 Revision 1—Tables E-1, E-2, E-3, E-4, and E-5—and
- analyzed the sources of mobile threats identified in Task 1-4. Using this process, Orvilia leadershipidentified the following threat events.

## 1946E.1.7.1Threat Event 1—Unauthorized Access to sensitive Information via a Malicious or1947Privacy-Intrusive Application

A mobile application can attempt to collect and exfiltrate any information to which it has been granted
 access. This includes any information generated during use of the application (e.g., user input), user granted permissions (e.g., contacts, calendar, call logs, camera roll), and general device data available to
 any application (e.g., International Mobile Equipment Identity, device make and model, serial number).
 Further, if a malicious application exploits a vulnerability in other applications, the OS, or device

1953 firmware to achieve privilege escalation, it may gain unauthorized access to any data stored on or1954 otherwise accessible through the device.

#### 1955 E.1.7.2 Threat Event 2—Theft of credentials Through an SMS or Email Phishing Campaign

1956 Malicious actors may create fraudulent websites that mimic the appearance and behavior of legitimate 1957 ones and entice users to authenticate to them by distributing phishing messages over short message 1958 service (SMS) or email. Effective use of social engineering techniques such as impersonating an authority 1959 figure or creating a sense of urgency may compel users to forgo scrutiny of the message and proceed to 1960 authenticate to the fraudulent website; it then captures and stores the user's credentials before 1961 (usually) forwarding them to the legitimate website to allay suspicion.

### 1962 E.1.7.3 Threat Event 3—Malicious Applications Installed via URLs in SMS or Email 1963 Messages

1964 Malicious actors may send users SMS or email messages that contain a uniform resource locator (URL) 1965 where a malicious application is hosted. Generally, such messages are crafted using social engineering 1966 techniques designed to dissuade recipients from scrutinizing the nature of the message, thereby 1967 increasing the likelihood they access the URL by using their mobile device. If the URL is accessed, the 1968 device will attempt to download and install the application. Effective use of social engineering by the 1969 attacker will further compel an otherwise suspicious user to grant any trust required by the developer 1970 and all permissions requested by the application. Granting the former facilitates installation of other 1971 malicious applications by the same developer, and granting the latter increases the potential for the 1972 application to do direct harm.

## 1973 E.1.7.4 Threat Event 4—Confidentiality and Integrity Loss due to Exploitation of Known 1974 Vulnerability in the OS or Firmware

1975 When malware successfully exploits a code execution vulnerability in the mobile OS or device drivers, 1976 the delivered code generally executes with elevated privileges and issues commands in the context of 1977 the root user or the OS kernel. This may be enough for some to accomplish their goal, but advanced 1978 malicious actors will usually attempt to install additional malicious tools and to establish a persistent 1979 presence. If successful, the attacker will be able to launch further attacks against the user, the device, or 1980 any other systems to which the device connects. As a result, any data stored on, generated by, or 1981 accessible to the device at that time—or in the future—may be compromised.

#### 1982 E.1.7.5 Threat Event 5—Violation of Privacy via Misuse of Device Sensors

Malicious actors with access (authorized or unauthorized) to device sensors (microphone, camera,
gyroscope, Global Positioning System receiver, and radios) can use them to conduct surveillance. It may
be directed at the user, as when tracking the device location, or it may be applied more generally, as
when recording any nearby sounds. Captured sensor data, such as a recording of an executive meeting,

may be immediately useful to a malicious actor. Alternatively, the data may be analyzed in isolation or in
combination with other data to yield sensitive information. For example, audio recordings of on-device
or proximate activity can be used to probabilistically determine user inputs to touchscreens and
keyboards—essentially turning the device into a remote keylogger.

1991 E.1.7.6 Threat Event 6—Compromise of the Integrity of the Device or Its Network
 1992 Communications via Installation of Malicious EMM/MDM, Network, VPN Profiles,
 1993 or Certificates

1994 Malicious actors who successfully install an EMM/mobile device management (MDM), network, or 1995 virtual private network (VPN) profile or certificate onto a device will gain a measure of additional control 1996 over the device or its communications. Presence of an EMM/MDM profile will allow an attacker to 1997 misuse existing OS application programming interfaces to send the device a wide variety of commands. 1998 This may allow a malicious actor to obtain device information, install or restrict applications, or remotely 1999 locate, lock, or wipe the device. Malicious network profiles may allow a malicious actor to automatically 2000 compel the device to connect to access points under their control to achieve a man-in-the-middle attack 2001 on all outbound connections. Alternatively, VPN profiles assist in the undetected exfiltration of sensitive 2002 data by encrypting it, thus hiding it from network scanning tools. Additionally, malicious certificates may 2003 allow the malicious actor to compel the device to automatically trust connections to malicious web 2004 servers, wireless access points, or installation of applications under their control.

## 2005 E.1.7.7 Threat Event 7—Loss of Confidentiality of Sensitive Information via Eavesdropping 2006 on Unencrypted Device Communications

2007 Malicious actors can readily eavesdrop on communication over unencrypted, wireless networks such as 2008 public Wi-Fi access points, which are commonly provided by coffee shops and hotels. While a device is 2009 connected to such a network, an attacker would gain unauthorized access to any data sent or received 2010 by the device for any session not already protected by encryption at either the transport or application 2011 layers. Even if the transmitted data were encrypted, an attacker would be privy to the domains, internet 2012 protocol addresses, and services (as indicated by port numbers) to which the device connects; such 2013 information could be used in future watering hole attacks or man-in-the-middle attacks against the 2014 device user. Additionally, visibility into network layer traffic enables a malicious actor to conduct side-2015 channel attacks against its encrypted messages, which can still result in a loss of confidentiality. Further, 2016 eavesdropping on unencrypted messages during a handshake to establish an encrypted session with 2017 another host or endpoint may facilitate attacks that ultimately compromise the security of the session.

### 2018E.1.7.8Threat Event 8—Compromise of Device Integrity via Observed, Inferred, or Brute-2019Forced Device Unlock Code

A malicious actor may be able to obtain a user's device unlock code by direct observation, side-channel attacks, or brute-force attacks. Both the first and second can be attempted with at least proximity to the device; only the third technique requires physical access. However, side-channel attacks that infer the unlock code by detecting taps and swipes to the screen can be attempted by applications with access to any peripherals that detect sound or motion (e.g., microphone, gyroscope, or accelerometer). Once the device unlock code has been obtained, a malicious actor with physical access to the device will gain immediate access to any data or functionality not already protected by additional access control mechanisms. Additionally, if the user employs the device unlock code as a credential to any other

#### 2028 systems, the malicious actor may further gain unauthorized access to those systems.

### 2029E.1.7.9Threat Event 9—Unauthorized Access to Backend Services via Authentication or2030Credential Storage Vulnerabilities in Internally Developed Applications

If a malicious actor gains unauthorized access to a mobile device, the malicious actor also has access to
 the data and applications on that mobile device. The mobile device may contain an organization's in house applications and can subsequently gain access to sensitive data or backend services. This could
 result from weaknesses or vulnerabilities present in the authentication or credential storage
 mechanisms implemented within an in-house application.

#### 2036 *E.1.7.10 Threat Event 10—Unauthorized Access of Enterprise Resources from an* 2037 *Unmanaged and Potentially Compromised Device*

2038 An employee who accesses enterprise resources from an unmanaged mobile device may expose the 2039 enterprise to vulnerabilities that may compromise enterprise data. Unmanaged devices do not benefit 2040 from security mechanisms deployed by the organization such as mobile threat defense, mobile threat 2041 intelligence, application vetting services, and mobile security policies. These unmanaged devices limit an 2042 organization's visibility into the state of a mobile device, including if the device is compromised by a 2043 malicious actor. Therefore, users who violate security policies to gain unauthorized access to enterprise 2044 resources from such devices risk providing malicious actors with access to sensitive organizational data, 2045 services, and systems.

#### 2046 E.1.7.11 Threat Event 11—Loss of Organizational Data due to a Lost or Stolen Device

2047 Due to the nature of the small form factor of mobile devices, they are easy to misplace or be stolen. A 2048 malicious actor who gains physical custody of a device with inadequate security controls may be able to 2049 gain unauthorized access to sensitive data or resources accessible to the device.

### 2050 E.1.7.12 Threat Event 12—Loss of Confidentiality of Organizational Data due to Its 2051 Unauthorized Storage to Non-Organizationally Managed Services

2052 If employees violate data management policies by using unmanaged services to store sensitive
 2053 organizational data, the data will be placed outside organizational control, where the organization can
 2054 no longer protect its confidentiality, integrity, or availability. Malicious actors who compromise the

- unauthorized service account or any system hosting that account may gain unauthorized access to thedata.
- Further, storage of sensitive data in an unmanaged service may subject the user or the organization to prosecution for violation of any applicable laws (e.g., exportation of encryption) and may complicate efforts by the organization to achieve remediation or recovery from any future losses, such as those resulting from the public disclosure of trade secrets.

#### 2061 E.1.8 Task 2-3: Identify Vulnerabilities and Predisposing Conditions

- 2062 Identify vulnerabilities and predisposing conditions that affect the likelihood that threat events of2063 concern result in adverse impacts.
- Drawing on the scenario described in Section 3.2.1 of NIST SP 800-30 Revision 1, there existed vulnerabilities and predisposing conditions that increased the likelihood that identified threat events would result in adverse impacts for Orvilia. Each vulnerability or predisposing condition is listed in the table below along with the corresponding threat events.
- The methodology used to rate the level of pervasiveness was qualitative (i.e., subjective) and used a five-point scale.
- 2070 Very High
- 2071 High
- 2072 Moderate
- 2073 Low
- 2074 Very Low

#### 2075 Table E-3 Identify Vulnerabilities and Predisposing Conditions

Vulnerability ID	Vulnerability or Predisposing Condition	Resulting Threat Events	Pervasiveness
VULN-1	Email and other enterprise resources can be accessed from anywhere, and only username/password authentication is required.	TE-2, TE-10, TE- 11	Very High
VULN-2	Public Wi-Fi networks are regularly used by employees for remote connectivity from their corporate mobile devices.	TE-7	Very High

Vulnerability ID	Vulnerability or Predisposing Condition	Resulting Threat Events	Pervasiveness
VULN-3	No EMM/MDM deployment exists to enforce and monitor compliance with security- relevant policies on corporate mobile devices.	TE-1, TE-3, TE-4, TE-5, TE-6, TE-7, TE-8, TE-9, TE- 11, TE-12	Very High

- Note 1: Ratings of the level of pervasiveness were based on the qualitative scale found in Table F-5 of
   Appendix F in NIST SP 800-30 Revision 1 [9].
- 2078 Note 2: Ratings of pervasiveness indicate that the vulnerabilities apply few (i.e., very low), some (i.e.,
- 2079 low), many (i.e., moderate), most (i.e., high), or all (i.e., very high) organizational missions/business
- 2080 functions and processes, or information systems.
- E.1.9 Task 2-4: Determine Likelihood of a Threat and the Likelihood of the ThreatHaving Adverse Impacts
- 2083 Determine the likelihood that threat events of concern result in adverse impacts, considering (i) the
- 2084 characteristics of the threat sources that could initiate the events; (ii) the vulnerabilities/predisposing
- 2085 conditions identified; and (iii) the organizational susceptibility reflecting the
- 2086 safeguards/countermeasures planned or implemented to impede such events.
- In the interest of brevity, the threat events of concern identified in Task 2-2 were limited to thosepresumed to have a foreseeably high likelihood of occurrence.
- The methodology used to identify the likelihood of threats of concern was qualitative (i.e., subjective)and used the following five-point scale.
- 2091 Very High
- 2092 High
- 2093 Moderate
- 2094 Low
- 2095 Very Low

Threat ID	Likelihood of Threat Event Initiation	Likelihood of Threat Event Resulting in Adverse Impacts	Overall Likelihood
TE-1	High	Very High	Very High
TE-2	Very High	High	Very High
TE-3	High	High	High
TE-4	Moderate	Very High	High
TE-5	High	Very High	Very High
TE-6	Moderate	High	Moderate
TE-7	High	High	High
TE-8	Moderate	High	High
TE-9	Moderate	High	Very High
TE-10	High	Very High	Very High
TE-11	Very High	Very High	Very High
TE-12	High	High	High

#### 2096 Table E-4 Likelihood of Threat Events of Concern

2097 Note 1: For the Likelihood of Threat Event Initiation, the ratings translate as follows: Moderate =
 2098 malicious actor is somewhat likely to initiate; High = malicious actor is highly likely to initiate; Very high =
 2099 malicious actor is almost certain to initiate.

2100 **Note 2:** For the Likelihood of Threat Event Resulting in Adverse Impacts, the ratings translate as follows:

- 2101 Moderate = if the threat is initiated, it is somewhat likely to have adverse impacts; High = if the threat is
- initiated, it is highly likely to have adverse impacts; Very high = if the threat is initiated, it is almostcertain to have adverse impacts.
- Note 3: Overall likelihood was calculated based on the qualitative scale found in Table G-3 of Appendix
   G in NIST SP 800-30 Revision 1 [9]. It is derived from both the Likelihood of Threat Event Initiation and

Likelihood of Threat Event Resulting in Adverse Impacts. Because these scales are not true interval
scales, the combined overall ratings do not always reflect a strict mathematical average of the two
ratings.

#### 2109 E.1.10 Task 2-5: Determine the Extent of Adverse Impacts

2110 Determine the adverse impacts from threat events of concern considering (i) the characteristics of the

2111 threat sources that could initiate the events; (ii) the vulnerabilities/predisposing conditions identified;

and (iii) the susceptibility reflecting the safeguards/countermeasures planned or implemented to impede
such events.

- 2114 Threat events with a high potential for adverse impacts were then identified in our specific scenario.
- The methodology used to determine the extent of adverse impacts was qualitative (i.e., subjective) and used the following five-point scale.
- 2117 Very High
- 2118 High
- 2119 Moderate
- 2120 Low
- 2121 Very Low
- 2122 Table E-5 Potential Adverse Impacts

Threat ID	Type of Impact	Impact Affected Asset	Maximum Impact
TE-1	Harm to Operations, Assets, Individuals	Inability, or limited ability, to perform missions/business functions in the future Damage to or loss of information systems or networks	High
TE-2	Harm to Operations, Other Organizations	Inability, or limited ability, to perform missions/business functions in the future	High
TE-3	Harm to Operations, Assets	Inability, or limited ability, to perform missions/business functions in the future	High

Threat ID	Type of Impact	Impact Affected Asset	Maximum Impact
		Damage to or loss of information systems or networks	
TE-4	Harm to Operations, Assets	Inability, or limited ability, to perform missions/business functions in the future	High
		Damage to or loss of information systems or networks	
TE-5	Harm to Operations, Assets,	Inability, or limited ability, to perform missions/business functions in the future	High
	Individuals	Damage to or loss of information systems or networks	
		Loss of personally identifiable information	
TE-6	Harm to Operations, Assets, Other	Inability, or limited ability, to perform missions/business functions in the future	Very High
	Organizations	Damage to or loss of information systems or networks	
		Damage to reputation (and hence future or potential trust relationships)	
TE-7	Harm to Operations, Assets	Inability, or limited ability, to perform missions/business functions in the future	High
	100000	Damage to or loss of information systems or networks	
TE-8	Harm to Operations, Assets	Inability, or limited ability, to perform missions/business functions in the future	High
		Damage to or loss of information systems or networks	
TE-9	Harm to Operations, Assets	Inability, or limited ability, to perform missions/business functions in the future	High

Threat ID	Type of Impact	Impact Affected Asset	Maximum Impact
		Damage to or loss of information systems or networks	
TE-10	Harm to Operations, Assets	Inability, or limited ability, to perform missions/business functions in the future	High
		Damage to or loss of information systems or networks	
TE-11	Harm to Operations, Assets,	Inability, or limited ability, to perform missions/business functions in the future	High
	Individuals	Damage to or loss of information systems or networks	
		Damage to reputation (and hence future or potential trust relationships)	
		Loss of personally identifiable information	
TE-12	Harm to Operations, Assets, Other	Inability, or limited ability, to perform missions/business functions in the future	High
	Organizations, Individuals	Damage to or loss of information systems or networks	
		Loss of personally identifiable information	
		Damage to reputation (and hence future or potential trust relationships)	

Note 1: Ratings of maximum impact were based on the qualitative scale found in Appendix H, Table H-3
in NIST SP 800-30 Revision 1 [9].

2125 **Note 2:** Ratings of maximum impact indicate the threat event could be expected to have negligible (i.e.,

very low risk), limited (i.e., low), serious (i.e., moderate), severe or catastrophic (i.e., high), or multiple

2127 severe or catastrophic effects (i.e., very high).

2128 Note 3: For specific examples of types of impact, see Appendix H of NIST SP 800-30, Revision 1 [9].

## 2129 E.1.11 Task 2-6: Determine Risk to Organization

- 2130 Determine the risk to the organization from threat events of concern considering (i) the impact that 2131 would result from the events; and (ii) the likelihood of the events occurring.
- 2132 In the interest of brevity, the threat events of concern identified in Task 2-2 were limited to those
- presumed to have a foreseeably high likelihood of occurrence and high potential for adverse impact inOrvilia's specific scenario.

### 2135 Threat Source Characteristics

- 2136 This table summarizes the risk assessment findings.
- 2137 The methodology used to identify risk to organization was qualitative (i.e., subjective) and used the
- 2138 following five-point scale.
- 2139 Very High
- 2140 High
- 2141 Moderate
- 2142 Low
- 2143 Very Low

### 2144 Table E-6 Summary of Risk Assessment Findings

Threat Event	Vulnerabilities, Predisposing Conditions	Overall Likelihood	Level of Impact	Risk
TE-1: Unauthorized access to sensitive information via a malicious or privacy-intrusive application	VULN-3	Very High	High	High
TE-2: Theft of credentials through an SMS or email phishing campaign	VULN-1	Very High	High	High
TE-3: Malicious applications installed via URLs in SMS or email messages	VULN-3	High	High	High
TE-4: Confidentiality and integrity loss due to exploitation of known vulnerability in the OS or firmware	VULN-3	High	High	High

Threat Event	Vulnerabilities, Predisposing Conditions	Overall Likelihood	Level of Impact	Risk
TE-5: Violation of privacy via misuse of device sensors	VULN-3	Very High	High	High
TE-6: Compromise of the integrity of the device or its network communications via installation of malicious EMM/MDM, network, VPN profiles, or certificates	VULN-3	Moderate	Very High	High
TE-7: Loss of confidentiality of sensitive information via eavesdropping on unencrypted device communications	VULN-2	High	High	High
TE-8: Compromise of device integrity via observed, inferred, or brute-forced device unlock code	VULN-3	High	High	High
TE-9: Unauthorized access to backend services via authentication or credential storage vulnerabilities in internally developed applications	VULN-3	Very High	High	High
TE-10: Unauthorized access of enterprise resources from an unmanaged and potentially compromised device	VULN-1	Very High	High	High
TE-11: Loss of organizational data due to a lost or stolen device	VULN-3	Very High	High	High
TE-12: Loss of confidentiality of organizational data due to its unauthorized storage in non- organizationally managed services	VULN-3	High	High	High

2145 Note 1: Risk is stated in qualitative terms based on the scale in Table I-2 of Appendix I in NIST SP 800-30
2146 Revision 1 [9].

2147 Note 2: The risk rating itself is derived from both the overall likelihood and level of impact using Table I-

- 2148 2 of Appendix I in NIST SP 800-30 Revision 1 [9]. Because these scales are not true interval scales, the
- 2149 combined overall risk ratings from Table I-2 do not always reflect a strict mathematical average of these
- 2150 two variables. This is demonstrated in the table above in which levels of Moderate weigh more heavily
- 2151 than other ratings.
- 2152 Note 3: Ratings of risk relate to the probability and level of adverse effect on organizational operations,
- organizational assets, individuals, other organizations, or the nation. Per NIST SP 800-30 Revision 1,
- adverse effects (and the associated risks) range from negligible (i.e., very low risk), limited (i.e., low),
- serious (i.e., moderate), severe or catastrophic (i.e., high), to multiple severe or catastrophic effects (i.e.,
- 2156 very high).

## 2157 Appendix F Privacy Risk Assessment

This section describes the privacy risk assessment conducted on Orvilia's enterprise security
architecture. To perform the privacy risk assessment, the National Institute of Standards and Technology
(NIST) Privacy Risk Assessment Methodology (PRAM) was used, a tool for analyzing, assessing, and
prioritizing privacy risks to help organizations determine how to respond and select appropriate

solutions. The PRAM can also serve as a useful communication tool to convey privacy risks within an

2163 organization. A blank version of the PRAM is available for download on NIST's website [43].

- 2164 The PRAM uses the privacy risk model and privacy engineering objectives described in NIST Internal
- 2165 Report 8062, An Introduction to Privacy Engineering and Risk Management in Federal Systems [44], to

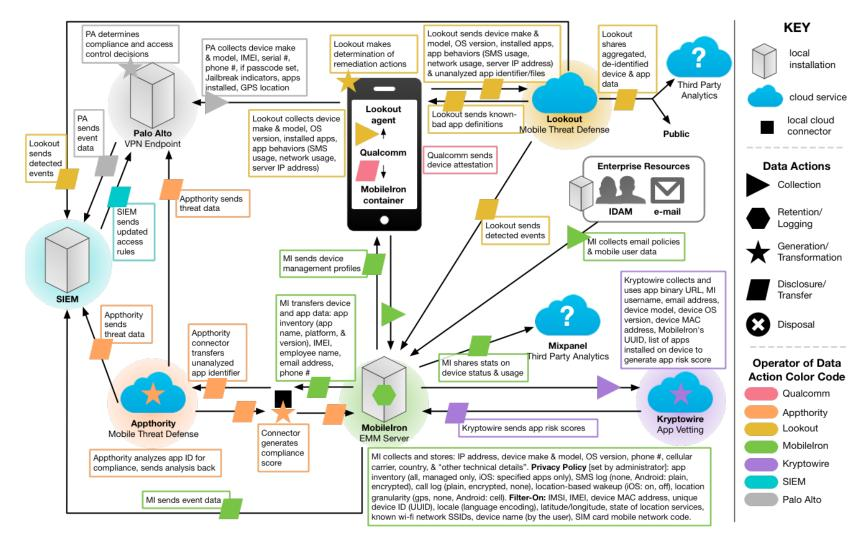
analyze potential problematic data actions. Data actions are any system operations that process

2167 personally identifiable information (PII). Processing can include collection, retention, logging, analysis,

- 2168 generation, transformation or merging, disclosure, transfer, and disposal of PII. A problematic data
- 2169 action is one that could cause an adverse effect for individuals.
- 2170 The PRAM begins with framing the business objectives for the system, including the organizational
- 2171 needs served, and framing organizational privacy governance, including identification of privacy-related
- 2172 legal obligations and commitments to principles or other organizational policies. Next, create a data
- 2173 map to illustrate the data actions performed by the system and the PII processed by the data actions.
- These data actions, the PII being processed, and the contextual factors that describe the circumstances
- surrounding the system's processing of PII serve as inputs to the risk analysis. Then, assess the
- 2176 probability that a data action will become problematic for individuals, assess the secondary costs
- absorbed by the organization from a data action creating a problem for individuals, and use likelihood
- and impact calculations to determine the total estimated risk per data action. Finally, list potential
- 2179 mitigating technical and policy controls for the identified risks. The output from the PRAM activities
- 2180 resulted in the information contained in Figure F-1.

#### DRAFT

### 2181 Figure F-1 PRAM Data Map for Orvilia's Enterprise Security Architecture



As an output of the Orvilia PRAM, we identified three broad data actions with the potential to create

2183 problems for individuals and relevant mitigations. Some mitigations listed under a particular data action

2184 may provide privacy benefits to individuals beyond the scope of that data action. We also identified

overarching training and support controls that can help mitigate risks associated with all three of thesedata actions.

- 2187 While a security information and event management (SIEM) capability was not used in the reference
- 2188 implementation, SIEMs, as discussed here, can be extremely beneficial in understanding the privacy
- 2189 implications of the mobile device security data being logged, aggregated, and stored.

## 2190 F.1 Data Action 1: Blocking Access and Wiping Devices

2191 Devices that might pose a risk to the organization's security posture can be blocked from accessing

enterprise resources or wiped and reset to factory setting defaults. Options are outlined in the followingsections for how this might be accomplished.

## 2194 F.1.1 Potential Problem for Individuals

In a corporate-owned personally-enabled or bring your own device environment, employees are likely to
use their devices for both personal and work-related purposes. Therefore, in a system that features the
capability to wipe a device entirely, there could be an issue of employees losing personal data—and
employees may not even expect this possibility. A hypothetical example would be that an Orvilia
employee stores pictures of their newborn child on their mobile device, but these photos are lost when

2200 their device is wiped after anomalous activity is detected.

### 2201 F.1.2 Mitigations

### 2202 Block access instead of wiping devices.

As an alternative to wiping data entirely, devices can be blocked from accessing enterprise resources, for example, until an unapproved application is removed. This temporary blocking of access helps ensure an individual will not lose personal data through a full wipe of a device. Taking this approach may help bring the system's capabilities into alignment with employees' expectations about what can happen to their devices, especially if they are unaware that devices can be wiped by administrators providing for greater *predictability* in the system.

 Related mitigation: If this approach is taken, remediation processes should also be established and communicated to employees. It is important to have a clear remediation process in place to help employees regain access to resources on their devices at the appropriate time. It is equally important to clearly convey this remediation process to employees. A remediation process provides greater manageability in the system supporting employees' ability to access resources.
 If well communicated to employees, this also provides greater predictability, as employees will know the steps involved in regaining access.

### 2216 Enable only selective wiping.

- 2217 An alternative mitigation option for wiping is to specify the information to be wiped. Performing a
- 2218 selective wipe is an option that only removes enterprise data from the device instead of being a full
- 2219 factory reset. When configured this way, a wipe preserves employees' personal configurations,
- applications, and data while removing only the corporate configurations, applications, and data. Within
- 2221 the example solution, this option is available for iOS devices.
- 2222 Advise employees to back up the personal data maintained on devices.
- 2223 If device wiping remains an option for administrators, encourage employees to perform regular backups
- 2224 of their personal data to ensure it remains accessible in case of a wipe.

### 2225 Limit staff with the ability to perform wipes or block access.

Limit staff with the ability to perform a wipe to only those with that responsibility by using role-based
access controls. This can help decrease the chances of accidentally removing employee data or blocking
access to resources.

## 2229 F.2 Data Action 2: Employee Monitoring

The assessed infrastructure offers Orvilia a number of security capabilities, including reliance on
 comprehensive monitoring capabilities, as noted in Section 4, Architecture. A significant amount of data

relating to employees, their devices, and their activities is collected and analyzed by multiple parties.

## 2233 F.2.1 Potential Problem for Individuals

2234 Employees may not be aware that their interactions with the system are being monitored and may not

2235 want this monitoring to occur. Collection and analysis of information might enable Orvilia or other

- 2236 parties to craft a narrative about an employee based on their interactions with the system, which could
- lead to a power imbalance between Orvilia and the employee and loss of trust in the employer if the
- 2238 employee discovers unanticipated monitoring.

## 2239 F.2.2 Mitigations

### 2240 Limit staff with ability to review data about employees and their devices.

- 2241 This may be achieved using role-based access controls and by developing organizational policies to limit
- how employee data can be used by staff with access to that data. Access can be limited to any
- 2243 dashboard in the system containing data about employees and their devices but is most sensitive within
- the mobile management dashboard, which is the hub for data about employees, their devices, and
- threats. Minimizing access to sensitive information can enhance *disassociability* for employees using thesystem.

### 2247 Limit or disable collection of specific data elements.

- 2248 Conduct a system-specific privacy risk assessment to determine what elements can be limited. Consider
- the configuration options for intrusive device features, such as location services, application inventory
- 2250 collection, and location-based wake-ups. When collecting application inventory data, ensure that
- information is gathered only from applications installed from the organization's corporate application
- store. While these administrative configurations may help provide for disassociability in the system,
- there are also some opportunities for employees to limit the data collected.
- 2254 Organizations may allow their employees to manage certain aspects and configurations of their device.
- 2255 For example, employees may be able to disable location services in their device OS to prevent collection
- of location data. Each of these controls contributes to reducing the number of attributes collected
- 2257 regarding employees and their mobile devices. This reduction of collected data limits administrators'
- 2258 ability to associate information with specific individuals.

### Dispose of PII.

- Disposal of PII after an appropriate retention period can help reduce the risk of entities building profiles of individuals. Disposal can also help bring the system's data processing into alignment with employees' expectations and reduce the security risk associated with storing a large volume of PII. Disposal may be particularly important for certain parties in the system that collect a larger volume of data or more sensitive data. Disposal may be achieved using a combination of policy and technical controls. Parties in
- the system may identify what happens to data, when, and how frequently.

## 2266 F.3 Data Action 3: Data Sharing Across Parties

The infrastructure involves several parties that serve different purposes supporting Orvilia's security objectives. As a result, there is a significant flow of data about individuals and their devices occurring across various parties. This includes sharing device and application data publicly and with third-party analytics services, and includes sharing device status and usage with third-party analytics.

## 2271 F.3.1 Potential Problems for Individuals

2272 Data transmission about individuals and their devices among a variety of different parties could be 2273 confusing for employees who might not know who has access to different information about them. If 2274 administrators and co-workers know what colleague is conducting activity on his or her device that 2275 triggers security alerts, it could cause employee embarrassment or emotional distress. This information 2276 being revealed and associated with specific employees could also lead to stigmatization and even impact 2277 Orvilia upper management in their decision-making regarding the employee. Further, clear text 2278 transmissions could leave information vulnerable to attackers and the unanticipated release of 2279 employee information.

### 2280 F.3.2 Mitigations

### 2281 Use de-identification techniques.

De-identification of data helps decrease the chances that a third party is aggregating informationpertaining to one specific individual. While de-identification can help reduce privacy risk, there are

residual risks of reidentification. De-identification techniques may be applied to aggregated data before

sharing it with third-party analytics and publicly.

### 2286 Use encryption.

- 2287 Encryption decreases the chances of insecurity of information transmitted between parties.
- 2288 Organizations should keep this in mind when considering how their enterprise data is transmitted and
- stored. Mobile security systems share mobile device and application data with one another to optimize
- 2290 efficiency and leverage data to perform security functions. This data may include application inventory
- and employee name, email address, and phone number. Some systems offer multiple encryption
- 2292 options that allow an organization to choose the encryption level necessary for the type of data that is
- stored or transmitted.

2303

### 2294 Limit or disable access to data.

- 2295 Conduct a system-specific privacy risk assessment to determine how access to data can be limited. Using
- access controls to limit staff access to compliance information, especially when associated with
- 2297 individuals, is important in preventing association of specific events with particular employees, which
- 2298 could cause embarrassment. Some mobile security systems offer options for restricting the amount of
- 2299 employee information that an administrator can access. These options may include hiding an
- 2300 employee's username and email address from the administrator console. Mobile application
- 2301 information may also include employee information. Organizations should consider how their mobile
- 2302 security systems hide application names, application binary analysis details, network names service set
- 2304 Limit or disable collection of specific data elements.
- 2305 Conduct a system-specific privacy risk assessment to determine what elements can be limited.
- 2306 Identifying the employee information collected and determining what data elements are stored assist in
- assessing the privacy risk of mobile security systems. Organizations should consider the mobile security
- 2308 system's ability to limit or reduce collection and storage of employee information, such as username,
- 2309 email address, Global Positioning System location, and application data.

identifier, and network analysis details from administrators.

### 2310 Use contracts to limit third-party data processing.

- 2311 Establish contractual policies to limit data processing by third parties to only the processing that
- 2312 facilitates delivery of security services, and no data processing beyond those explicit purposes.

#### F.4 Mitigations Applicable Across Various Data Actions 2313

2314 Several mitigations provide benefits to employees pertaining to all three data actions identified in the privacy risk assessment. These training and support mitigations can help Orvilia appropriately inform 2315 2316 employees about the system and its data processing.

2317 Mitigations:

#### 2318 Provide training to employees about the system, parties involved, data processing, and administrative 2319 actions that can be taken.

- 2320 Training sessions can also highlight any privacy-preserving techniques used, such as for disclosures to
- 2321 third parties. Training should include confirmation from employees that they understand the actions
- 2322 that can be taken on their devices and the consequences—whether this involves blocking access or
- 2323 wiping data. Employees may also be informed of data retention periods and when their data will be
- 2324 disposed of. This can be more effective than simply sharing a privacy notice, which research has shown
- 2325 that individuals are unlikely to read.

#### 2326 Provide ongoing notifications or reminders about system activity.

- 2327 This can be achieved using push notifications, similar to those pictured in screenshots in Appendix G,
- 2328 Threat Event 6, to help directly link administrative actions on devices to relevant threats and help
- 2329 employees understand why an action is being taken. Notifications of changes to policies can help
- 2330 increase system predictability by setting employee expectations appropriately with the way the system
- 2331 processes data and the resulting actions.

#### 2332 Provide a support point of contact.

- 2333 By providing employees with a point of contact in the organization who can respond to inquiries and
- concerns regarding the system, employees can gain a better understanding of the system's processing of 2334 2335 their data, which enhances predictability.

## 2336 Appendix G Threat Event Test Information

Detailed information and screenshots for some of this practice guide's threat events and their testingresults are provided below.

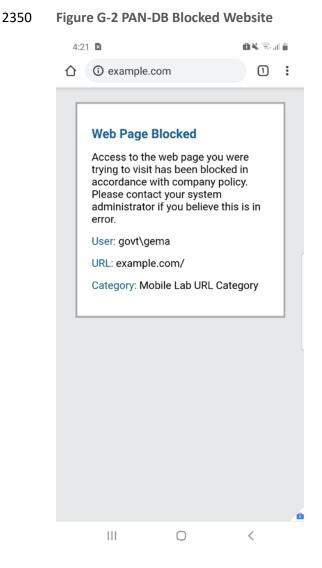
## G.1 Threat Event 1—Unauthorized Access to Sensitive Information via a Malicious or Privacy-Intrusive Application

- 2341 A part of Threat Event 1's testing conclusions is shown in the following screen capture, where the
- 2342 calendar access permission is being set to a risk score of 10. This allows MobileIron to automatically
- 2343 apply the mobile threat protection high-risk label to the device and guarantine the device until the
- 2344 privacy-intrusive application is removed.
- 2345 Figure G-1 Setting a Custom Risk Level in Appthority



# G.2 Threat Event 2—Theft of Credentials Through a Short Message Service (SMS) or Email Phishing Campaign

Threat Event 2's outcome is shown in the following screen capture, where PAN-DB is blocking a website manually added to the malicious uniform resource locator (URL) database.

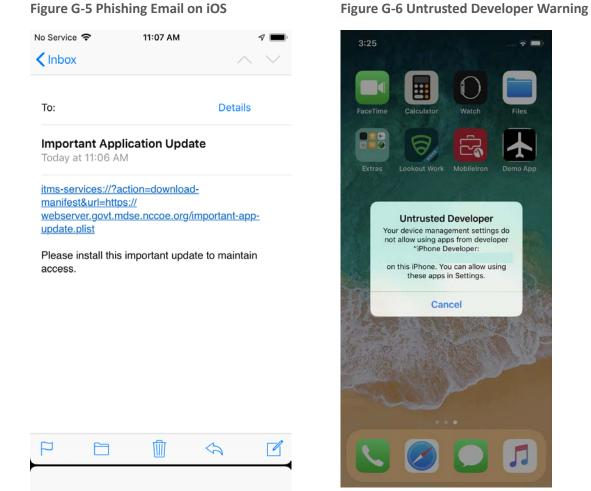


# G.3 Threat Event 3—Malicious Applications Installed via URLs in SMS or Email Messages

- 2353 The following screenshots demonstrate enabling the Unknown Sources toggle and installing an
- application through a link in an email message.

gure G-3 Lock Screen a	ina Security	Figure G-4 Phishing Email on Android				
9 🖬 🧌 🛔 🤽 📂	🔌 💲 🛧 51% 🛢 3:25 PM		<b>¥</b> ଲି.	ıl 94% 🛢 12::	7 PN	
< LOCK SCREEN A	ND SECURITY	÷		Î	)	
Work profile fingerp	rints	Important Up	date Inbox		,	
Work profile notification		(A) to me 12:27 PM V	ïew details	4		
Fingerprints		Please click the be application necess			ant	
Samsung Pass Use biometric authentica easily and securely.	tion to verify your identity	https://webserver. nccoe.org/apps/a	govt.mdse.	-		
Unknown sources Allow installation of apps other than the Play Store						
Secure startup Protect your phone by us your phone turns on.	ng a screen lock when					
Encrypt SD card No SD card inserted		<b>•</b>	~	-		
Other security setti Change other security se security updates and cre		Reply	Reply all	Forwa	ard	

### Figure G-5 depicts the iOS test activity of receiving an email containing a link to an application from a non-Apple App Store source.



### Figure G-5 Phishing Email on iOS

After the application is installed, an untrusted developer notice appears as shown in Figure G-6 when 2357

- the user attempts to launch the application. 2358
- 2359 Figure G-7 shows Lookout's ability to detect application signing certificates that have been trusted on a
- 2360 device by the user to execute applications from sources other than Apple's App Store.

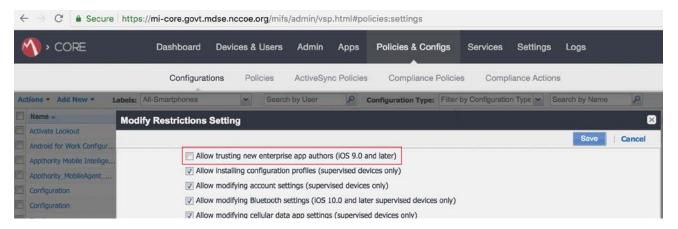
### 2361 Figure G-7 Application Signing Certificates

Low Risk Cont	figuration Issue					
ISSUE STATUS	RISK	ISSUE TYPE	USER	DWELL TIME		
M Active	🕕 Low	🔅 Configuration	-	Days H M S 123 21:23:12		
DEVICE DETAILS		CLASSIFICATION		FAMILY NAME		
iPhone X View device >		Non-App Store Signer		iPhone Developer: MITRE (XXXXXXXXXX)		
		CLASSIFICATION DESCRIPTIO	DN .			
		This device has explicitly trusted a developer in a way that allows this developer to install any number of apps on this device without going through the standard Apple App Store or beta approval process. Apps installed this way may possibly be harmful. This device may also be testing an app under development. If you believe this developer does not pose a risk to your organization, you may allow it to be trusted.				
		Allow non-App Store s	igner			
Configuration An	nomalies					
ANOMALY					DESCRIPTION	
Non-App Store Sigr	her				-	

- 2362 The following screenshots depict an attempt to install and run the unauthorized demo application on an
- iOS device with the allowEnterpriseAppTrust policy restriction set to false by an Enterprise Mobility
- 2364 Management (EMM) system. The user is not able to trust the developer when the policy restriction is2365 active, and hence the application will not run.

NIST SP 1800-21B: Mobile Device Security: Corporate-Owned Personally-Enabled

#### 2366 Figure G-8 Restriction Setting Modification Screen



2367 Figure G-9 Unable to Trust Developer

3:25	🗢 🗩
Cevice Management	
Apps from developer "iPhone Develop on this iPhone and will not run until the trusted.	are not trusted
Some restrictions are enforced by "NO	CCOE"
APPS FROM DEVELOPER "IPHONE DE	VELOPER:
Lemo App	Verified

### 2368 Android Device Testing

- 2369 On Android devices, applications cannot be installed from sources other than the Google Play Store
- 2370 unless the Unknown Sources setting is enabled in the device's security settings. Lookout can identify
- 2371 when the Unknown Sources setting has been enabled and can communicate this information to
- 2372 MobileIron to enable automated response actions, such as blocking device access to enterprise
- 2373 resources until the situation is resolved. However, even if Unknown Sources is disabled, it is possible
- that the setting was previously enabled and that unauthorized applications were installed at that time.
- 2375 Figure G-10 shows Lookout's ability to detect Android devices with Unknown Sources enabled.

2376 Figure G-10 Unknown Sources Detection

🛜 Lookout	SM-G930V 🖋					DEACTIVATE	DELETE
🛅 Dashboard							
▲ Issues	STATUS USE	R	DEVICE TYPE	MDM	CONNECTION		
	Jecured		- SW 0550V	a mobileron	2 minutes ago		
Devices							
👪 Apps	Issues						
Policies	STATUS \$		ISSUE	DETECTED	Ŷ		
	There are no issues.						
🌣 System							
🖬 Support							
	Configuration						
	Lock Screen	Enabled		Device Encryption	Enabled		
	Developer Mode	Enabled		Unknown Sources	Allowed		
	USB Debugging	Enabled					

# G.4 Threat Event 4—Confidentiality and Integrity Loss due to Exploitation of Known Vulnerability in the Operating System or Firmware

2379 Figure G-11 demonstrates Lookout's ability to identify known vulnerabilities to which unpatched iOS and

2380 Android devices are susceptible. Figure G-12 shows the patch level of the device.

2381 Figure G-11 Vulnerability Identification

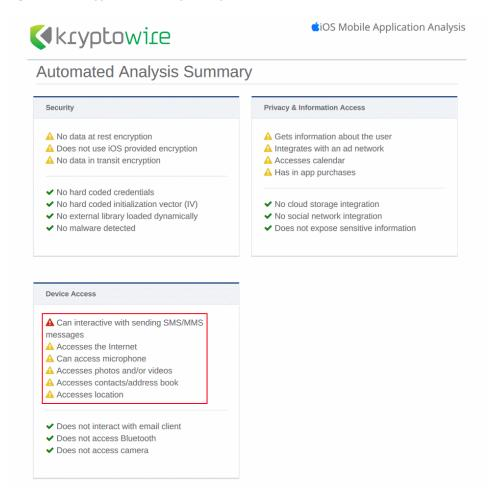
••• < > •••		app.lookout.com Ĉ	ð Ø
🗟 Lookout	iOS 11.2.1.0		
Dashboard			
▲ Issues	RELEASE DATE Dec 13, 2017	7	
Devices	Vulnerability summary		
👥 Apps	VULNERABILITY CVE SEVERITY		
Policies	Critical severity vulnerabilities	4	
	High severity vulnerabilities	43	
🌣 System	Medium severity vulnerabilities	12	
1948 - CA	Low severity vulnerabilities	1	
🖬 Support	Unknown severity vulnerabilities	s 45	
	Vulnerability details		
	CVE ID 💠 DESCRIPTIO	ом	CVE SEVERITY 🖨
	CVE-2018-4115 A configura Preferences	ution profile may incorrectly remain in effect after removal in System S	Critical
	CVE-2018-4110 Cookies ma	ay unexpectedly persist in web app in Web App	Critical
	CVE-2018-4148 A remote at	ttacker may be able to execute arbitrary code in Telephony	Critical
MP NIST - National Institute of	CVE-2018-4124 Processing	a maliciously crafted string may lead to heap corruption in CoreText	Critical

2382 Figure G-12 Patch Level Display

	≣ app.lookout.com C	ð 0
🗟 Lookout	Android Security Patch Level 2017-08-01	
Dashboard		
▲ Issues	RELEASE DATE Aug 7, 2017	
Devices	Vulnerability summary	
# Apps	VULNERABILITY CVE SEVERITY	
Policies	Critical severity vulnerabilities 261	
# Data	High severity vulnerabilities 286 Medium severity vulnerabilities 68	
🌣 System	Low severity vulnerabilities 1	
D Support	Unknown severity vulnerabilities 70	
	Vulnerability details	
	CVE ID & DESCRIPTION	CVE SEVERITY 🗘
	CVE-2017-13208 Remote code execution in System	Critical
	CVE-2017-13179 Remote code execution in Media framework	Critical
	CVE-2017-13177 Remote code execution in Media framework	Critical
NIST - National	CVE-2017-13178 Remote code execution in Media framework	Critical
MP Institute of	CVE-2017-13160 Remote code execution in System	Critical

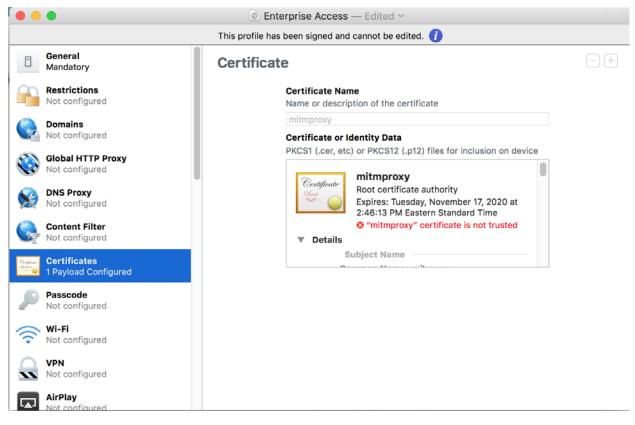
## 2383 G.5 Threat Event 5—Violation of Privacy via Misuse of Device Sensors

- 2384 The following screenshot depicts a Kryptowire application analysis report and the reported permissions
- 2385 that this application was requesting.
- 2386 Figure G-13 Kryptowire Analysis Report



- 2387 G.6 Threat Event 6—Compromise of the Integrity of the Device or Its
- 2388 Network Communications via Installation of Malicious EMM/Mobile
- 2389 Device Management, Network, Virtual Private Network (VPN) Profiles,
- 2390 or Certificates
- 2391 The configuration profile used for configuring and testing Threat Event 6 is shown in Figure G-14.

### 2392 Figure G-14 Configuration Profile Example



- 2393 Figure G-15 shows the email containing a malicious device configuration profile, and Figure G-16 shows
- the warning displayed to the user when attempting to mark the malicious certificate as a trusted root.

Settings 🔶 奈 🎋 12:40 Pl	M 7 🗩	★ 12:42	
mdstest mdstest	MM	About Certificate Tru	st Settings
To: mdstest mdstest	Details		0.047
mportant Update for En Access	terprise	Trust Store Version	2017(
oday at 12:40 PM		ENABLE FULL TRUST FOR RO	OT CERTIFICATES
Please install the attached	d important update	mitmproxy	
Enterpriseobileconfig		Learn Root Cert Warning: enabling th websites will allow thi any private data se	is certificate for rd parties to viev
7.5 KB		Cancel	Continue

Figure G-15 Configuration Profile Phishing Email Figure G-16 Root Certificate Authority

1





- 2396 Browse to a hypertext transfer protocol secure (https) website from the mobile device and observe
- 2397 whether the content has been reversed. Figure G-17 illustrates that the man-in-the-middle attack on a
- 2398 Transport Layer Security-protected connection was successful.
- 2399 The following screenshots demonstrate a man-in-the-middle attack on Android.

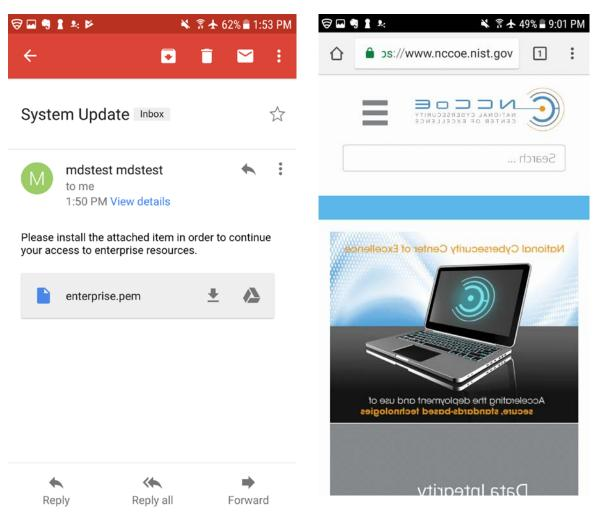


Figure G-18 Certificate Phishing Email

### Figure G-19 Reversed Web Page

2400 Man-in-the-middle attack is detected by Lookout as shown in Figure G-20.

### 2401 Figure G-20 Network Attack Detected



# G.7 Threat Event 7—Loss of Confidentiality of Sensitive Information via Eavesdropping on Unencrypted Device Communications

2404 The following screenshot shows Appthority detecting an application sending data unencrypted.

### 2405 Figure G-21 Unencrypted Data Transfer

		Analysis Status complete Submission Received 04/01/2019 20:07:34 Last Report Update 04/01/2019 20:12:28	MD5 Hash SHA-1 Hash	
GENERAL IN Platform Android	NFO Version	Package Name		ТОР
Market Category	File Type APK	Developer		
THREATS				ТОР
Active		Risk Inactive		Risk
Sends Data Unencry	nted	<b>a</b>		

# G.8 Threat Event 8—Compromise of Device Integrity via Observed, Inferred, or Brute-Forced Device Unlock Code

2408 MobileIron applies a policy to the devices to enforce a mandatory personal identification number and

2409 device-wipe capability. Lookout reports devices that have the lock screen disabled.

Ξ app.lookout.com 🗟 Lookout Configuration Lock Screen Disabled Dashboard **Device Encryption** Disabled **A** Issues Devices Software Apps OS iOS 11.2.1 **OS Version** Policies

### 2410 Figure G-22 Lock Screen Disabled Detection Notice

### 2411 G.9 Threat Event 9—Unauthorized Access to Backend Services via 2412 Authentication or Credential Storage Vulnerabilities in Internally

## Authentication or Credential Storage Vulnerabilities in Internally Developed Applications

As shown in Figure G-23, Appthority recognized that an application used hard-coded credentials. The

2415 application's use of hard-coded credentials could introduce vulnerabilities if the hard-coded credentials

2416 were used for access to enterprise resources by unauthorized entities or for unauthorized actions.

### 2417 Figure G-23 Hard-Coded Credentials

APPTHORITY RISK SC		Analysis Status complete Submission Received 05/08/2018 11:30:08 Last Report Update 05/08/2018 13:14:52	MD5 Hash SHA-1 Hash	
GENERAL IN	NFO			ТОР
Platform iOS	Version 5.37	Package Name		
Market Category Productivity	File Type IPA	Developer		
THREATS				ТОР
Active		Risk Inactive		Risk
Sends Data Unencry	oted			
Uses Hardco	oded Credentials	7		
Accesses Location				

## 2418 G.10 Threat Event 10—Unauthorized Access of Enterprise Resources from 2419 an Unmanaged and Potentially Compromised Device

- 2420 The following two screenshots depict the inability to connect to the GlobalProtect VPN without the
- 2421 proper client certificates, obtainable only through enrolling the device in MobileIron.

Figure 0-24 No certificates Found on Android	Figure 0-25 NO	certificates round of
GlobalProtect	10:20	🕈 🖿
What's your portal		Info
address?	Status	Disconnected
Address	WARNINGS/ERRORS	
No certificates found GlobalProtect has requested a certificate. Agreeing to this request will allow the applica- tion to use this certificate with servers from now on. The requesting server has been recog- nized as vpn.govt.mdse.nccoe.org:443. Only agree to this request if you trust the application. + Install certificate	Required client certificate your IT administrator.	e not found. Please contact
Cancel		
CONNECT	A 10	<b>≂</b> 0 ?
III O <	Home Status	Messages Help

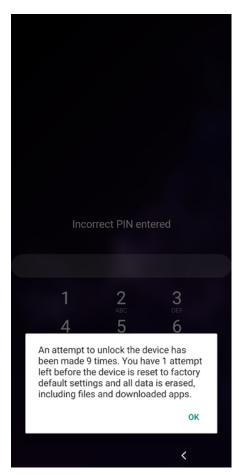
### Figure G-24 No Certificates Found on Android

### Figure G-25 No Certificates Found on iOS

#### G.11Threat Event 11—Loss of Organizational Data due to a Lost or Stolen 2422 **Device** 2423

- This screenshot depicts the final warning before Android factory-resets the device. In the event the 2424
- 2425 device was stolen, all corporate data would be removed from the device after one more failed unlock 2426 attempt, thwarting the malicious actor's goal.

### 2427 Figure G-26 Android Device Wipe Warning



## 2428 G.12 Threat Event 12—Loss of Confidentiality of Organizational Data due 2429 to Its Unauthorized Storage in Non-Organizationally Managed Services

- 2430 The following screenshot shows one of the data loss prevention configuration options in MobileIron for
- 2431 iOS.
- 2432 Figure G-27 Disallowing Screenshots and Screen Recording
- 2433 Allow screenshots and screen recording (iOS 9.0 and later)

2454

## 2434 Appendix H Example Security Control Map

Table H-1 lists the technologies used in this project and provides a mapping among the generic
application term, the specific product used, the security control(s) the product provides, and a mapping
to the relevant National Institute of Standards and Technology (NIST) Special Publication (SP) 800-181, *National Initiative for Cybersecurity Education (NICE) Cybersecurity Workforce Framework Work Roles.*From left to right, the columns in the table describe:

2440 Specific product used: vendor product used by the example solution How the component functions in the build: capability the component provides in the example 2441 2442 solution. This is mapped to the general mobile technology component term. Applicable Cybersecurity Framework Subcategories: applicable Cybersecurity Framework 2443 2444 Subcategory(s) that the component is providing in the example solution 2445 Applicable NIST controls: the NIST SP 800-53 Revision 4 controls that the component provided 2446 in the example solution 2447 ISO/IEC 27001:2013: International Organization for Standardization (ISO), International 2448 Electrotechnical Commission (IEC) 27001:2013 mapping that the component provides in the 2449 example solution 2450 CIS 6: Center for Internet Security (CIS) version 6 controls mapping that the component provides 2451 in the example solution 2452 NIST SP 800-181, NICE Framework Work Roles: NICE Framework work role(s) that could be used 2453 to manage this component's use in the example solution. This mapping provides information on

the workforce members who would be engaged in this part of the example solution's support.

### 2455 Table H-1 Example Solution's Cybersecurity Standards and Best Practices Mapping

Specific product used	How the component functions in the build	Applicable Cybersecurity Framework Version 1.1 Subcategories	Applicable NIST SP 800-53 Revision 4 Controls	ISO/IEC 27001:2013	CIS 6	NIST SP 800-181 NICE Framework Work Roles
Mobile Thre	at Defense					
Appthority Cloud Service	Mobile Threat Intelligence	ID.RA-1—Asset vulnerabilities are identified and documented.	Security Assessment and Authorization CA- 2, CA-7, CA-8 Risk Assessment RA-3, RA-5 System and Services Acquisition SA-5, SA-11 System and Information Integrity SI-2, SI- 4, SI-5	A.12.6.1 Control of Technical vulnerabilities A.18.2.3 Technical Compliance Review	CSC 4 Continuous Vulnerability Assessment and Remediation	SP-RSK-002 Security Control Assessor SP-ARC-002 Security Architect OM-ANA-001 Systems Security Analyst PR-VAM-001 Vulnerability Assessment Analyst PR-CDA-001 Cyber Defense Analyst OV-MGT-001 Information Systems Security Manager

Specific product used	How the component functions in the build	Applicable Cybersecurity Framework Version 1.1 Subcategories	Applicable NIST SP 800-53 Revision 4 Controls	ISO/IEC 27001:2013	CIS 6	NIST SP 800-181 NICE Framework Work Roles
		ID.RA-3 - Threats, both internal and external, are identified and documented.	Risk Assessment RA-3 System and Information Integrity SI-5 Insider Threat Program PM-12, PM-16	Clause 6.1.2 Information Risk Assessment Process	CSC 4 Continuous Vulnerability Assessment and Remediation	SP-RSK-002 Security Control Assessor PR-CDA-001 Cyber Defense Analyst OV-SPP-001 Cyber Workforce Developer and Manager OV-TEA-001 Cyber Instructional Curriculum Developer AN-TWA-001 Threat/Warning Analyst PR-VAM-001 Vulnerability Assessment Analyst

Specific product used	How the component functions in the build	Applicable Cybersecurity Framework Version 1.1 Subcategories	Applicable NIST SP 800-53 Revision 4 Controls	ISO/IEC 27001:2013	CIS 6	NIST SP 800-181 NICE Framework Work Roles
						OV-MGT-001 Information Systems Security Manager
		DE.CM-4— Malicious code is detected.	System and Information Integrity SI-3, SI-8	A.12.2.1 Controls Against Malware	CSC 4 Continuous Vulnerability Assessment and Remediation CSC 7 Email and Web Browser Protections CSC 8 Malware Defenses CSC 12 Boundary Defense	PR-VAM-001 Vulnerability Assessment Analyst PR-CIR-001 Cyber Defense Incident Responder PR-CDA-001 Cyber Defense Analyst OM-NET-001 Network Operations Specialist
		DE.CM-5— Unauthorized mobile code is detected.	Mobile Code SC- 18, SC-44 System and Information Integrity SI-4	A.12.5.1 Installation of Software on Operational Systems A.12.6.2 Restrictions on	CSC 7 Email and Web Browser Protections CSC 8 Malware Defenses	PR-CDA-001 Cyber Defense Analyst OM-NET-001

Specific product used	How the component functions in the build	Applicable Cybersecurity Framework Version 1.1 Subcategories	Applicable NIST SP 800-53 Revision 4 Controls	ISO/IEC 27001:2013	CIS 6	NIST SP 800-181 NICE Framework Work Roles
				Software Installation		Network Operations Specialist
Kryptowire Cloud Service	Application Vetting	ID.RA-1—Asset vulnerabilities are identified and documented.	Security Assessment and Authorization CA- 2, CA-7, CA-8 Risk Assessment RA-3, RA-5 System and Services Acquisition SA-5, SA-11 System and Information Integrity SI-2, SI- 4, SI-5	A.12.6.1 Control of Technical vulnerabilities A.18.2.3 Technical Compliance Review	CSC 4 Continuous Vulnerability Assessment and Remediation	SP-RSK-002 Security Control Assessor SP-ARC-002 Security Architect OM-ANA-001 Systems Security Analyst PR-VAM-001 Vulnerability Assessment Analyst PR-CDA-001 Cyber Defense Analyst OV-MGT-001 Information Systems Security Manager

Specific product used	How the component functions in the build	Applicable Cybersecurity Framework Version 1.1 Subcategories	Applicable NIST SP 800-53 Revision 4 Controls	ISO/IEC 27001:2013	CIS 6	NIST SP 800-181 NICE Framework Work Roles
			Risk Assessment RA-3			SP-RSK-002 Security Control Assessor OM-ANA-001 Systems Security Analyst
		ID.RA-3— Threats, both internal and external, are identified and documented.	System and Information Integrity SI-5 Insider Threat Program PM-12, PM-16	Clause 6.1.2 Information Risk Assessment Process	CSC 4 Continuous Vulnerability Assessment and Remediation	OV-SPP-001 Cyber Workforce Developer and Manager OV-TEA-001 Cyber Instructional Curriculum Developer

Specific product used	How the component functions in the build	Applicable Cybersecurity Framework Version 1.1 Subcategories	Applicable NIST SP 800-53 Revision 4 Controls	ISO/IEC 27001:2013	CIS 6	NIST SP 800-181 NICE Framework Work Roles
						AN-TWA-001 Threat/Warning Analyst PR-VAM-001 Vulnerability Assessment Analyst PR-CDA-001 Cyber Defense Analyst OV-MGT-001 Information Systems Security Manager
		DE.CM-4—Malicious code is detected.	System and Information Integrity SI-3, SI-8	A.12.2.1 Controls Against Malware	CSC 4 Continuous Vulnerability Assessment and Remediation CSC 7 Email and Web Browser Protections CSC 8 Malware Defenses CSC 12 Boundary Defense	PR-CIR-001 Cyber Defense Incident Responder PR-CDA-001 Cyber Defense Analyst PR-VAM-001 Vulnerability Assessment Analyst

Specific product used	How the component functions in the build	Applicable Cybersecurity Framework Version 1.1 Subcategories	Applicable NIST SP 800-53 Revision 4 Controls	ISO/IEC 27001:2013	CIS 6	NIST SP 800-181 NICE Framework Work Roles
						OM-NET-001 Network Operations Specialist
		DE.CM-5— Unauthorized mobile code is detected.	Mobile Code SC- 18, SC-44 System and Information Integrity SI-4	A.12.5.1 Installation of Software on Operational Systems A.12.6.2 Restrictions on Software Installation	CSC 7 Email and Web Browser Protections CSC 8 Malware Defenses	PR-CDA-001 Cyber Defense Analyst OM-NET-001 Network Operations Specialist
Lookout Cloud Service/ Lookout Agent Version 5.10.0.142 (iOS), 5.9.0.420 (Android)	Mobile Threat Defense/Endpoint Security	PR.AC-5—Network integrity is protected (e.g., network segregation, network segmentation).	Access Control AC-4, AC-10 System and Communications Protection SC-7	A.13.1.1 Network Controls A.13.1.3 Segregation in Networks A.13.2.1 Information Transfer Policies and Procedures A.14.1.2 Securing	CSC 9 Imitation and Control of Network Ports, Protocols, and Services CSC 14 Controlled Access Based on the Need to Know CSC 15 Wireless Access Control	OM-ADM-001 System Administrator OV-SPP-002 Cyber Policy and Strategy Planner PR-CDA-001 Cyber Defense Analyst

Specific product used	How the component functions in the build	Applicable Cybersecurity Framework Version 1.1 Subcategories	Applicable NIST SP 800-53 Revision 4 Controls	ISO/IEC 27001:2013	CIS 6	NIST SP 800-181 NICE Framework Work Roles
				Application Services on Public Networks A.14.1.3 Protecting Application Services Transactions	CSC 18 Application Software Security	OM-NET-001 Network Operations Specialist
		PR.PT-4— Communications and control networks are protected.	Access Control AC-4, AC-17, AC- 18 Contingency Planning Policy and Procedures CP-8 System and Communications Protection SC-7, SC-19, SC-20, SC- 21, SC-22, SC-23, SC-24, SC-25, SC- 29, SC-32, SC-36, SC-37, SC-38, SC- 39, SC-40, SC-41, SC-43	A.13.1.1 Network Controls A.13.1.3 Segregation in Networks A.14.1.3 Protecting Application Services Transactions	CSC 8 Malware Defenses CSC 12 Boundary Defense CSC 15 Wireless Access Control	OM-ADM-001 System Administrator OV-SPP-002 Cyber Policy and Strategy Planner OV-MGT-002 Communications Security (COMSEC) Manager SP-ARC-0001 Enterprise Architect

Specific product used	How the component functions in the build	Applicable Cybersecurity Framework Version 1.1 Subcategories	Applicable NIST SP 800-53 Revision 4 Controls	ISO/IEC 27001:2013	CIS 6	NIST SP 800-181 NICE Framework Work Roles
						PR-CDA-001 Cyber Defense Analyst SP-ARC-002 Security Architect OM-NET-001 Network Operations Specialist
		DE.CM-5— Unauthorized mobile code is detected.	Mobile Code SC- 18, SC-44 System and Information Integrity SI-4	A.12.5.1 Installation of Software on Operational Systems A.12.6.2 Restrictions on Software Installation	CSC 7 Email and Web Browser Protections CSC 8 Malware Defenses	PR-CDA-001 Cyber Defense Analyst OM-NET-001 Network Operations Specialist
Enterprise N	lobility Managemen	t			·	
MobileIron Core Version 9.7.0.1	Enterprise Mobility Management	ID.AM-1— Physical devices and systems within the organization are inventoried.	Information System Component Inventory CM-8	A.8.1.1 Inventory of Assets	CSC 1 Inventory of Authorized and Unauthorized Devices	OM-STS-001 Technical Support Specialist OM-ADM-001

Specific product used	How the component functions in the build	Applicable Cybersecurity Framework Version 1.1 Subcategories	Applicable NIST SP 800-53 Revision 4 Controls	ISO/IEC 27001:2013	CIS 6	NIST SP 800-181 NICE Framework Work Roles
			Information System Inventory PM-5	A.8.1.2 Ownership of Assets		System Administrator
		PR.AC-1—Identities and credentials are issued, managed, verified, revoked, and audited for authorized devices, users, and processes.	Access Control AC-1, AC-2 Identification and Authentication IA-1, IA-2, IA-3, IA-4, IA-5, IA-6, IA-7, IA-8, IA-9, IA-10, IA-11	A.9.2.1 User Registration and De- Registration A.9.2.2 User Access Provisioning A.9.2.3 Management of Privileged Access Rights A.9.2.4 Management of Secret Authentication Information of Users A.9.2.6 Removal or Adjustment of Access Rights A.9.3.1 Use of Secret Authentication Information of	CSC 1 Inventory of Authorized and Unauthorized Devices CSC 5 Controlled Use of Administrative Privileges CSC 15 Wireless Access Control CSC 16 Account Monitoring and Control	OV-SPP-002 Cyber Policy and Strategy Planner OM-ADM-001 System Administrator OV-MGT-002 Communications Security (COMSEC) Manager OM-STS-001 Technical Support Specialist OM-ANA-001 Systems Security Analyst PR-CDA-001

Specific product used	How the component functions in the build	Applicable Cybersecurity Framework Version 1.1 Subcategories	Applicable NIST SP 800-53 Revision 4 Controls	ISO/IEC 27001:2013	CIS 6	NIST SP 800-181 NICE Framework Work Roles
				A.9.4.2 Secure Log-On Procedures A.9.4.3 Password Management System		Cyber Defense Analyst
		PR.AC-6—Identities are proofed and bound to credentials and asserted in interactions.	Access Control AC-1, AC-2, AC-3, AC-16, AC-19, AC- 24 Identification and Authentication IA-1, IA-2, IA-4, IA-5, IA-8 Physical and Environmental Protection PE-2	A.7.1.1 Screening A.9.2.1 User Registration and De- Registration	CSC 16 Account Monitoring and Control	OV-SPP-002 Cyber Policy and Strategy Planner OV-MGT-002 Communications Security (COMSEC) Manager OM-ADM-001

Specific product used	How the component functions in the build	Applicable Cybersecurity Framework Version 1.1 Subcategories	Applicable NIST SP 800-53 Revision 4 Controls	ISO/IEC 27001:2013	CIS 6	NIST SP 800-181 NICE Framework Work Roles
			Personnel Security PS-3			System Administrator
		PR.IP-1—A baseline configuration of information technology/industrial control systems is created and maintained, incorporating security principles (e.g., concept of least functionality).	Information System Component Inventory CM-2, CM-3, CM-4, CM- 5, CM-6, CM-7, CM-9 System and Services Acquisition SA-10	A.12.1.2 Change Management A.12.5.1 Installation of Software on Operational Systems A.12.6.2 Restrictions on Software Installation A.14.2.2 System Change Control Procedures A.14.2.3 Technical Review of Applications After Operating	CSC 3 Secure Configurations for Hardware and Software on Mobile Devices, Laptops, Workstations, and Servers CSC 9 Limitation and Control of Network Ports, Protocols, and Services CSC 11 Secure Configurations for Network Devices Such as Firewalls, Routers, and Switches	SP-ARC-002 Security Architect OV-SPP-002 Cyber Policy and Strategy Planner SP-SYS-001 Information Systems Security Developer OM-ADM-001 System Administrator PR-VAM-001 Vulnerability Assessment Analyst

Specific product used	How the component functions in the build	Applicable Cybersecurity Framework Version 1.1 Subcategories	Applicable NIST SP 800-53 Revision 4 Controls	ISO/IEC 27001:2013	CIS 6	NIST SP 800-181 NICE Framework Work Roles
				Platform Changes A.14.2.4 Restrictions on Changes to Software Packages		OM-NET-001 Network Operations Specialist OV-MGT-001 Information Systems Security Manager OM-STS-001 Technical Support Specialist

Specific product used	How the component functions in the build	Applicable Cybersecurity Framework Version 1.1 Subcategories	Applicable NIST SP 800-53 Revision 4 Controls	ISO/IEC 27001:2013	CIS 6	NIST SP 800-181 NICE Framework Work Roles
MobileIron Agent Version 11.0.1A (iOS), 10.2.1.1.3R (Android)	EMM/Endpoint Agent	PR.DS-6—Integrity- checking mechanisms are used to verify software, firmware, and information integrity.	System and Communications Protection SC-1 System and Information Integrity SI-7	A.12.2.1 Controls Against Malware A.12.5.1 Installation of Software on Operational Systems A.14.1.2 Securing Application Services on Public Networks A.14.1.3 Protecting Application Services Transactions A.14.2.4 Restrictions on Changes to Software Packages	CSC 2 Inventory of Authorized and Unauthorized Software CSC 3 Secure Configurations for Hardware and Software on Mobile Devices, Laptops, Workstations, and Servers	OV-SPP-002 Cyber Policy and Strategy Planner SP-ARC-0001 Enterprise Architect OV-MGT-001 Information Systems Security Manager OM-ADM-001 System Administrator OM-STS-001 Technical Support Specialist
Trusted Exec	cution Environment					

Specific product used	How the component functions in the build	Applicable Cybersecurity Framework Version 1.1 Subcategories	Applicable NIST SP 800-53 Revision 4 Controls	ISO/IEC 27001:2013	CIS 6	NIST SP 800-181 NICE Framework Work Roles
Qualcomm (Version is mobile device dependent)	Trusted Execution Environment	PR.DS-1— Data at rest is protected.	Media Downgrading MP- 8 System and Communications Protection SC-12, SC-28	A.8.2.3 Handling of Assets	CSC 13 Data Protection CSC 14 Controlled Access Based on the Need to Know	OV-SPP-002 Cyber Policy and Strategy Planner PR-INF-001 Cyber Defense Infrastructure Support Specialist OV-LGA-002 Privacy Officer/Privacy Compliance Manager OV-MGT-002 COMSEC Manager OM-NET-001 Network Operations Specialist OM-ANA-001 Systems Security Analyst

Specific product used	How the component functions in the build	Applicable Cybersecurity Framework Version 1.1 Subcategories	Applicable NIST SP 800-53 Revision 4 Controls	ISO/IEC 27001:2013	CIS 6	NIST SP 800-181 NICE Framework Work Roles
		PR.DS-6—Integrity- checking mechanisms are used to verify software, firmware, and information integrity.	System and Communications Protection SC-16 System and Information Integrity SI-7	A.12.2.1 Controls Against Malware A.12.5.1 Installation of Software on Operational Systems A.14.1.2 Securing Application Services on Public Networks A.14.1.3 Protecting Application Services Transactions A.14.2.4 Restrictions on Changes to Software Packages	CSC 2 Inventory of Authorized and Unauthorized Software CSC 3 Secure Configurations for Hardware and Software on Mobile	OV-SPP-002 Cyber Policy and Strategy Planner PR-CDA-001 Cyber Defense Analyst SP-ARC-0001 Enterprise Architect OV-MGT-001 Information Systems Security Manager OM-STS-001 Technical Support Specialist OM-ADM-001 System Administrator

Specific product used	How the component functions in the build	Applicable Cybersecurity Framework Version 1.1 Subcategories	Applicable NIST SP 800-53 Revision 4 Controls	ISO/IEC 27001:2013	CIS 6	NIST SP 800-181 NICE Framework Work Roles
		PR.DS-8—Integrity- checking mechanisms are used to verify hardware integrity.	Developer Configuration Management SA- 10 System and Information Integrity SI-7	A.11.2.4 Equipment Maintenance	Not applicable	OM-ADM-001 System Administrator SP-ARC-0001 Enterprise Architect
		DE.CM-4—Malicious code is detected.	System and Information Integrity SI-3, SI-8	A.12.2.1 Controls Against Malware	CSC 5 Controlled Use of Administrative Privileges CSC 7 Email and Web Browser Protections CSC 14 Controlled Access Based on the Need to Know CSC 16 Account Monitoring and Control	PR-CDA-001 Cyber Defense Analyst PR-INF-001 Cyber Defense Infrastructure Support Specialist PR-VAM-001 Vulnerability Assessment Analyst OM-NET-001 Network Operations Specialist PR-CDA-001 Cyber Defense Analyst

Specific product used	How the component functions in the build	Applicable Cybersecurity Framework Version 1.1 Subcategories	Applicable NIST SP 800-53 Revision 4 Controls	ISO/IEC 27001:2013	CIS 6	NIST SP 800-181 NICE Framework Work Roles
Virtual Priva	te Network					
Palo Alto, PA-220 Version 8.1.1	Virtual Private Network	PR.AC-3—Remote access is managed.	Access Control AC-1, AC-17, AC- 19, AC-20 System and Communications Protection SC-15	A.6.2.1 Mobile Device Policy A.6.2.2 Teleworking A.11.2.6 Security of Equipment and Assets Off- Premises A.13.1.1 Network Controls A.13.2.1 Information Transfer Policies and Procedures	CSC 12 Boundary Defense	OV-SPP-002 Cyber Policy and Strategy Planner OV-MGT-002 Communications Security (COMSEC) Manager OM-NET-001 Network Operations Specialist

Specific product used	How the component functions in the build	Applicable Cybersecurity Framework Version 1.1 Subcategories	Applicable NIST SP 800-53 Revision 4 Controls	ISO/IEC 27001:2013	CIS 6	NIST SP 800-181 NICE Framework Work Roles
		PR.AC-5—Network integrity is protected (e.g., network segregation, network segmentation).	Access Control AC-4, AC-10 System and Communications Protection SC-7	A.13.1.1 Network Controls A.13.1.3 Segregation in Networks A.13.2.1 Information Transfer Policies and Procedures A.14.1.2 Securing Application Services on Public Networks A.14.1.3 Protecting Application Services Transactions	CSC 9 Limitation and Control of Network Ports, Protocols, and Services CSC 14 Controlled Access Based on the Need to Know CSC 15 Wireless Access Control CSC 18 Application Software Security	PR-CDA-001 Cyber Defense Analyst OM-ADM-001 System Administrator OM-NET-001 Network Operations Specialist

Specific product used	How the component functions in the build	Applicable Cybersecurity Framework Version 1.1 Subcategories	Applicable NIST SP 800-53 Revision 4 Controls	ISO/IEC 27001:2013	CIS 6	NIST SP 800-181 NICE Framework Work Roles
		PR.AC-6—Identities are proofed and bound to credentials and asserted in interactions.	Access Control AC-1, AC-2, AC-3, AC-16, AC-19, AC- 24 Identification and Authentication IA-1, IA-2, IA-4, IA-5, IA-8 Physical and Environmental Protection PE-2, PS-3	A.7.1.1 Screening A.9.2.1 User Registration and De- Registration	CSC 16 Account Monitoring and Control	OV-SPP-002 Cyber Policy and Strategy Planner OV-MGT-002 Communications Security (COMSEC) Manager OM-ADM-001 System Administrator
		PR.DS-2— Data in transit is protected.	System and Communications Protection SC-8, SC-11, SC-12	A.8.2.3 Handling of Assets A.13.1.1 Network Controls A.13.2.1 Information Transfer Policies and Procedures A.13.2.3 Electronic Messaging	CSC 13 Data Protection CSC 14 Controlled Access Based on the Need to Know	OV-SPP-002 Cyber Policy and Strategy Planner OV-MGT-002 Communications Security (COMSEC) Manager OV-LGA-002 Privacy Officer/Privacy Compliance Manager

Specific product used	How the component functions in the build	Applicable Cybersecurity Framework Version 1.1 Subcategories	Applicable NIST SP 800-53 Revision 4 Controls	ISO/IEC 27001:2013	CIS 6	NIST SP 800-181 NICE Framework Work Roles
				A.14.1.2 Securing Application Services on Public Networks A.14.1.3 Protecting Application Services Transactions		OM-NET-001 Network Operations Specialist
		PR.PT-4— Communications and control networks are protected.	Access Control AC-4, AC-17, AC- 18 Contingency Planning CP-8 System and Communications Protection SC-7, SC-19, SC-20, SC- 21, SC-22, SC-23, SC-24, SC-25, SC- 29, SC-32, SC-36, SC-37, SC-38, SC- 39, SC-40, SC-41, SC-43	A.13.1.1 Network Controls A.13.2.1 Information Transfer Policies and Procedures A.14.1.3 Protecting Application Services Transactions	CSC 8 Malware Defenses CSC 12 Boundary Defense CSC 15 Wireless Access Control	PR-INF-001 Cyber Defense Infrastructure Support Specialist OV-SPP-002 Cyber Policy and Strategy Planner PR-CDA-001 Cyber Defense Analyst OM-NET-001 Network Operations Specialist