

NIST CYBERSECURITY PRACTICE GUIDE

ATTRIBUTE BASED **ACCESS CONTROL**

For CIOs, CISOs, and Security Managers

Approach, Architecture, and Security Characteristics

Sarah Weeks Ted Kolovos Prescott Burden

Bill Fisher Norm Brickman

Santos Jha

Leah Kauffman, Editor-in-Chief

NIST SPECIAL PUBLICATION 1800-3b



NIST Special Publication 1800-3b

ATTRIBUTE BASED ACCESS CONTROL

DRAFT

Bill Fisher

National Cybersecurity Center of Excellence Information Technology Laboratory

> Norm Brickman Santos Jha Sarah Weeks Ted Kolovos Prescott Burden The MITRE Corporation

McLean, VA

Leah Kauffman, Editor-in-Chief National Cybersecurity Center of Excellence Information Technology Laboratory

April 2016

U.S. Department of Commerce Penny Pritzker, Secretary

National Institute of Standards and Technology Willie May, Under Secretary of Commerce for Standards and Technology and Director



DRAFT

DISCLAIMER

Certain commercial entities, equipment, or materials may be identified in this document in order to describe an experimental procedure or concept adequately. Such identification is not intended to imply recommendation or endorsement by NIST or NCCOE, nor is it intended to imply that the entities, materials, or equipment are necessarily the best available for the purpose.

National Institute of Standards and Technology Special Publication 1800-3b Natl Inst. Stand. Technol. Spec. Publ. 1800-3b,44 pages (April 2016) CODEN: NSPUE2

Organizations are encouraged to review all draft publications during public comment periods and provide feedback. All publications from NIST's National Cybersecurity Center of Excellence are available at http://ncce.nist.gov.

Comments on this publication may be submitted to: abac-nccoe@nist.gov

Public comment period: September 30, 2016 through December 4, 2016

National Cybersecurity Center of Excellence National Institute of Standards and Technology 100 Bureau Drive (Mailstop 2002) Gaithersburg, MD 20899 Email: <u>abac-nccoe@nist.gov</u>

DRAFT

NATIONAL CYBERSECURITY CENTER OF EXCELLENCE

The National Cybersecurity Center of Excellence (NCCoE) at the National Institute of Standards and Technology (NIST) addresses businesses' most pressing cybersecurity problems with practical, standards-based solutions using commercially available technologies. The NCCoE collaborates with industry, academic, and government experts to build modular, open, end-toend reference designs that are broadly applicable and repeatable. The center's work results in publicly available NIST Cybersecurity Practice Guides, Special Publication Series 1800, that provide users with the materials lists, configuration files, and other information they need to adopt a similar approach.

To learn more about the NCCoE, visit <u>http://nccoe.nist.gov</u>. To learn more about NIST, visit <u>http://www.nist.gov</u>.

NIST CYBERSECURITY PRACTICE GUIDES

NIST Cybersecurity Practice Guides (Special Publication Series 1800) target specific cybersecurity challenges in the public and private sectors. They are practical, user-friendly guides that facilitate the adoption of standards-based approaches to cybersecurity. They show members of the information security community how to implement example solutions that help them align more easily with relevant standards and best practices.

The documents in this series describe example implementations of cybersecurity practices that businesses and other organizations may voluntarily adopt. The documents in this series do not describe regulations or mandatory practices, nor do they carry statutory authority.

ABSTRACT

Enterprises rely upon strong access control mechanisms to ensure that corporate resources (e.g. applications, networks, systems and data) are not exposed to anyone other than an authorized user. As business requirements change, enterprises need highly flexible access control mechanisms that can adapt. The application of attribute based policy definitions enables enterprises to accommodate a diverse set of business cases. This NCCOE practice guide details a collaborative effort between the NCCOE and technology providers to demonstrate a standards-based approach to attribute based access control (ABAC).

This guide discusses potential security risks facing organizations, benefits that may result from the implementation of an ABAC system and the approach that the NCCoE took in developing a reference architecture and build. Included is a discussion of major architecture design considerations, explanation of security characteristic achieved by the reference design and a mapping of security characteristics to applicable standards and security control families.

For parties interested in adopting all or part of the NCCoE reference architecture, this guide includes a detailed description of the installation, configuration and integration of all components.

KEYWORDS

access control; access management; attribute provider; authentication; authorization; identity federation; identity management; identity provider; relying party

ACKNOWLEDGMENTS

We gratefully acknowledge the contributions of the following individuals and organizations for their generous contributions of expertise, time, and products.

Name	Organization
Nate Lesser	NIST National Cybersecurity Center of Excellence
Paul Timmel	NIST National Cybersecurity Center of Excellence
Paul Grassi	NIST National Strategy for Trusted Identities in Cyberspace
Mike Garcia	NIST National Strategy for Trusted Identities in Cyberspace
Naomi Lefkovitz	NIST National Strategy for Trusted Identities in Cyberspace
Rene Peralta	NIST National Strategy for Trusted Identities in Cyberspace
Dave Ferriaolo	NIST Computer Security Division
Vincent Hu	NIST Computer Security Division
Roger Wiggenstam	NextLabs Inc
John Conduit	NextLabs Inc
Srikanth Karanam	NextLabs Inc
Adam Madlin	Symantec Corporation
Steve Kruse	Symantec Corporation
Steve Schmalz	RSA
Ben Smith	RSA
Andrew Whelchel	RSA
Chris Leggett	Ping Identity
Paul Fox	Microsoft Corporation
Derek Keatley	Microsoft Corporation
Hemma Prafullchandra	Hytrust
John McLeese	Hytrust

DRAFT

Name	Organization
Dave Cox	ID/Dataweb
Chris Donovan	ID/Dataweb

Contents

² List of Figures ix

3 List of Tables xi

4 1	Sum	nmary	1
5	1.1	The Challenge	2
б	1.2	The Solution	3
7	1.3	Risks	3
8	1.4	Benefits	3
9	1.5	Technology Partners	4
10	1.6	Feedback	4
11 2	How	<i>ı</i> to Use This Guide	5
12 3	Intro	oduction	9
13	3.1	Background	.10
14	3.2	ABAC and RBAC Considerations	.10
15	3.3	ABAC Leveraging Identity Federation	.11
16	3.4	Security Standards	.12
17 4	Арр	roach	15
18	4.1	Audience	.16
19	4.2	Scope	.16
20		4.2.1 Assumptions	16
21		4.2.1.1 Modularity	16
22		4.2.1.2 Business Policy Language	17
23		4.2.1.3 Attribute Semantics and Syntax	
24		4.2.1.4 Attribute Provenance	
25		4.2.1.5 Trust Relationships for Identity Federation	
26		4.2.1.6 Human Resources Database/Identity Proofing	
27		4.2.1.7 Technical Implementation	
28		4.2.1.8 Limited Scalability Testing	
29	4.3	Risk Assessment	
30	4.4	Security Characteristics and Controls Mapping	.19
31	4.5	Technologies	.21
32 5	Arcl	hitecture	25
33	5.1	Overview	.26
34		5.1.1 User Authentication and the Creation of an Authentication Context	26
35		5.1.2 Federation of a User Identity and Attributes	26

36		5.1.3	Fine-Grained Access Control through a PEP Closely Coupled with the Application	26
37		5.1.4	The Creation of Attribute-Based Policy Definitions	26
38		5.1.5	Secondary Attribute Requests	
39		5.1.6	Allow RP Access Decisions on External Identities without the Need for Pre-Provisioning	27
40	5.2	ABAC	CArchitecture Considerations	27
41		5.2.1	Industry Standards	27
42		5.2.2	PEP Placement	28
43		5.2.3	PDP Distribution	28
44		5.2.4	Multi-Vendor	29
45		5.2.5	Caching	29
46		5.2.6	Architecture Diagram and Components	29
47		5.2.7	UML Diagram	32
48		5.2.8	NCCoE Design Considerations	36
49			5.2.8.1 Industry Standards	36
50			5.2.8.2 PEP Placement	37
51			5.2.8.3 PDP Distribution	37
52			5.2.8.4 Multi-Vendor	37
53			5.2.8.5 Caching	37
54	5.3	Secur	ity Characteristics	38
55	5.4	Featu	res and Benefits	39
56		5.4.1	Support Organizations with a Diverse Set of Users and Access Needs	39
57		5.4.2	Reduce the Number of Identities Managed by the Enterprise	39
58		5.4.3	Enable a Wider Range of Risk Decisions	39
59		5.4.4	Support Business Collaboration	40
60		5.4.5	Centralize Auditing and Access Policy Management	40
61 6	Futu	ure Bu	ild Considerations	. 41
62	6.1	Poten	tial Additions to This Build	42
63	6.2	Future	ə Builds	42
64 Ap	pend	lix A	Acronyms	. 43

List of Figures

2 Figure 5.1	ABAC Build 1 Architecture	30
³ Figure 5.2	UML Sequence Diagram	33
4 Figure 5.3	Secondary Attribute Request Flow	35

List of Tables

2 Table 3.1	Related Security Standards and Best Practices	12
3 Table 4.1	Use Case Security Characteristics Mapped to Relevant Standards and Controls	19
4 Table 4.2	Use Case Security Characteristics Mapped to Relevant Build Products	21

1 Summary

2 1.1	The Challenge	. 2
з 1.2	The Solution	3
4 1.3	Risks	. 3
5 1.4	Benefits	. 3
6 1.5	Technology Partners	. 4
7 1.6	Feedback	. 4
8		

9 Traditionally, granting or revoking access to IT systems or other networked assets requires an
10 administrator to manually enter information into a database-perhaps within several systems. This method
11 is inefficient and doesn't scale as organizations grow, merge, or reorganize. Further, this approach may not
12 be best for preserving privacy and security: all users of a database have access to all its information, or
13 administrators must limit access by constructing groups with specific permissions.

14 Attribute based access control (ABAC) is an advanced method for managing access rights for people and 15 systems connecting to networks and assets. Its dynamic capabilities offer greater efficiency, flexibility, 16 scalability and security than traditional access control methods, without burdening administrators or 17 users.

¹⁸ Despite ABAC's advantages and federal guidance that comprehensively defines ABAC and the ¹⁹ considerations for enterprise deployment¹, adoption has been slow. In response, the National ²⁰ Cybersecurity Center of Excellence (NCCoE), part of the National Institute of Standards and Technology ²¹ (NIST), developed an example of an advanced access control system. Our attribute based access control ²² (ABAC) solution can more securely and efficiently manage access to networked resources, and with ²³ greater granularity that traditional access management. It enables the appropriate permissions and ²⁴ limitations for the same information system for each user based on individual attributes, and allows for ²⁵ permissions to multiple systems to be managed by a single platform, without a heavy administrative ²⁶ burden.

27 Our approach uses commercially available products that can be included alongside your current products 28 in your existing infrastructure.

²⁹ This example solution is packaged as a "How To" guide that demonstrates implementation of standards-³⁰ based cybersecurity technologies in the real world. It can save organizations research and proof of ³¹ concept costs for mitigating risk through the use of context for access decisions.

32 1.1 The Challenge

³³ Enterprises face the continual challenge of providing access control mechanisms for subjects requesting
³⁴ access to corporate resources (e.g. applications, networks, systems, and data). The growth and
³⁵ distributed nature of enterprise resources, increasing diversity in users, credentials, and access needs, as
³⁶ well as the need to share information among stakeholders that are not managed directly by the
³⁷ enterprise, has given rise to the demand for access control system that enables fine-grained access
³⁸ decisions based on a range of users, resources, and environmental conditions.

³⁹ Consider a patient submitting a health insurance claim. A claims examiner needs to know just billing and ⁴⁰ diagnostic codes and a few pieces of demographic data in order to permit reimbursement. Interacting ⁴¹ with the same system, the patient's doctor needs to verify that the diagnosis and referral information is ⁴² for the correct patient, but doesn't need to see payment or address information. The patient needs access ⁴³ to the claim's status, while the patient's employer only needs to see the number of claims submitted by ⁴⁴ the employee. The insurance company provides a single service, claims processing, but each user of the ⁴⁵ service has different access needs.

⁴⁶ An advanced method of access management would increase security and efficiency by seamlessly limiting ⁴⁷ some users' views to more granular data. It would enable the appropriate permissions and limitations for

^{1.}National Institute of Standards and Technology Special Publication (SP) 800-162, *Guide to Attribute Based* Access Control (ABAC) Definition and Considerations

⁴⁸ the same information system for each user based on individual attributes, and allow for permissions to ⁴⁹ multiple systems to be managed by a single platform, without a heavy administrative burden.

50 1.2 The Solution

51 This document details our approach in developing a standards-based ABAC solution. Through discussions 52 with identity and access management (IdAM) experts and collaborating technology partners, the NCCOE 53 developed a set of security characteristics required to meet the IdAM risks facing today's enterprises. The 54 NCCoE mapped security characteristics to standards and best practices from NIST and other standards 55 organizations, then used products from our technology partners as modules in an end-to-end example 56 solution that mitigates IdAM risks.

57 1.3 Risks

⁵⁸ Access control systems implement a process for defining security policy and regulating access to
⁵⁹ resources such that only authorized entities are granted access according to that policy. They are
⁶⁰ fundamental to mitigating the risk of unauthorized access not only from malicious external users and
⁶¹ insider threats, but also from acts of misfeasance. In the absence of a robust access control system,
⁶² enterprises struggle to control and audit access to their most sensitive data and risk the loss or exposure
⁶³ of critical assets, loss of trust in employees and from customers, and harm to brand reputation.

⁶⁴ As technology pervades all business processes, access control systems must support increasing diversity in
⁶⁵ users, credentials and access needs including digital identities from external security domains. This
⁶⁶ increases the overhead associated with managing access control systems and introduces increased risk of
⁶⁷ unauthorized access as organizational policies escalate in complexity.

⁶⁸ At the strategic level, organizations face risks associated with the acquisition, deployment, and
⁶⁹ maintenance of access control systems. These risks include the cost of the implementation and
⁷⁰ maintenance, any compliance or regulatory requirements, as well as a lack of preceding implementations
⁷¹ from which to derive lessons learned.

72 1.4 Benefits

73 The example solution described in this guide has the following benefits:

- ⁷⁴ products and capabilities can be adopted on a component-by-component basis, or as a whole
- ⁷⁵ supports organizations with a diverse set of users and access needs, reducing the risks of "privilege
- creep" (a user obtains access levels beyond those needed), and creating efficiencies in the
- 77 provisioning of accesses
- reduces the number of identities managed by the enterprise, and there by reducing costs associated
 with those management activities
- enable a wider range of risk-mitigation decisions by allowing organizations to define attribute-based
 policy on subjects and objects, but also using a variety of environmental decisions
- supports business collaboration, by allowing the enterprise to accept federated identities and
 eliminating the need to pre-provision access for identities being federated.

supports the centralization of auditing and access policy management, creating efficiencies of policy
 management and reducing the complexity of regulatory compliance

⁸⁶1.5 Technology Partners

87 The NCCoE designed and implemented this project with its National Cybersecurity Excellence Partner
88 (NCEP). NCEPs are IT and cybersecurity firms that have pledged to support the NCCoE's mission of
89 accelerating the adoption of standards-based, secure technologies. They contribute hardware, software,
90 and expertise. In this project, we worked with:

- 91 Ping Identity
- 92 NextLabs
- 93 Microsoft
- 94 **RSA**
- 95 Symantec

96 1.6 Feedback

97 A NIST Cybersecurity Practice Guide does not describe "the" solution, but a possible solution. This is a
98 draft guide. As you review and adopt this solution for your own organization, we ask you and your
99 colleagues to share your experience and advice with us. Your comments, suggestions, and success stories
100 will improve subsequent versions of this guide.

101 email abac-nccoe@nist.gov

102 participate in our forums at https://nccoe.nist.gov/forums/attribute-based-access-control

¹⁰³ Or learn more by arranging a demonstration of this example solution by contacting us at abac-¹⁰⁴ nccoe@nist.gov

105

2 How to Use This Guide

² This NIST Cybersecurity Practice Guide demonstrates a standards-based example solution and provides ³ users with the information they need to replicate this approach to identity and access management. The ⁴ example solution is modular and can be deployed in whole or in part.

5 This guide contains three volumes:

- 6 NIST SP 1800-3a: Executive Summary
- NIST SP 1800-3b: Approach, Architecture, and Security Characteristics what we built and why (this document)
- 9 NIST SP 1800-3c: How-To Guides instructions for building the example solution

10 Depending on your role in your organization, you might use this guide in different ways:

¹¹ Business decision makers, including chief security and technology officers will be interested in the ¹² *Executive Summary (NIST SP 1800-3a)*, which describes the:

- 13 challenges enterprises face in implementing and using access control mechanisms
- example solution built at the NCCoE
- 15 benefits of adopting ABAC, and the limitations of role based access (RBAC) systems

¹⁶ Technology or security program managers who are concerned with how to identify, understand, assess, ¹⁷ and mitigate risk will be interested in this part of the guide, *NIST SP 1800-3b*, which describes what we did ¹⁸ and why. The following sections will be of particular interest:

19 Section 4.3, Risk Assessment, provides a detailed description of the risk analysis we performed.

Section 4.4, Security Characteristics and Controls Mapping, maps the security characteristics of this
 example solution to cybersecurity standards and best practices.

²² You might share the *Executive Summary, NIST SP 1800-3a*, with your leadership team members to help ²³ them understand the importance of adopting standards-based access management approaches to ²⁴ protect your organization's digital assets.

²⁵ IT professionals who want to implement an approach like this will find the whole practice guide useful.
²⁶ You can use the How-To portion of the guide, *NIST SP 1800-3c*, to replicate all or parts of the build created
²⁷ in our lab. The How-To guide provides specific product installation, configuration, and integration
²⁸ instructions for implementing the example solution.¹ We do not re-create the product manufacturers'
²⁹ documentation, which is generally widely available. Rather, we show how we incorporated the products
³⁰ together in our environment to create an example solution.

³¹ This guide assumes that IT professionals have experience implementing security products within the ³² enterprise. While we have used a suite of commercial products to address this challenge, this guide does ³³ not endorse these particular products. Your organization can adopt this solution or one that adheres to ³⁴ these guidelines in whole, or you can use this guide as a starting point for tailoring and implementing ³⁵ parts of a solution that would support the deployment of an ABAC system and the corresponding business ³⁶ processes. Your organization's security experts should identify the products that will best integrate with ³⁷ your existing tools and IT system infrastructure. We hope you will seek products that are congruent with

^{1.}Certain commercial entities, equipment, or materials may be identified in this document in order to describe an experimental procedure or concept. Such identification is not intended to imply recommendation or endorsement by NIST or the NCCOE, nor is it intended to imply that the entities, materials, or equipment are necessarily the best available for the purpose.

³⁸ applicable standards and best practices. Section 4.5, Technologies, lists the products we used and maps ³⁹ them to the cybersecurity controls provided by this reference solution.

⁴⁰ A NIST Cybersecurity Practice Guide does not describe "the" solution, but a possible solution. This is a ⁴¹ draft guide. We seek feedback on its contents and welcome your input. Comments, suggestions, and ⁴² success stories will improve subsequent versions of this guide. Please contribute your thoughts to abac-⁴³ nccoe@nist.gov, and join the discussion at https://nccoe.nist.gov/forums/attribute-based-access-control.

Introduction

2 3.1	Background	10
3 3.2	ABAC and RBAC Considerations	10
4 3.3	ABAC Leveraging Identity Federation	11
5 3.4	Security Standards	12
6		

73.1 Background

⁸ Basic read, write, and execute permissions, along with discretionary access control (DAC) and mandatory
⁹ access control (MAC) principles, mark the evolution of access control to the RBAC models that are in
¹⁰ common commercial use today. While RBAC focuses primarily on the use of the role attribute, ABAC
¹¹ allows for access decisions based upon arbitrary attributes.

¹² *NIST SP 800-162, Guide to Attribute Based Access Control (ABAC) Definition and Considerations,* describes ¹³ ABAC as "a logical access control model that is distinguishable because it controls access to objects by ¹⁴ evaluating rules against the attributes of" (a) the subject or user requesting access, (b) the target object ¹⁵ for which access or a transaction is being requested, and (c) the environment relevant to a request. It ¹⁶ continues:

"In its most basic form, ABAC relies upon the evaluation of attributes of the subject, attributes of
 the object, environment conditions, and a formal relationship or access control rule defining the
 allowable operations for subject-object attribute and environment condition combinations. All
 ABAC solutions contain these basic core capabilities that evaluate attributes and environment
 conditions, and enforce rules or relationships between those attributes and environment
 conditions."...

²³ "The rules or policies that can be implemented in an ABAC model are limited only to the degree

imposed by the computational language. This flexibility enables the greatest breadth of subjects to

access the greatest breadth of objects without specifying individual relationships between each

subject and each object."¹²

²⁷ In order to enable ABAC implementations, the standards community has undertaken efforts to develop
 ²⁸ common terminology and interoperability across access control systems. One such standard is the
 ²⁹ eXtensible Access Control Markup Language (XACML)³. Built on an eXtensible Markup Language (XML)
 ³⁰ foundation, XACML is designed to allow externalized, run-time access control decisions using attribute ³¹ based policy definitions.

32 3.2 ABAC and RBAC Considerations

³³ RBAC simplifies identity management by grouping users with similar access needs by role. Privileges can
³⁴ then be assigned to a role rather than an individual user. This simplification has led to the almost
³⁵ ubiquitous adoption of the RBAC model for logical access control. However, in the modern IT
³⁶ environment, enterprises face growing diversity in both types of users and their access needs. This
³⁷ diversity elucidates several limitations of the RBAC model.

³⁸ This diversity introduces a number of administrative and policy enforcement challenges. Administrators ³⁹ manage access policy for multiple applications and security domains, with each often requiring discrete ⁴⁰ access control policies. Most systems implement access control in different ways, making it hard to share

1.NIST, "Attribute Based Access Control (ABAC) - Overview". http://csrc.nist.gov/projects/abac/ 2.V.C. Hu, D. Ferraiolo, and R. Kuhn, et al., NIST SP 800-162,

Guide to Attribute Based Access Control (ABAC) Definition and Considerations, January 2014. http://nvlpubs.nist.gov/nistpubs/SpecialPublications/NIST.SP.800-162.pdf 3.OASIS Standard, "eXtensible Access Control Markup Language (XACML) Version 3.0", 22 January 2013.

http://docs.oasis-open.org/xacml/3.0/xacml-3.0-core-spec-os-en.html

⁴¹ information across systems and requiring administrators to configure the access for like users uniquely in ⁴² each system, typically by using the roles or groups native to that system.

⁴³ These roles are often insufficient in the expression of real-world access control policies and cannot handle ⁴⁴ real-time environmental considerations that may be relevant to access control decisions; examples such ⁴⁵ as the location of access, time of day, threat level, and client patch level illustrate how enterprises could ⁴⁶ be afforded a wider range of decisions based on the amount of risk they perceive or are willing to accept. ⁴⁷ Similarly, RBAC does not readily support attributes relating to authentication context, referring to ⁴⁸ assurance of a user's login process.

⁴⁹ Attribute-based systems, by the nature of their name:value pairs for each attribute, can support a much
⁵⁰ finer-grained authorization environment than an RBAC system. ABAC allows business logic to be
⁵¹ translated into attribute-based policies that govern access decisions, allowing for a common and
⁵² centralized way of expressing policy and computing and enforcing decisions, over the access requests for
⁵³ diverse systems. These policies include the ability to take environmental considerations into account
⁵⁴ when making access decisions.

55 Attribute policy definitions establish a relationship between subject and object that does not change as 56 attribute values change, thus reducing the opportunity for privilege creep and maintaining separation of 57 duties. ABAC systems have the ability to permit new types of access requests without the need to alter 58 the current set of subject/object relationships. Instead, the enterprise can define a new attribute or 59 attributes (or a combination of currently used attributes) that represents the new level of access needed 60 and then define an attribute-based policy that supports this level of access.

61 3.3 ABAC Leveraging Identity Federation

⁶² As enterprises look to keep up with leading-edge technology solutions, they face the identity
⁶³ management challenge of allowing a diverse set of digital identities access to many different
⁶⁴ organizational applications and resources. Commonly, this requires recognizing digital identities from
⁶⁵ external security domains, which are typically trusted strategic business stakeholders. Enterprises have
⁶⁶ realized that supporting this wide range of users, which may not be known or managed by the enterprise,
⁶⁷ requires attributes from external sources. One approach to meeting this requirement uses federation
⁶⁸ profiles.

⁶⁹ Identity federation profiles define the methods used to convey a set of user information from the Identity
⁷⁰ Provider (IdP), or organization where the user is known, to the target location or Relying Party (RP) that
⁷¹ needs to acquire the information for some use such as access control. These technologies leverage widely
⁷² accepted, open, Web-oriented standardized communication languages, like the Security Assertion
⁷³ Markup Language (SAML) version 2.0 standard from OASIS¹, which uses XML, or the OpenID Connect
⁷⁴ (OIDC) standard from the OpenID Foundation² built upon JavaScript Object Notation (JSON), to carry the
⁷⁵ assertions about a user. Federation profiles allow identity and attribute information to be sent over
⁷⁶ Hypertext Transfer Protocol (HTTP) in a manner that can be understood and used by the receiving
⁷⁷ organization (the RP) to make access control decisions.

^{1.}OASIS Standard, "OASIS Security Assertion Markup Language (SAML) V2.0", March 15, 2005. http://saml.xml.org/saml-specifications

^{2.}OpenID Foundation, "OpenID Connect Core 1.0", November 8, 2014. http://openid.net/specs/openidconnect-core-1_0.html

78 In some cases an RP may need to obtain attributes about a user from a source other than the user's IdP. In this case the RP may receive a user's 79 attributes from a trustworthy external source known as an Attribute Provider (AP). Commonly, identity federation profiles are used to facilitate the 80 federation of attributes from the AP to the RP.

81 Enterprises looking to participate in federation must have a degree of trust in the organization from which they are receiving identity and attribute
82 information. To facilitate these trust relationships, non-profit organizations such as the Kantara Initiative and the Open Identity Exchange (OIX)
83 have proposed or issued trust framework specifications that provide a set of contracts, regulations, and commitments. These specifications enable
84 parties to a trust relationship to rely on identity and attribute assertions (via federation profiles) from external entities.

⁸⁵ Identity federation allows external users to gain access to Web-based protected resources, without the need for the RP to manage the identity.
⁸⁶ When identities and access decisions are abstracted into a common set of attributes, access decisions can be externalized and policies can be
⁸⁷ established across business units or even organizational boundaries. Identity and attribute federation enables access decisions for users from
⁸⁸ trusted IdPs, even if the users have not previously been provisioned by the RP (sometimes referred to as the "unanticipated user" scenario).

⁸⁹3.4 Security Standards

⁹⁰ Table 3.1 Related Security Standards and Best Practices

Related Technology	Relevant Standard	URL
General Cybersecurity	NIST Framework for Improving Critical Infrastructure Cybersecurity, Version 1.0	http://www.nist.gov/cyberframework/upload/cybersecurity- framework-021214.pdf
	NIST SP 800-53 Revision 4, Security and Privacy Controls for Federal Information Systems and Organizations	http://nvlpubs.nist.gov/nistpubs/SpecialPublications/ NIST.SP.800-53r4.pdf
	ISO/IEC 27001, Information Security Management	http://www.iso.org/iso/home/standards/management- standards/iso27001.htm
	SANS Institute, Critical Security Controls	https://www.sans.org/critical-security-controls/
	ISACA, COBIT 5	http://www.isaca.org/COBIT/Pages/Product-Family.aspx
	Cloud Security Alliance, Cloud Controls Matrix v3.0.1	https://cloudsecurityalliance.org/download/cloud-controls- matrix-v3-0-1/
Risk Management	NIST SP 800-30- r1, Risk Management Guide for Information Technology Systems	http://csrc.nist.gov/publications/nistpubs/800-30-rev1/ sp800_30_r1.pdf

Table 3.1 Related Security Standards and Best Practices (Continued)

Related Technology	Relevant Standard	URL
Requirements Engineering	ISO/IEC 15288:2015, Systems and software engineering - System life cycle processes	http://www.iso.org/iso/home/store/catalogue_ics/ catalogue_detail_ics.htm?csnumber=63711
	NIST SP 800-160 (Draft), Systems Security Engineering: An Integrated Approach to Building Trustworthy Resilient Systems	http://csrc.nist.gov/publications/drafts/800-160/ sp800_160_draft.pdf
Access Control (ABAC)	NIST SP 800-162, Guide to Attribute Based Access Control (ABAC) Definition and Considerations	http://dx.doi.org/10.6028/NIST.SP.800-162
Access Control (NGAC)	INCITS 499-2013, Information Technology - Next Generation Access Control - Functional Architecture (NGAC-FA)	http://webstore.ansi.org/RecordDetail.aspx?sku=INCITS+499- 2013
Access Control (RBAC)	American National Standards Institute (ANSI) International Committee for Information Technology Standards (INCITS) 359-2012, Information Technology - Role Based Access Control	http://www.techstreet.com/products/1837530
Language (OIDC)	OpenID Connect Core 1.0	http://openid.net/specs/openid-connect-core-1_0.html
Language (SAML)	OASIS Security Assertion Markup Language (SAML) V2.0	http://saml.xml.org/saml-specifications
Language (WS- Federation)	OASIS Web Services Federation Language (WS-Federation) Version 1.2	http://docs.oasis-open.org/wsfed/federation/v1.2/os/ws- federation-1.2-spec-os.html
Language (XACML)	eXtensible Access Control Markup Language (XACML) Version 3.0	http://docs.oasis-open.org/xacml/3.0/xacml-3.0-core-spec-os- en.html
Language (XML)	Extensible Markup Language (XML) 1.1 (Second Edition)	http://www.w3.org/TR/2006/REC-xml11-20060816/
Protocol (HTTP and HTTPS)	RFC 7230, Hypertext Transfer Protocol (HTTP/1.1): Message Syntax and Routing	https://tools.ietf.org/html/rfc7230
Protocol (LDAP)	RFC 4510, Lightweight Directory Access Protocol (LDAP): Technical Specification Road Map	https://tools.ietf.org/html/rfc4510
Protocol (OAuth)	IETF Request for Comments 6749, The OAuth 2.0 Authorization Framework	http://tools.ietf.org/html/rfc6749

Table 3.1 Related Security Standards and Best Practices (Continued)

Related Technology	Relevant Standard	URL
Protocol (TLS)	RFC 5246, The Transport Layer Security (TLS) Protocol Version 1.2	https://tools.ietf.org/html/rfc5246
	RFC 2246, TLS Protocol 1.0	https://tools.ietf.org/html/rfc2246
	RFC 4346, The Transport Layer Security (TLS) Protocol Version 1.1	https://tools.ietf.org/html/rfc4346
	RFC 5246, The Transport Layer Security (TLS) Protocol Version 1.2	https://tools.ietf.org/html/rfc5246
РКІ	PKI Technical Standards	http://www.oasis-pki.org/resources/techstandards/

Approach

2 4.1	Audience	
3 4.2	Scope	
4 4.3	Risk Assessment	
5 4.4	Security Characteristics and Controls Mapping	
6 4.5	Technologies	
7		

⁸4.1 Audience

9 This guide is intended for individuals responsible for implementing IT security solutions.

10 4.2 Scope

¹¹ This project began with discussions between the NCCoE, identity and access management experts across
 ¹² NIST, and IT security vendors partnered with the NCCoE. These discussions enumerated an array of
 ¹³ technologies and standards relevant to the ABAC space, but very few implementations of ABAC
 ¹⁴ technology.

¹⁵ In response, the NCCoE drafted a white paper¹ that identified numerous desired solution characteristics.
¹⁶ After two rounds of public comments on the document, the NCCoE worked with its NCEP to design an
¹⁷ architecture that would demonstrate an array of ABAC capabilities. This build does not include every
¹⁸ characteristic found in the white paper, but does include the relevant set of ABAC capabilities² based on
¹⁹ the technology available to us through the portfolios of the NCCoE's National Cybersecurity Excellence
²⁰ Partners. The scope of this build is the successful execution of the following capabilities:

- 21 identity and attribute federation between trust partners
- 22 user authentication and creation of an authentication context
- fine-grained access control through a policy enforcement point (PEP) closely coupled with the
 application
- 25 creation of attribute-based policy definitions
- 26 secondary attribute requests
- 27 allowing RP access decisions on external identities without the need for pre-provisioning

28 4.2.1 Assumptions

29 The ABAC build described here incorporates the assumptions in this section.

30 4.2.1.1 Modularity

³¹ This example solution is made of many commercially available parts. You might swap one of the products ³² we used for one that is better suited for your environment. We also assume that you already have some ³³ IdAM solutions in place. The use of standard protocols such as SAML, LDAP, and WS-Federation enhances ³⁴ the modularity of the architecture to improve your identity and access/authorization functions without ³⁵ major impact to your existing infrastructure. For organizations that want to limit their ABAC deployment

^{1.}Fisher, William. *Attribute Based Access Control*, Version 2. NCCoE. April 1, 2015. https://nccoe.nist.gov/ sites/default/files/documents/NCCoE_ABAC_Building_Block_v2_final.pdf

^{2.}This project has the overarching goal of demonstrating technical implementations of standards-based ABAC functionality. In enumerating technology relevant to this effort, we worked closely with experts from the identity and access management community. During those discussions, we realized the complementary nature of identity federation when coupled with an ABAC implementation. Identity federation on its own does not constitute an ABAC solution and an ABAC solution does not rely upon identity federation. Future builds under this project name may or may not include examples of identity federation.

³⁶ to only those resources residing on Microsoft SharePoint, this solution can be implemented alongside an
 ³⁷ RBAC implementation, with the lone configuration requirement of enabling attributes inside Microsoft
 ³⁸ Active Directory or other identity stores as appropriate.

39 4.2.1.2 Business Policy Language

40 This build leverages NextLabs technology to decompose natural language business policy into attribute-41 based digital policies. We implemented example business policies that we feel demonstrate the 42 capabilities of the solution that address business needs. When implementing an ABAC solution, 43 enterprises will need to determine the set of natural language business policies that best meet their 44 access control needs and risk tolerances.

45 4.2.1.3 Attribute Semantics and Syntax

⁴⁶ An ABAC IdAM infrastructure by its intrinsic nature is dependent on a pre-defined set of attribute ⁴⁷ name:value pairs available for use within its set of rules to determine authorization privileges for users ⁴⁸ and Web service clients. The use of federation, as with this build, expands the domain of agreed-upon ⁴⁹ attributes to include trusted federation partners. Often a common attribute dictionary is in use for all ⁵⁰ parties. However, enterprises may look to a third-party service, typically called a trust broker, to facilitate ⁵¹ attribute exchange and normalization.

52 For the purposes of this build, we have chosen an example set of attribute values that we feel is 53 representative of business needs. When implementing an ABAC solution, enterprises will need to 54 determine the set of attribute syntax and semantics that best meets their unique access control needs.

55 4.2.1.4 Attribute Provenance

⁵⁶ In this build, we utilize Microsoft Active Directory, RSA Adaptive Authentication, and Microsoft SharePoint
⁵⁷ as sources for attributes. Depending on the types of policy an enterprise wishes to implement in
⁵⁸ attribute-based logic, there will be diversity in the appropriate sources of attribute information. When
⁵⁹ planning an ABAC implementation, enterprises should consider their ability to collect the attributes
⁶⁰ required for access decisions and the level of trust they have with the attribute provider and/or sources of
⁶¹ attribute information.

62 4.2.1.5 Trust Relationships for Identity Federation

⁶³ The use of identity federation requires a degree of trust between pairs of sharing partners. When
⁶⁴ establishing this trust relationship, enterprises need to agree upon the technical specification of the trust
⁶⁵ relationship as well as the types of metadata to be exchanged. Enterprises should make a decision based
⁶⁶ on their risk profile when determining the stakeholders with which they wish to establish trust
⁶⁷ relationships.

68 This build establishes a trust relationship between two theoretical organizations through the exchange of
 69 attribute and identity information between two Ping Federate instances using SAML 2.0. In order to
 70 demonstrate federation capabilities, this build assumes complete trust between exchanging parties.

71 4.2.1.6 Human Resources Database/Identity Proofing

72 This build is based on a simulated environment. Rather than re-create a human resources (HR) database 73 and the entire identity proofing process in our lab, we assume that your organization has the processes, 74 databases, and other components necessary to establish a valid identity.

75 4.2.1.7 Technical Implementation

76 The guide is written from a technical perspective. Its foremost purpose is to provide details on how to 77 install, configure, and integrate components. We assume that enterprises have the technical resources to 78 implement all or parts of the build, or have access to companies that can perform the implementation on 79 their behalf.

80 4.2.1.8 Limited Scalability Testing

⁸¹ We experienced a major constraint in terms of replicating the volume of access requests that might be
⁸² generated through an enterprise deployment with a sizable user base. We do not identify scalability
⁸³ thresholds in our builds, as those depend on the type and size of the implementation and are particular to
⁸⁴ the individual enterprise.

85 4.3 Risk Assessment

⁸⁶ According to NIST Special Publication (SP) 800-30-r1, "Risk Management Guide for Information
⁸⁷ Technology Systems", "A measure of the extent to which an entity is threatened by a potential
⁸⁸ circumstance or event, and typically a function of: (i) the adverse impacts that would arise if the
⁸⁹ circumstance or event occurs; and (ii) the likelihood of occurrence." The NCCOE recommends that any
⁹⁰ discussion of risk management, particularly at the enterprise level, begin with a comprehensive review of
⁹¹ the Risk Management Framework (RMF) material available to the public. The RMF guidance as a whole
⁹² proved invaluable in giving us a baseline to assess risks, from which we developed the project, the
⁹³ security characteristics of the build, and this guide.

⁹⁴ Using the guidance in NIST's series of SPs concerning the RMF, the NCCoE worked with IdAM SMEs to ⁹⁵ enumerate areas of access management risk facing today's enterprise. We deemed these the tactical ⁹⁶ risks:

- 97 not implementing or maintaining least privilege for all users
- 98 access rights accumulation violates the separation of duties
- 99 digital identities of external users become orphaned
- 100 authorization policies cannot account for the context of access request

¹⁰¹ In addition to tactical risk, enterprises face a series of business risks that are influenced by the acquisition, ¹⁰² deployment, and maintenance of IdAM systems. We deemed these the strategic risks:

- 103 **cost of implementation**
- ¹⁰⁴ budget expenditure as they relate to investment in security technologies
- 105 compliance with existing industry standards
- 106 risk of alternative or no action
- 107 Iack of successful precedents

108 We translated this risk information to security characteristics. We mapped these characteristics to NIST's
 109 SP 800-53 Rev.4 controls where applicable, as well as other relevant industry and mainstream security
 110 standards.

111 4.4 Security Characteristics and Controls Mapping

114

¹¹² Table 1 lists the major use case security characteristics. For each characteristic, the table provides the matching function, category, and ¹¹³ subcategory from the NIST Cybersecurity Framework (CSF)¹, as well as mappings to controls from other relevant cybersecurity standards.

NIST SP 800-ISO/IEC ISACA CSA SANS Security CSF CSF **CSF Subcategory** Characteristics Function Category 53 rev4^a 2700^b CSC^c COBIT 5^d CCMv3.0.1^e Identity and Protect PR.AC-1: Identities and AC-1,IA A.9.2.1, CSC 3-3, DSS05.04, IAM-02, Access Credentials Control credentials are managed Family A.9.2.2, CSC 12-1, DSS06.03 IAM-03, for authorized devices and A.9.2.4, CSC 12-IAM-04, A.9.3.1, 10,CSC 16-IAM-08 users A.9.4.2. 12 A.9.4.3 PR.AC-3: Remote access is AC-17, AC-19, A.6.2.2, CSC 3-3, APO13.01, **Remote Access** Protect Access IAM-07, Control managed AC-20 A.13.1.1, CSC 12-1, DSS01.04, IAM-08 CSC 12-10, A.13.2.1 DSS05.03 CSC 16-4, CSC 16-12 Access Protect Access PR.AC-4 Access AC-2, AC-3, A.6.1.2, CSC 3-3, IAM-01, Control Permissions are managed, AC-5, AC-6, A.9.1.2, CSC 12-1, IAM-02, Permissions incorporating principles of AC-16 A.9.2.3, CSC 12-10, IAM-05, least privilege and A.9.4.1, CSC 16-4, IAM-06, CSC 16-12 separation of duties A.9.4.4 IAM-09, IAM-10 Encryption and Protect Data PR.DS-1 and PR.DS-2: SC-28, SC-8 A.8.2.3, CSC 16-16, EKM-03, Digital Data-at-rest and data-in-A.13.1.1, CSC 17-7 IVS-10, DSI-Security Signature transit is protected A.13.1.2. 03 A.13.2.3, A.14.1.2. A.14.1.3

 Table 4.1
 Use Case Security Characteristics Mapped to Relevant Standards and Controls

1.NIST, "Framework for Improving Critical Infrastructure Cybersecurity, Version 1.0", February 12, 2014. http://www.nist.gov/cyberframework/upload/cybersecurity-framework-021214.pdf

19

Security Characteristics	CSF Function	CSF Category	CSF Subcategory	NIST SP 800- 53 rev4 ^a	ISO/IEC 2700 ^b	SANS CSC ^c	ISACA COBIT 5 ^d	CSA CCMv3.0.1 ^e
Provisioning	Protect	Information Protection Processes and Procedure	PR.IP-11: Cybersecurity is included in human resources practices (e.g., deprovisioning, personnel screening)	PS Family	A.7.1.1, A.7.3.1, A.8.1.4		APO07.01, APO07.02, APO07.03, APO07.04, APO07.05	IAM-02, IAM-09, IAM-11
Auditing and Logging	Protect	Protective Technology	PR.PT-1: Audit/log records are determined, documented, implemented, and reviewed in accordance with policy	AU family	A.12.4.1, A.12.4.2, A.12.4.3, A.12.4.4, A.12.7.1	CSC 4-2,CSC 12-1, CSC 12-10, CSC 14-2, CSC 14-3	APO11.04	AAC-01
Access Control	Protect	Protective Technology	PR.PT-3: Access to systems and assets is controlled, incorporating the principle of least functionality	AC-3, CM-7	A.9.1.2	CSC 3-3, CSC 12-1, CSC 12-10, CSC 16-4, CSC 16-12	DSS05.02	IAM-03, IAM-05, IAM-13

Table 4.1 Use Case Security Characteristics Mapped to Relevant Standards and Controls (Continued)

a. NIST, SP 800-53 Revision 4, "Security and Privacy Controls for Federal Information Systems and Organizations", April 2013. http://nvlpubs.nist.gov/nistpubs/Special-Publications/NIST.SP.800-53r4.pdf

b. ISI/IEC, ISO/IEC 27001, "Information Security Management". http://www.iso.org/iso/home/standards/management-standards/iso27001.htm

c. SANS Institute, "Critical Security Controls".https://www.sans.org/critical-security-controls/

d. ISACA, "COBIT 5". http://www.isaca.org/COBIT/Pages/Product-Family.aspx

e. Cloud Security Alliance (CSA), "Cloud Controls Matrix v3.0.1". https://cloudsecurityalliance.org/download/cloud-controls-matrix-v3-0-1/

115 4.5 Technologies

116 Table 4.2 provides a breakout of the contents of table 4.1 organized by the products used within this build. This breakout shows the security 117 controls coverage that each product supports.

¹¹⁸ Table 4.2 Use Case Security Characteristics Mapped to Relevant Build Products

Security Characteristics	Product(s)	CSF Subcategory	NIST SP 800-53r4	ISO/IEC 27001
Identity and Credentials	Microsoft SharePoint, Ping Federate IdP, RSA Adaptive Authentication	PR.AC-1: Identities and credentials are managed for authorized devices and users	AC-1, IA Family	A.9.2.1, A.9.2.2, A.9.2.4, A.9.3.1, A.9.4.2, A.9.4.3
Remote Access	Microsoft SharePoint, NextLabs Policy Controller and Control Center, Ping Federate RP, Ping Federate IdP	PR.AC-3: Remote access is managed	AC-17, AC-19, AC- 20	A.6.2.2, A.13.1.1, A.13.2.1
Access Permissions	Microsoft SharePoint and Active Directory, NextLabs Policy Controller and Control Center	PR.AC-4: Access Permissions are managed, incorporating principles of least privilege and separation of duties.	AC-2, AC-3, AC-5, AC-6, AC-16	A.6.1.2, A.9.1.2, A.9.2.3, A.9.4.1, A.9.4.4
Encryption and Digital Signature	Microsoft SharePoint, NextLabs Policy Controller, Ping Federate RP, Ping Federate IdP, RSA Adaptive Authentication	PR.DS-1 and PR.DS-2: Data-at-rest and data-in- transit is protected	SC-28, SC-8	A.8.2.3, A.13.1.1, A.13.1.2, A.13.2.3, A.14.1.2, A.14.1.3
Provisioning	Microsoft Active Directory	PR.IP-11: Cybersecurity is included in human resources practices (e.g., deprovisioning, personnel screening)	PS Family	A.7.1.1, A.7.3.1, A.8.1.4

Security Characteristics	Product(s)	CSF Subcategory	NIST SP 800-53r4	ISO/IEC 27001
Auditing and Logging	Microsoft SharePoint, NextLabs Policy Controller, Ping Federate RP, Ping Federate IdP, RSA Adaptive Authentication	PR.PT-1: Audit/log records are determined, documented, implemented, and reviewed in accordance with policy	AU family	A.12.4.1, A.12.4.2, A.12.4.3, A.12.4.4, A.12.7.1
Access Control	NextLabs Policy Controller and Entitlement Manager and Control Center	PR.PT-3: Access to systems and assets is controlled, incorporating the principle of least functionality	AC-3, CM-7	A.9.1.2

Table 4.2 Use Case Security Characteristics Mapped to Relevant Build Products

119 This build implements the security characteristics through available products, described below, from NCEP organizations. Section 5, Architecture, 120 provides additional insight into the way we used the products.

- 121 The build is centered on a resource server to be protected by the ABAC solution. In this case, Microsoft SharePoint was used. It is a web-based
- application within the Windows operating environment commonly, SharePoint is deployed as a document management system for intranet,
- extranet, or cloud repository purposes. SharePoint natively uses an RBAC authorization environment, but it also supports the use of attributes
- within the user transaction request, a capability Microsoft refers to as being "claims aware." SharePoint also allows for tagging data within its
- repository, which can be leveraged as object attributes.
- Another important component of the build is identity management software, in this case, Microsoft Active Directory (AD). AD is a set of
- 127 services that reside within the Windows server environment. AD functions as an identity repository based on LDAP technology, but also
- provides authentication and authorization services. AD also includes the ability to provision and de-provision user identities and the creation,
- modification, and deletion of subject attributes.
- 130 The build needed PEP functionality. It is provided by NextLabs Entitlement Management, which interfaces and integrates with products like
- 131 SharePoint and SAP to provide finer granularity of access decisions than that available using the native access control mechanisms. Entitlement
- 132 Management is closely coupled with the target application. It traps user access requests and passes access decisions to the policy decision
- 133 point (PDP).
- Policy lifecycle management and auditing/reporting are facilitated by the NextLabs Control Center, which hosts policy administration point
- (PAP) functionality, where attribute-based policies are defined and deployed. The NextLabs Policy Controller, as an element of Control Center,
- 136 hosts the PDP, which uses the policy definitions and subject, object, and environmental attributes to make an access accept-or-deny decision
- 137 that the PEP enforces. Control Center also includes dashboards, analytics, reports, and monitoring to offer insight into access patterns.

- The build includes a federation server/platform for exchanging identities and attributes. Ping 138 Identity's PingFederate serves as a federation identity system or trust broker, an identity management 139 component, and supports integrated single-sign-on (SSO) within an enterprise IdAM infrastructure. It 140 supports standards-based protocols such as SAML, OAuth, and OpenID Connect. Its trust broker 141 capabilities allow for necessary transformation and interface options between federated partners and 142 internal proprietary target resources. When used within an identity provider, it offers options for 143 integrating with authoritative attribute sources. 144 145 🔳 The build has an authentication server that supports multifactor authentication. For this build, RSA Adaptive Authentication (AA), which is an authentication and environmental analysis system, provides 146
- Adaptive Authentication (AA), which is an authentication and environmental analysis system, provides
 this functionality. Its capabilities include a variety of adaptive opportunities, such as SMS texting,
 fingerprint analysis, and knowledge-based authentication. From an environmental perspective, AA
 collects information such as patch level, operating system, and location, and generates a risk score
 associated with user authentication. A risk score threshold can then be defined, which, if exceeded,
 can force a user to step up to an additional authentication mechanism.
- A final necessary component of the build is a certificate authority. In this case Symantec's Managed
- PKI Service product is used for secure issuance of PKI-based certificates. The Symantec certificates
- enable mutual transport layer security (TLS), digital signatures, and any explicit encryption that is in
- use outside of TLS, such as for data-at-rest within an IT environment.

156

¹**5** Architecture

2 5.1	Overview	26
з 5.2	ABAC Architecture Considerations	27
4 5.3	Security Characteristics	38
5 5.4	Features and Benefits	39

75.1 Overview

8 The following sections detail the ABAC and identity federation¹ architecture that NCCoE staff members
 9 and collaborators built. The architecture description details how components from five NCEPs were
 10 integrated to achieve the following demonstrable capabilities:

115.1.1 User Authentication and the Creation of an Authentication Context

¹² Our scenario starts with an unauthenticated user attempting to access a target resource for the first time. ¹³ The user's browser is redirected to his or her home organization (the IdP) for authentication and includes, ¹⁴ as required for the target resource, additional (step-up) authentication, and gathering of environmental ¹⁵ attributes and authentication context information about the user.

¹⁶5.1.2 Federation of a User Identity and Attributes

17 This build demonstrates the federation of subject and environmental attributes between an IdP and an 18 RP. This means that, after the user is authenticated by his or her IdP, the federation protocol that initially 19 redirected the user to the IdP is now used to redirect the user back to the RP carrying the requested 20 identity and attribute information.

Fine-Grained Access Control through a PEP Closely Coupled with the Application

23 Out of the box, SharePoint access control is more oriented to role-based or group-based Discretionary
 24 Access Control (DAC). In this build, we enhance the SharePoint access control environment through the
 25 deployment of a closely integrated policy enforcement allowing for a finer degree of granularity based on
 26 subject, object, and environmental attributes.

27 5.1.4 The Creation of Attribute-Based Policy Definitions

28 This build allows for the translation of business policies into a set of attribute-based policy definitions.
29 These policy definitions establish a relationship between subject, object, and environmental attributes
30 that controls a user's ability to access the RP's resources.

31 5.1.5 Secondary Attribute Requests

³² This build provides the ability to make runtime requests for additional attributes from the IdP, should ³³ insufficient attributes be presented when making an access decision. When a user accesses a particular

^{1.} This project has the overarching goal of demonstrating technical implementations of standards-based ABAC functionality. In enumerating technology relevant to this effort, we worked closely with experts from the identity and access management community. During those discussions, we realized the complementary nature of identity federation when coupled with an ABAC implementation. Identity federation on its own does not constitute an ABAC solution and an ABAC solution does not rely upon identity federation. Future builds under this project name may or may not include examples of identity federation.

³⁴ resource, or returns to access additional resources, the access control components that we have
³⁵ associated with SharePoint might find that additional subject attributes are needed beyond those that
³⁶ were initially provided. Our build includes components able to search a local cache for the missing
³⁷ attributes and if not there, issue a new request to the IdP via a SAML attribute request/response for the
³⁸ missing user attributes.

³⁹ 5.1.6 Allow RP Access Decisions on External Identities without the Need ⁴⁰ for Pre-Provisioning

⁴¹ This build relies upon the trust relationship between the IdP and RP, which enables identity and attribute ⁴² federation. Once this trust relationship has been established between two organizations, the relying party ⁴³ is afforded the ability to make run-time access decisions on any individual presenting a credential from ⁴⁴ the IdP without the need to pre-provision that individual.

45 5.2 ABAC Architecture Considerations

⁴⁶ There are many facets to architecting an ABAC system. As noted in section 4.2.1, Assumptions, these ⁴⁷ include the development of policy, procedure, and/or functional requirements before the selection of ⁴⁸ technology components. Organizations wishing to implement an ABAC system should conduct robust ⁴⁹ requirements engineering, taking into consideration the operational needs of each system stakeholder. ⁵⁰ Standards such as ISO/IEC 15288:2015, *Systems and software engineering - System life cycle processes*¹ ⁵¹ and NIST SP 800-160, *Systems Security Engineering: An Integrated Approach to Building Trustworthy* ⁵² *Resilient Systems*² provide guidance in this endeavor.

⁵³ From a technical perspective, this section outlines a few of the options that an architect will face, and ⁵⁴ section 5.2.6, Architecture Diagram and Components, presents the actual architecture chosen for this ⁵⁵ build.

56 5.2.1 Industry Standards

⁵⁷ When selecting ABAC technologies, it is important to consider the protocols implemented by each
⁵⁸ technology and whether those protocols are defined by a standards organization. Utilizing standard
⁵⁹ protocols promotes product interoperability and modularity, and may offer standardized APIs in the event
⁶⁰ that system requirements drive the need for custom components.

⁶¹ As mentioned earlier, one of the standards for implementing ABAC is XACML. Built on top of XML, XACML ⁶² offers a core set of rule capabilities for making attribute-based policy definitions and also specific request ⁶³ and response messages for exchange between PEPs and PDPs. Specific details of the XACML 3.0 ⁶⁴ architecture can be found in the OASIS documentation.³

^{1.}http://www.iso.org/iso/home/store/catalogue_ics/catalogue_detail_ics.htm?csnumber=63711 2.NIST, SP 800-160, *Systems Security Engineering (Draft)*, May 2014. http://csrc.nist.gov/publications/ drafts/800-160/sp800_160_draft.pdf

^{3.}OASIS Standard, "eXtensible Access Control Markup Language (XACML) Version 3.0", 22 January 2013. http://docs.oasis-open.org/xacml/3.0/xacml-3.0-core-spec-os-en.html

⁶⁵ Although XACML was developed primarily to fill the need for a standard ABAC protocol, other standard
⁶⁶ protocols and architectures may be relevant to ABAC use cases. Next Generation Access Control¹,
⁶⁷ developed by the International Committee for Information Technology Standards, outlines an access
⁶⁸ control architecture that supports the use of attributes. OAuth 2.0², ratified by the Internet Engineering
⁶⁹ Task Force (IETF), serves as a rights delegation protocol that grants access to protected resources by
⁷⁰ defining the allowable user actions for those resources referred to as "scopes."

71 When system requirements include identity federation, protocols such as SAML 2.0 and OpenID Connect 72 can define the syntax and semantics for passing identity and attribute information across organization 73 bounds.

74 5.2.2 PEP Placement

75 As it is in the XACML architecture, the PEP is a very important ABAC component since it enforces the 76 actual access control decision. The location of the PEP may affect the types of access requests the ABAC 77 system is able to trap and send to the PDP for decisions. It may also contribute to how efficiently the 78 system handles large numbers of access requests. Common options for PEP placement include:

- 79 closely coupling it within a software program
- ⁸⁰ using an agent to front-end a web browser-based application
- ⁸¹ placing it at an enterprise gateway position in order to ABAC-enable a set of applications

82 The PEP may also be asked to perform additional functions that require a specific PEP placement. Under
83 the XACML standard, the PEP can be configured to handle "out-of-band" instructions known as
84 obligations (mandatory directives) and advice (optional). These instructions trigger secondary actions in
85 addition to the access decision enforcement. An example of an obligation would be where a person was
86 allowed access to a target resource, but the PEP is directed to initiate a royalty payment for its use.

87 5.2.3 PDP Distribution

88 The PDP operates a rule-based engine that is called upon to adjudicate access permissions to a selected
89 resource. Typical ABAC installations get involved in deciding whether to locate PDPs centrally where each
90 PDP supports multiple PEPs, to dedicate one PDP to each PEP, or to pursue a hybrid of the two
91 approaches. Different PDP distributions can be associated with various performance and latency
92 characteristics.

1.INCITS, INCITS 499-2013, Information Technology - Next Generation Access Control -Functional Architecture (NGAC-FA). http://webstore.ansi.org/RecordDetail.aspx?sku=INCITS+499-2013 2.IETF, Request for Comments (RFC) 6749, The OAuth 2.0 Authorization Framework, October 2012. http:// tools.ietf.org/html/rfc6749

93 5.2.4 Multi-Vendor

94 ABAC systems have traditionally been classified as proprietary or standards based. Those that are
95 standards based give the option of mixing and matching among system components rather than requiring
96 all components to come from the same vendor. A multi-vendor-implementation solution sometimes
97 needs some advance investigation to ensure that the standardized components will work together as well
98 as promised.

99 5.2.5 Caching

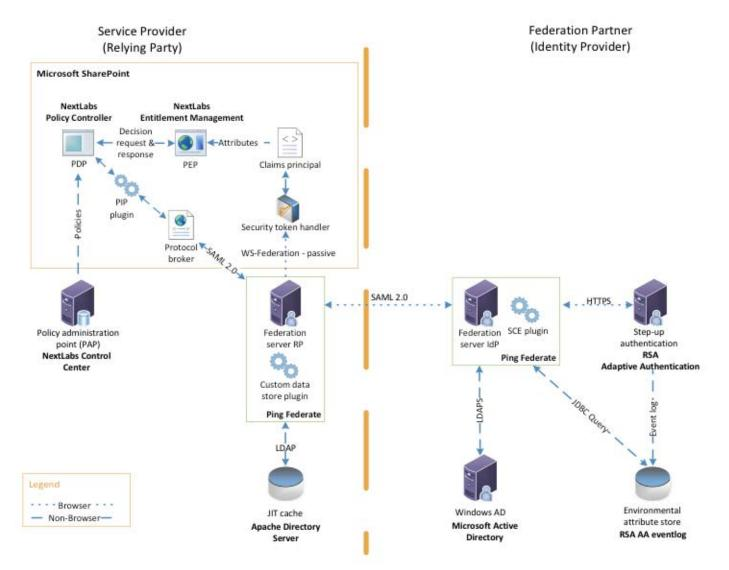
¹⁰⁰ There are several locations in an ABAC system implementation for an architect to consider the use of ¹⁰¹ memory caching to improve performance. Considerations include caching decisions at the PEP, rules at ¹⁰² the PDP, and user attributes at the RP.

¹⁰³ Section 4.5 provides an overview of the technologies used in this architecture, while Section 5.1 details ¹⁰⁴ the functionality found in this build. This section documents how each of the technologies in this build ¹⁰⁵ interoperate to achieve the build's functionality. Individuals interested in how these components were ¹⁰⁶ installed, configured, or integrated should consult Volume C How-To Guides of this publication.

107 5.2.6 Architecture Diagram and Components

¹⁰⁸ Figure 5.1 illustrates the logical interactions of the components in this build. Interactions are broken down
 ¹⁰⁹ into browser-based or non-browser-based communications. All components in this build are either
 ¹¹⁰ commercially available through the applicable vendor or can be found publicly with the release of this
 ¹¹¹ practice guide.

112 Figure 5.1 ABAC Build 1 Architecture



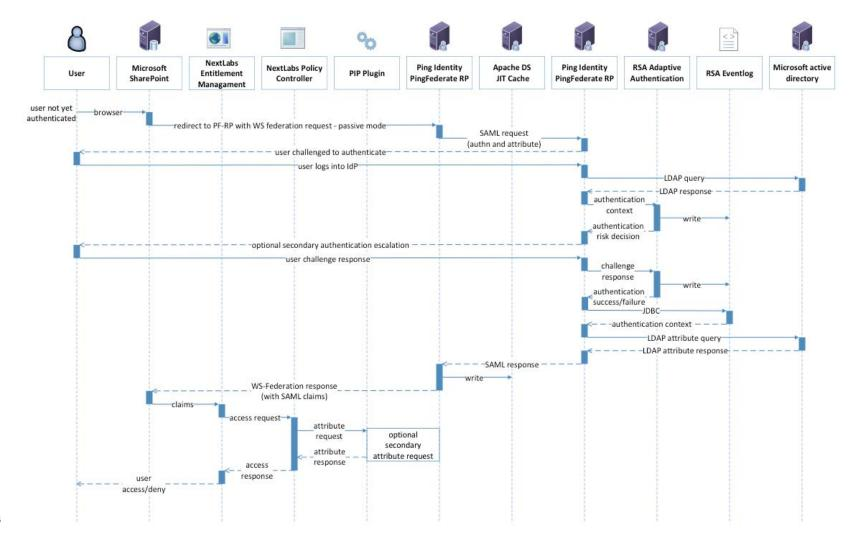
- ¹¹⁴ The components in figure 5.1, which were available products from NCEP organizations that met the ¹¹⁵ build's functional requirements, provide the following capabilities to this build:
- Microsoft AD acts as a user identity management repository for the IdP. This includes the ability to provision and de-provision user identities; the creation, modification, and deletion of subject
- attributes; and the provisioning and de-provisioning of subject attributes to specific user identities. In
 this build, AD is the only source for subject attributes.
- RSA AA gathers environmental information about the user and the user's system or agent at the time
 of authentication. AA collects information such as patch level, operating system, and location, and it
 generates a risk score associated with the user authentication. A risk score threshold can then be
 defined in AA, which, if exceeded, can force a user to step up to one of the additional authentication
 mechanisms. In this build, information collected by AA to generate a risk score is also passed through
- ¹²⁵ PingFederate-IdP to the RP side of the operation to be used as environmental attributes.
- The RSA AA event log contains the transaction ID of each user authentication and the associated environmental information collected by RSA AA at the time of authentication.
- Ping Identity PingFederate-IdP serves as a federation system or trust broker for the IdP. PingFederate-IdP provides initial user authentication and retrieval of user attributes to satisfy SAML requests from the RP. Once the user has been authenticated, PingFederate-IdP queries subject attributes from AD and environmental attributes from the RSA AA event log. PingFederate-IdP packages both subject and environmental attributes in a SAML 2.0 token to be sent to the RP.
- The SCE Plugin is an RSA component that handles communications between the PingFederate-IdP and
 the RSA AA. It is responsible for passing the RSA AA transaction ID for the user authentication that
 PingFederate-IdP uses to query the RSA AA event log.
- Ping Identity PingFederate-RP serves as the trust broker for SharePoint. When the user requires
 authentication, PingFederate-RP redirects the user to the IdP via a SAML request to get the necessary
- assertions. Once authenticated, PingFederate-RP arranges for the browser's HTTPS content to have
- the proper information in proper format for acceptance at the target resource (SharePoint).
- PingFederate-RP has the option to utilize the Apache Directory Server as a just-in-time (JIT) cache.
- 141 Secondary attribute requests can also be made by PingFederate-RP via a SAML query initiated by the
- 142 PIP Plugin and the Protocol Broker.
- Microsoft SharePoint serves as a typical enterprise repository and in this build, it stores the target resources that users wish to access. SharePoint natively uses an RBAC authorization environment, but
- it also supports the use of attributes, a capability Microsoft refers to as "claims aware." SharePoint
- accepts assertions from PingFederate-RP and stores asserted attributes as claims. SharePoint also
- allows for the tagging of data within its repository, which can then be leveraged as object attributes.
- Microsoft SharePoint Security Token Handler resides inside of SharePoint, validating the token sent by
 PingFederate-RP.
- Microsoft SharePoint Claims Principal is the object inside of SharePoint where attribute assertions are stored as claims.
- 152 NextLabs Entitlement Management is closely coupled with SharePoint. It performs the PEP
- ¹⁵³ functionality, trapping user access requests. As the PEP, Entitlement Management is responsible for
- 154 gathering object attributes from SharePoint and subject and environmental attributes from the claims
- principal at the time of the access request. Entitlement management then passes this information in
- the form of an access decision request to the NextLabs Policy Controller.

- 157 NextLabs Policy Controller is a component of the NextLabs Control Center that is closely coupled with
- the SharePoint instance. The Policy Controller is responsible for providing PDP capabilities. The Policy
- ¹⁵⁹ Controller receives attribute-based policies from the Control Center and uses these policies to
- respond to access requests from Entitlement Management.
- NextLabs Control Center serves as the PAP, where attribute-based policies are created, updated, and
 deployed using a built-in graphical user interface (GUI). The Control Center also provides auditing,
 logging, and reporting functions for the SharePoint access requests and decisions.
- PIP Plugin is a software extension of NextLabs Policy Controller that enables it to acquire unavailable
 attributes required for policy evaluation at run time from RP or IdP by communicating with Protocol
 Broker on an HTTPS channel protected by mutual TLS.
- Protocol Broker is a Web application that retrieves attribute values by accepting attributes to be
 queried from the NextLabs Plugin and querying the PingFederate-RP by issuing a SAML 2.0 Assertion
 Query/Request.
- The Custom Data Store is a plugin built using PING SDK that enables the RP to query the IdP and provides the resulting attribute value back to the Ping Federate RP.
- 172 The Apache Directory Server is an LDAP version 3-compliant directory server developed by the
- Apache Software Foundation that works as a JIT cache for PingFederate-RP. It stores subject attributes
- and other relevant information from the SAML 2.0 response that an RP receives from an IdP.
- 175 Symantec Trust Center Account for Enterprise is used for secure issuance of PKI-based certificates
- throughout this build. The Symantec certificates enable mutual TLS, digital signatures, and any explicit
- encryption that is in use outside of TLS, such as for data-at-rest in the RP's JIT cache.

178 5.2.7 UML Diagram

179 The architecture shown in figure 5.1 can, in practice, support different types of sequential operations. We 180 have chosen to initially implement, demonstrate, and document two generic types of sequential ABAC 181 operations as being representative of the core operations of the architecture. Figure 5.2 contains a ladder 182 diagram that represents the initial flow of the ABAC architecture, where an unauthenticated user tries to 183 access a resource on SharePoint.

184 Figure 5.2 UML Sequence Diagram

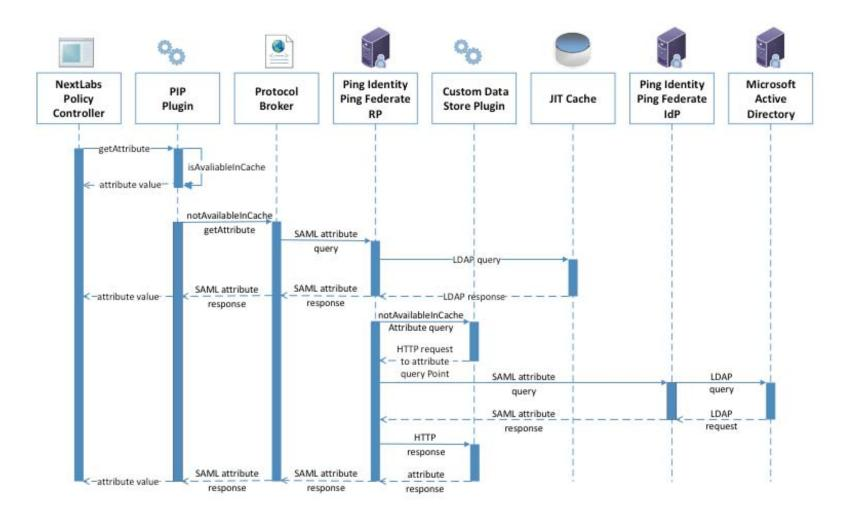


¹⁸⁷ The sequence starts in the top of figure 5.2 when a user browses to, and attempts to access, a protected ¹⁸⁸ resource in SharePoint.

- 189 1. SharePoint inspects the user's HTTP content and finds that the user has not been previously logged in
- (i.e., not authenticated), and therefore re-directs the browser to PingFederate-RP via use of the WS Federation protocol.
- 192 2. The WS-Federation request is interpreted by PingFederate-RP as a request for authentication and for 193 attributes, and the user is redirected to PingFederate-IdP carrying a SAML authentication request and 194 SAML attribute request.
- PingFederate-IdP does an initial (single factor) authentication of the user, and, if successful, receives
 the requested subject attributes.
- 197 4. PingFederate-IdP then redirects the user's browser to RSA AA to enhance the initial authentication.
- Note: In practice this secondary authentication can be conditionally done based upon the type of protected resource for which access is requested or upon other conditions such as environment. The current installation always calls for the second level of authentication to demonstrate what is known as multi-factor authentication (MFA), and for this build achieves it via sending an SMS text message and expecting a particular response. The RSA AA product has additional options that are not being demonstrated at this time.
- ²⁰⁴ 5. Upon successful completion of the MFA operation, the user is redirected back to PingFederate-IdP. At
 this time, PingFederate-IdP can query the RSA AA event log for environmental attributes that add
 context to the authentication.
- PingFederate-IdP issues a SAML 2.0 token containing the user's identity and attribute information,
 and redirects the user's browser to PingFederate-RP.
- PingFederate-RP accepts the SAML 2.0 response and issues a WS-Federation response back to
 SharePoint with the HTTP carrying the authentication and attribute information.
- At this point the user's browser is issued a "FedAuth" cookie, establishing a session with SharePoint,
- and resides there until the session is terminated. The rest of this flow occurs as communications
- internal to the RP or as web service calls back to the IdP, unbeknownst to the user. Once this session is
- established, the system is configured to allow the NextLabs components to handle access requests to
- 215 SharePoint. After the WS-Federation response, the subject and environmental attributes from the IdP
- are stored in the SharePoint Claims Principal.
- 217 8. Access requests by the authenticated user are now trapped by the NextLabs Entitlement
- ²¹⁸ Management PEP, which gathers the subject and environmental attributes stored in the Claims
- Principal and the object attributes stored in SharePoint, and submits the access request to the Policy
- 220 Controller PDP for adjudication.
- 221 9. The Policy Controller uses the attributes provided by the PEP and the policy established by the Control
- 222 Center to determine an access allow or deny. If the PDP is not presented with enough attributes to
- make an access decision, it has the option of initiating a secondary attribute query, which is detailed in Figure 3 and discussed later.
- 10. Once an access decision has been made, the Policy Controller responds back to the EntitlementManagement PEP, which enforces the decision.

227 Figure 5.3 contains a ladder diagram that represents a flow of this ABAC architecture where an
 228 authenticated user tries to access a resource on SharePoint but there is a need to initiate a secondary
 229 attribute request. If needed, this flow is initiated by the NextLabs Policy Controller in Step 9.

230 Figure 5.3 Secondary Attribute Request Flow



232 The basic steps of the figure 5.3 flow:

- When the policy controller does not receive the attributes required to make a decision, a secondary
 attribute request will be initiated by calling the PIP Plugin.
- PIP Plugin is a registered plugin with the NextLabs Policy Controller. It implements the interface
 dictated by the NextLabs software. By virtue of this implementation it receives the subject and name
 of the attribute that is required for the policy decision.
- When the subject and attribute name are received, the PIP Plugin checks its local short-term cache (in
 this build, configured to hold values for two seconds) to see if the needed attribute for the subject
 was recently requested.
- If the attribute is still in cache, the value is returned to the Policy Controller. If the value is not in
 cache, the PIP Plugin initiates an HTTPS request to the Protocol Broker.
- The Protocol Broker receives the attribute name and subject from the HTTPS request and forwards
 them as a signed SAML 2.0 Attribute Query to PingFederate-RP on a channel protected by mutual TLS.
- Once PingFederate-RP receives the SAML 2.0 attribute query, it sends an LDAP request to the JIT
 cache to see if the attribute was previously queried in a secondary request.
- If the subject does not have the attribute value assigned in the JIT cache, PingFederate-RP will forward
 the subject and attribute name to the Custom Data Store plugin. The Custom Data Store plugin acts as
 a pointer back to the PingFederate-IdP. To do this, the Custom Data Store dispatches an HTTPS request
- to the PingFederate-RP with the PingFederate-IdP as the attribute query point.
- Ping Federate uses an HTTPS query to form a SAML 2.0 attribute query and dispatch it to the Ping
 Federate at the IdP.
- 253 9. The Ping Federate at the IdP accepts the SAML 2.0 request, verifies if the user has the attribute of 254 need, and replies back to the PingFederate-RP with a SAML 2.0 response.
- PingFederate-RP validates the SAML 2.0 response, retrieves attribute values, and responds to the
 original Custom Data Store HTTP request with the attribute values.
- 11. The Custom Data Store then responds to the PingFederate-RP attribute request with an attribute
 response.
- 259 12. The PingFederate-RP constructs a SAML 2.0 response and sends it to the Protocol Broker.
- 13. The Protocol Broker retrieves the attribute or exception from the SAML 2.0 response and forwards it
 to the NextLabs plugin, which in turn passes the attribute or exception back to the Policy Controller.

262 5.2.8 NCCoE Design Considerations

263 Section 5.2, ABAC Architecture Considerations, outlined the architectural topics and options that entered
 264 into our decision making for this first ABAC build and demonstration. Now that the chosen ABAC
 265 functionality has been described and the flow and sequencing explained, in this sub-section we
 266 summarize the architectural directions that were chosen for this particular build, and why.

267 5.2.8.1 Industry Standards

²⁶⁸ The use of XACML and its importance to ABAC functionality was introduced in section 5.2.6. Its core parts ²⁶⁹ are the request/response protocol between PEP and PDP, the rule language, and the use of obligation and ²⁷⁰ advice that the PDP can forward to the PEP. Use of a standard like XACML gives an IdAM infrastructure ²⁷¹ implementation potential cost saving as heterogeneous interchangeability of operational components ²⁷² can be more easily implemented.

²⁷³ The use of SAML 2.0 provided advantages from several perspectives. From its documented set of ²⁷⁴ approved federation profiles, the Web Browser SSO Profile (referred to here as "Web SSO") has a large ²⁷⁵ following in the industry and was chosen for the browser interface because its authentication sequencing ²⁷⁶ stepped between PingFederate-RP, PingFederate-IdP, and the RSA AA system.

277 SAML 2.0 core was used within the SAML Web SSO exchange, but was also used as a standalone for its 278 request/response protocol for backend attribute exchanges of NextLabs' PIP Plugin to and from 279 PingFederate-RP (via the Protocol Broker), and for back-end attribute exchanges from PingFederate-IdP to 280 PingFederate-RP.

281 WS-Federation is a federation protocol that spans important federation functionality, ranging from 282 authentication to metadata, support for pseudonyms, and more. Our use is limited but still key: to carry 283 an authentication request from SharePoint to PingFederate-RP, and then to handle the return response 284 with its identity and user attribute information.

285 LDAPS, the TLS version of the LDAP standard for interfacing to directory stores, is used in two places in this 286 build. One is PingFederate-RP to its JIT cache based on Apache Directory Server, and the other is 287 PingFederate-IdP to the Microsoft AD LDAP store. Other standards in use include PKI for the structure of 288 the server certificates that are in use, and within TLS operational algorithms. TLS itself is an important 289 standard for promoting communications confidentiality and integrity.

290 5.2.8.2 PEP Placement

²⁹¹ There is a single PEP in this ABAC build with the purpose of controlling the operations of the SharePoint ²⁹² authorization functionality at a finer level of granularity than is available with the RBAC-oriented access ²⁹³ control that comes with SharePoint out of the box. The NextLabs Entitlement Management PEP product ²⁹⁴ was chosen due to meeting our requirements, and by its nature it is integrated with and closely coupled ²⁹⁵ with SharePoint. The NextLabs PEP can be considered to be co-located with the SharePoint protected ²⁹⁶ resource.

297 5.2.8.3 PDP Distribution

²⁹⁸ With only one PEP in this build, the decisions on PDP quantity and location(s) for placement were simpler ²⁹⁹ than one would find in a typical enterprise installation. The NextLabs Policy Controller PDP is co-located ³⁰⁰ with SharePoint and the PEP.

301 5.2.8.4 Multi-Vendor

³⁰² The ABAC implementation represented in this build is a heterogeneous set of IdAM components that ³⁰³ have been successfully integrated to achieve the system objectives. To accomplish this we worked closely ³⁰⁴ with our NCEP collaborator in order to design an interoperable architecture. Each component performed ³⁰⁵ its functions as required, and Volume C of this guide describes the set of NCCoE experiences and ³⁰⁶ supplemental functionality that was incorporated to achieve the functional objectives.

307 5.2.8.5 Caching

³⁰⁸ Caching is a common topic in system integration work as architects work to achieve efficiencies required ³⁰⁹ for their particular functionality. In the current build, two caches have been explicitly implemented by the ³¹⁰ NCCoE development team:

- NextLabs PIP Plugin contains a local cache, developed using the EhCache library. This cache stores
- attributes for 2 seconds and adds efficiency to the system should multiple requests for the same
- subject and attribute value pairing occur in quick succession (with 2 seconds).
- A JIT cache was developed for PingFederate-RP, using Apache Directory Server. It is used to cache user
- attributes that are retrieved by PingFederate-RP for a finite time (such as up to 24 hours) to avoid
- ³¹⁶ future repeated secondary attribute calls to the IdP.

317 5.3 Security Characteristics

³¹⁸ In this section we re-introduce the security characteristics and security controls that were first introduced ³¹⁹ in Sections 4.4 and 4.5, and relate each here to the NCEP partner products that are being used in this ³²⁰ ABAC build.

- Identity and Credentials and Their Use for Authorized Devices. In NIST SP 800-53 this is tied to AC-1,
- and in the NIST Cybersecurity Framework to PR.AC-1: "Identities and credentials are managed for
- authorized devices and users." In this build, both user and system identities are managed to ensure
- linkage with these security controls. Where applicable systems are given PKI-based credentials for use
- with TLS via the Symantec Managed PKI Service. User authentication in this first build is MFA with one
- factor being name and password via PingFederate-IdP and AD, while the second is an SMS text
- message sent to a cellular device conducted by the RSA AA. The RSA AA system offers other options
- for use as the second factor of authentication through its multi-credential framework.
- Remote Access Being Managed. Several of the NCEP products are involved in ensuring efficient and
- secure remote access. The two Ping Identity PingFederate installations have federation and
- authentication features that allow the RP to accept external identities for remote access. SharePoint
- via WS-Federation trusts external identities sent from PingFederate. NextLabs products enable ABAC
- ³³³ functionality for SharePoint access decisions and allow for the auditing and logging of access requests.
- Access Permissions. ABAC systems manage access permissions by defining attribute-based rules that specify what subject attributes are needed to access resources with a given set of object attributes, under a set of environmental conditions. In this build, this functionality is handled by NextLabs products. A NextLabs Control Center allows for creation of attribute-based policies and makes access decisions based on those policies via its Policy Controller.
- Encryption and Digital Signature. Browser-based communications with SharePoint are HTTPS-based,
 and LDAP is used for all interfacing with AD. All system endpoints are equipped with PKI certificates
 issued by the Symantec Managed PKI Service, and TLS is in use for system-level point-to-point
 transactions. Examples include full encryption of SAML request/response transactions such as
 between PingFederate-RP and PingFederate-IdP.
- Provisioning. Identities are provisioned, stored, and de-provisioned inside of AD. This process occurs
 manually through the native Microsoft Windows Server GUI. AD also handles the assigning of subject
 attributes to specific user identities.
- Object attributes are provisioned via SharePoint. SharePoint sites or individual files can be "tagged" with object attributes by adding columns to the SharePoint site table or document library. The titles of these columns serve as attribute names and the content of the columns serves as the values of attributes for the specific object.
- Auditing and Logging. Each product in this build supports a logging mechanism detailing activities occurring within that component. Access requests can be audited using the NextLabs Reporter, where the user, access decision, and policy enforced can be viewed for each access request.

Access Control. Fundamentally, this build enhances the native RBAC capabilities of SharePoint by adding ABAC functionality. This is achieved through the NextLabs Entitlement Management PEP, which traps access requests, and the Policy Controller PDP, which makes access decisions using attribute-based policies. Organizations implement the concept of least privilege by defining attributebased policies in the NextLabs Control Center and assigning applicable attributes to subjects and objects using AD and SharePoint. A wider range of access control decisions is enabled through the use of environmental attributes, which can be obtained from RSA AA in this build.

361 5.4 Features and Benefits

³⁶² This section details some of an ABAC system's potential benefits through risk reductions, cost savings, or ³⁶³ access management efficiencies. As with any reference architecture, the exact benefits derived will be ³⁶⁴ dependent on the organization's individual implementation requirements and the scenarios to which an ³⁶⁵ organization wishes to apply an ABAC model.

³⁶⁶ 5.4.1 Support Organizations with a Diverse Set of Users and Access ³⁶⁷ Needs

368 RBAC meets practical limits as roles and their associated access requirements grow in diversity and
369 complexity. This often leads to the overloading of access privileges under a single role, the assignment of
370 multiple roles to a single user, or the escalation of the number of roles the enterprise needs to manage.
371 Moving to an ABAC model allows organizations to specify policy based on a single attribute or a
372 combination of attributes that represents the specific access needed by an individual. This helps eliminate
373 the potential for privilege creep.

374 5.4.2 Reduce the Number of Identities Managed by the Enterprise

When organizations wish to provide access to users from external security domains, they have the option of to provision local identities for these external users. These identities must then be managed by the enterprise. This scenario incurs the costs associated with these management efforts and also presents risk to the enterprise because these accounts could be orphaned as the users' access privilege requirements change at their home organization. Identity federation can address these issues by allowing organizations to accept digital identities from external security domains, but leave the management of these identities to the users' home organization.

382 5.4.3 Enable a Wider Range of Risk Decisions

³⁸³ The ability to define attribute-based policies affords organizations the extensibility to implement a wider ³⁸⁴ range of risk decisions in access control policy than otherwise would be available under an RBAC system. ³⁸⁵ Specifically, the ability to leverage environmental attributes allows for the inclusion of relevant context ³⁸⁶ such as location of access, time of day, threat level, and client patch level into automated decision logic.

387 5.4.4 Support Business Collaboration

ABAC combined with identity federation helps reduce barriers to sharing resources and services withpartner organizations. Under the ABAC model, a partner's user identities and appropriate access policies

³⁹⁰ for those identities do not need to be pre-provisioned by the RP. Instead, access decisions can be made on ³⁹¹ partner identities using attributes provided by the partner.

392 5.4.5 Centralize Auditing and Access Policy Management

393 ABAC can improve the efficiency of access management by eliminating the need for multiple,
394 independent, system-specific access management processes, replacing them with a centralized PDP and
395 PAP. In this way access decisions across multiple applications could be audited centrally at the PDP, while
396 policies could be created and deployed centrally at the PAP, but enforced locally via an application-specific
397 PEP. The ability to externalize and centrally manage access policies may also simplify compliance
398 processes by reducing the number of places that need to be audited.

6 Future Build Considerations

2 6.1	Potential Additions to This Build	42
3 6.2	Future Builds	42

56.1 Potential Additions to This Build

⁶ To help us expand this work in future builds, we need feedback from the user community to prioritize ⁷ additional capabilities and learn from the identity and access management vendor community which ⁸ commercial products provide those capabilities.

9 Here are some of the potential technical capabilities that may be added to this build:

- Demonstration of a wider array of authentication methods including but not limited to smart card,
 biometric and OTP tokens.
- 12 The ability to support RP-initiated step up authentication. After the user has already authenticated,
- allow the RP to force the user to undergo advanced authentication based on the object they are
 accessing
- 15 More robust logic relative to the current WS-Federate flow. Potential replacement of or supplement
- to the existing use of a WS-Federation request to limit the need to have a canned set of attributes
- with the initial user authentication, and to allow for attributes to be acquired on demand in any
 subsequent browser-based gueries.
- Additional environmental attributes. Any potentially interesting sources for environmental attributes that may be useful for decisions based on risk.
- 21 Implementation of SCIM 2.0 for cross-domain identity and attribute management
- Expand the implementation to include multiple IdP sources. As part of this implementation, at least
 one home administrative realm discovery approach based on available standards-based methods.
- Pursue an alternate federation approach such as OpenID Connect, an alternative to SAML-based
 federation that supports the types of browser-based queries in our scenario.
- ²⁶ Expand the set of protected resources beyond the single-product instance of SharePoint.

276.2 Future Builds

²⁸ In additional to potential updates and add-ons to this first build, there is potential for the development ²⁹ and implementation of new ABAC architectures under this build. To explore these various architectures, ³⁰ the NCCoE would like to engage with any individual or company with commercially or publicly available ³¹ technology relevant to the ABAC model. The NCCoE recently published a Federal Register notice (https:// ³² federalregister.gov/a/2015-20041) inviting parties to submit a letter of interest to express their desire and ³³ ability to contribute to this effort. Interested parties will enter into a consortium Cooperative Research ³⁴ and Development Agreement with NISTanticipates publishing federal register notice.

35 Some topics of interest for future builds include:

- use of other protocols that may be relevant to the ABAC model such as OAuth, OpenID Connect, and
 User Managed Access
- demonstration additional options for PDP and PEP placement, such as a loose coupling with the
 application
- 40 potential architectures that use the ABAC model to protect cloud applications to include software as a
 41 service (SaaS) applications
- 42 integration of the ABAC model with physical access control systems
- 43 Integration of the ABAC model with legacy technology where PEP integration is not feasible

⁴⁴ All interested parties are encouraged to engage the NCCoE with additional ideas and system requirements ⁴⁵ by reaching out to abac-nccoe@nist.gov.

Appendix A Acronyms

2 🗛	Adaptive Authentication
3 ABAC	Attribute Based Access Control
4 AC	Access Control
5 AD	Microsoft Active Directory
6 CSA	Cloud Security Alliance
7 CSF	Cybersecurity Framework
8 DAC	Discretionary Access Control
9 HTTP	Hypertext Transfer Protocol
10 HTTPS	HTTP Secure
11 IdAM	Identity and Access Management
12 IdP	Identity Provider
13 IETF	Internet Engineering Task Force
14 IPsec	Internet Protocol Security
15 ISACA	Information Systems Audit and Control Association
16 ISO/IEC 17	International Organization for Standardiza-tion/International Electrotechnical Commission
18 JIT	just-in-time
19 LDAP	Lightweight Directory Access Protocol
20 MFA	Multi-Factor Authentication
21 NCCoE	National Cybersecurity Center of Excellence
22 NCEP	National Cybersecurity Excellence Partner
23 NGAC	Next Generation Access Control
24 NIST	National Institute of Standards and Technology
25 OAuth	Open Standard for Authorization
26 OIDC	OpenID Connect Core
27 PAP	Policy Administration Point
28 PDP	Policy Decision Point
29 PEP	Policy Enforcement Point
30 PKI	Public Key Infrastructure
31 RBAC	Role Based Access Control
32 RP	
52 1	Relying Party

34 SAML	Security Assertion Markup Language
35 SAP	Special Access Program
36 SCI	Sensitive Compartmented Information
37 SMS	Short Message Service
38 SP	Special Publication
39 SP	Service Provider
40 SSO	Single Sign-On
41 TLS	Transport Layer Security
42 URL	Uniform Resource Locator
43 WS-Federation	Web Services Federation Language
44 XACML	eXtensible Access Control Markup Language
45 XML	Extensible Markup Language